Technical sheet:

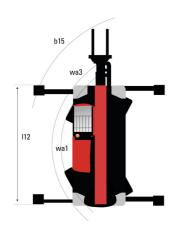
MRT-X 2150 PRIVILEGE PLUS

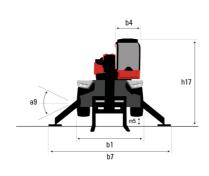


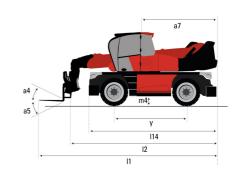


	MRT-X 2150 PRIVILEGE PLUS Created on April 26, 2024 at 1:21:12 AM UT
Capacities	Metric Imperial
Max. capacity	4999 kg 11021 lb
Max. lifting height	20.90 m 68 ft 7 in
Max. outreach	17.90 m 58 ft 9 in
Weight and dimensions	77750 III
Overall length (with forks)	8.07 m 26 ft 6 in
Length to face of forks 12	6.87 m 22 ft 6 in
Overall width b1	2.49 m 8 ft 2 in
Overall height h1	
Overall cab width b4	0.99 m 3 ft 3 in
Outer frame turning radius Wa	
Ground clearance m4	0.35 m 1 ft 2 in
Wheelbase y	3.05 m 10 ft
	12 ° 12 °
	12 105° 105°
Till-down angle a5	
Turret rotation	
Overall weight	17930 kg 39529 lb
Forks length / width / section I / e	s 1200 mm x 150 mm x 50 mm 47 in x 6 in x 2 in
Wheels	
Standard tires	445/65 R22,5 445/65 R22,5
Drive wheels (front / rear)	2/2
Stabilisers	
Stabs Type	Telescopic Duplex Telescopic Duplex
Controls with stabs	Stabs Commands Individual or Simultaneous Stabs Commands Individual or Simultaneous
Engine	
Engine brand	Mercedes Mercedes
Engine norm	Stage IIIA Stage IIIA
Engine model	OM904LA.E3A/2 OM904LA.E3A/2
I.C. Engine power rating / Power / Engine rotation	150 Hp / 110 kW @ 1600 rpm 150 Hp / 110 kW @ 1600 rpm
Max. torque / Engine rotation (min)	580 Nm @ 1200 rpm 428 ft/lbs @ 1200 rpm
Number of cylinders - Capacity of cylinders	4 - 4250 cm ³ 4 - 259 in ³
Injection	engine Injection direct engine Injection direct
Engine cooling system	Water Water
Electric circuit	
Number of batteries / Battery voltage	2 x 12 V 2 x 12 V
12V Battery capacity	120 Ah 120 Ah
Transmission	
Transmission type	Hydrostatic Hydrostatic
Number of gears (forward / reverse)	2/2
Max. travel speed	40 km/h 25 mph
Drawbar pull	8700 daN 8700 daN
Parking brake	Automatic Negative Hand-brake Automatic Negative Hand-brake
Service brake	Hydraulic Hydraulic Hydraulic
Hydraulics	Trigitation Trigitation
Hydraulic pump type	Gear pump Gear pump
Hydraulic flow	115 I/min 30 US gpm
Hydraulic flow Hydraulic Pressure	270 bar 3916 PSI
	2/0 uai 3710 F31
Tank capacities	141
Engine oil	14 I 4 US gal
Hydraulic oil	225 I 59 US gal
Fuel tank	305 I 81 US gal
Noise and vibration	70.70 ID
Noise at driving position (LpA)	79.70 dB 79.70 dB
Noise to environment (LwA)	108 dB 108 dB
Vibration to whole hand/arm	< 2.50 m/s ² < 2.50 m/s ²
Miscellaneous	
Steering wheels (front / rear)	2/2
Controls	2 Joysticks 2 Joysticks
Safety cab homologation	ROPS - FOPS level 2 cab ROPS - FOPS level 2 cab
Attachment recognition system (E-Reco)	Standard Standard

MRT-X 2150 Privilege Plus - Dimensional drawing







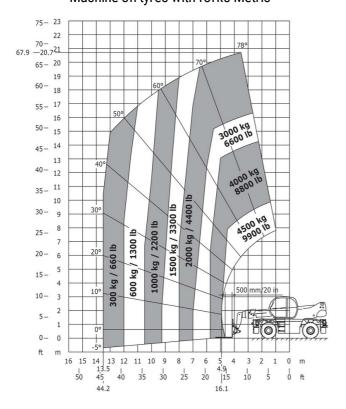
Other data	
Length of frame	
Wheelbase	
Ground clearance	
Counterweight offset (turret at 90°)	
Tilt-up angle	
Tilt-down angle	
Overall length at stabilisers	
Outer frame turning radius	
Outer turning radius (with forks)	
Overall width with stabilisers extended	
Overall height	
Frame leveling corrector	
Ground clearance under front tires on stabilizers	

	Metric
l14	5.35 m
у	3.05 m
m4	0.35 m
a7	2.68 m
a4	12 °
a5	105 °
l12	5.19 m
Va3	5.23 m
b15	6.55 m
b7	5.55 m
h17	3.05 m
a9	+/- 8 °
m5	0.23 m

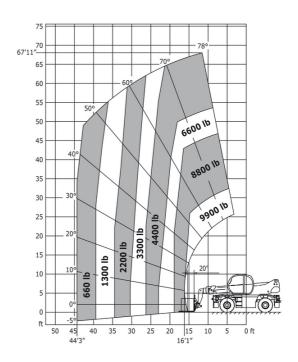
17 ft 7 in
10 ft
1 ft 2 in
8 ft 10 in
12 °
105 °
17 ft
17 ft 2 in
21 ft 6 in
18 ft 3 in
10 ft
+/- 8 °
9 in

MRT-X 2150 Privilege Plus - Load chart

Machine on tyres with forks Metric

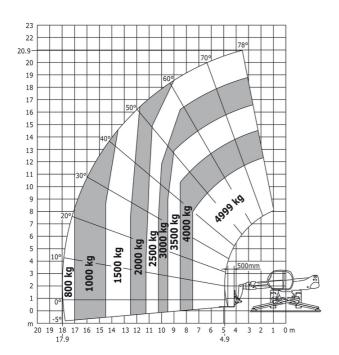


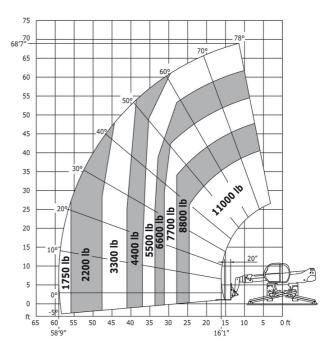
Machine on tyres with forks Imperial



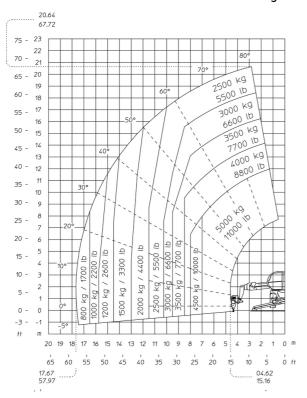
Machine on lowered stabilisers with forks Metric

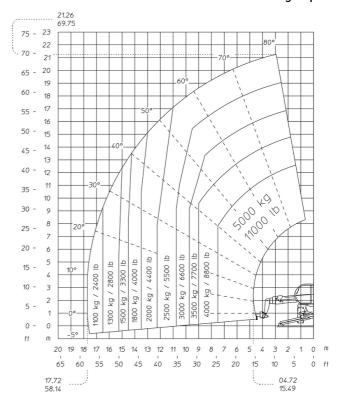
Machine on lowered stabilisers with forks Imperial





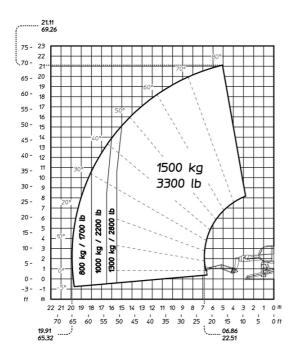
Machine on lowered stabilisers with winch 5000 kg Metric Machine on lowered stabilisers with winch 5000 kg Imperial

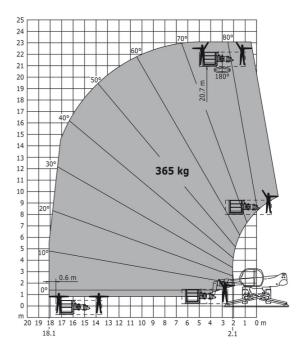




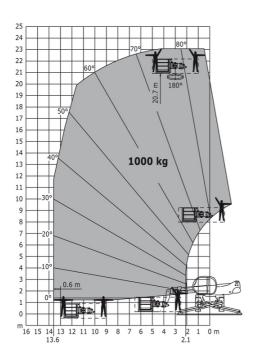
Machine on lowered stabilisers with 1500 kg jib Metric

Machine on lowered stabilisers with 365 kg platform Metric

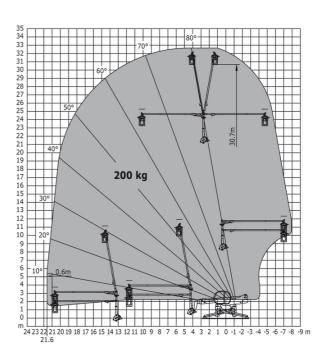




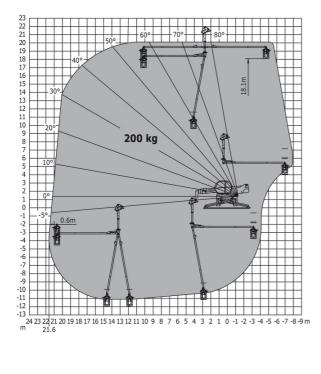
Machine on lowered stabilisers with 1000 kg platform Metric



Machine on lowered stabilisers with 3D positive Metric



Machine on lowered stabilisers with 3D negative Metric







Head Office

B.P. 249 - 430 rue de l'Aubinière 44150 Ancenis Cedex - France Tel: +33 (0)2 40 09 10 11 - Fax: +33 (0)2 40 09 10 97 www.manitou.com



This publication provides a description of the configuration versions and options for Manitou products, which may differ for equipment. The equipment presented in this brochure may be part of a series, as an option, or it may not be available, depending on the versions. Manitou reserves the right, at any time and without notice, to amend the specifications described and represented. The specifications provided do not bind the manufacturer. For more details, please contact your Manitou agent. This is not a contractually binding document. The presentation of the products is not contractually binding. List of specifications non-exhaustive. The logos as well as the visual identity of the company are owned by Manitou and cannot be used without authorisation. All rights reserved. The photos and diagrams contained in this brochure are only provided for consultation and information purposes.

MANITOU BF SA - Limited company with board of directors - Share capital: 39,668,399 euros - 857 802 508 RCS Nantes