Technical sheet:

170 AETJ-L



		170 AETJ-L Created on July 3, 2025 at 8:06 PM UTC		
Capacities		Metric	Imperial	
Working height	h21	16.90 m	55 ft 5 in	
Platform height	h7	14.90 m	48 ft 11 in	
Maximum outreach		9.43 m	30 ft 11 in	
Overhang		7 m	23 ft	
Pendular arm rotation (top / bottom)		+65 ° / -65 °	+65 ° / -65 °	
Platform capacity	Q	200 kg	441 lb	
Turret rotation		355 °	355 °	
Platform rotation (right / left)		66 ° / 59 °	66 ° / 59 °	
Number of people (indoor / outdoor)		2/2	2/2	
Weight and dimensions				
Platform weight*		6950 kg	15322 lb	
Platform dimensions (length x width)	lp / ep	1.20 m x 0.92 m	3 ft 11 in x 3 ft	
Floor height (access)	h20	0.40 m	1 ft 4 in	
Overall length	l1	6.84 m	22 ft 5 in	
Overall width	b1	1.75 m	5 ft 9 in	
Overall height	h17	1.97 m	6 ft 6 in	
Overall length (stowed)	19	5.12 m	16 ft 10 in	
Overall height (stowed)	h18 ***	2.04 m	6 ft 8 in	
Jib length	l13	1.26 m	4 ft 2 in	
Counterweight offset (turret at 90°)	a7	0.08 m	3 in	
Counterweight Oversize / Reach		0.08 m	3 in	
External turning radius	Wa3	4.30 m	14 ft 1 in	
Ground clearance at centre of wheelbase	m2	0.14 m	6 in	
Wheelbase	y	2 m	6 ft 7 in	
Performances	, in the second second			
Drive speed - stowed		5 km/h	3 mph	
Drive speed - raised		0.60 km/h	0.37 mph	
Gradeability		22 %	22 %	
Permissible leveling		3 °	3 °	
Wheels				
Tires type		Solid non-marking tires	Solid non-marking tires	
Standard tires		24 x 7.5 in / 600 x 190 mm	24 x 7.5 in / 600 x 190 mm	
Drive wheels (front / rear)		0 / 2	0 / 2	
Steering wheels (front / rear)		2/0	2 / 0	
Braking wheels (front / rear)		0 / 2	0 / 2	
Engine/Battery				
Electric engine power rating		2 x 4.50 kW	2 x 4.50 kW	
Lift motor power		3.70 kW	3.70 kW	
Battery voltage		48 V	48 V	
Battery nominal voltage / capacity		48 V / 240 Ah	48 V / 240 Ah	
Battery energy		11 kW/h	11 kW/h	
On-board charger (V / A)		48 V / 30 A	48 V / 30 A	
Miscellaneous				
Number of cycles with STD Battery (HIRD)		46	46	
Ground Pressure		16.60 dan/cm2	241 PSI	
Hydraulic Pressure		210 bar	3046 PSI	
Hydraulic tank capacity		15	4 US gal	
Vibration on hands/arms		< 0.66 m/s ²	< 0.66 m/s²	
Standards compliance		2.23,0	2.00 1.170	
This machine is in compliance with:		European directives: 2006/42/EC- Machinery (revised EN280:2013) - 2004/108/EC (EMC) - 2006/95/EC (Low voltage)	European directives: 2006/42/EC- Machinery (revised EN280:2013) - 2004/108/EC (EMC) - 2006/95/EC (Low voltage)	

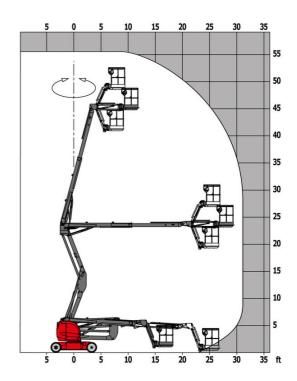
^{*}Varies according to options and standards of the country to which the machine is delivered

170 AETJ-L - Load chart

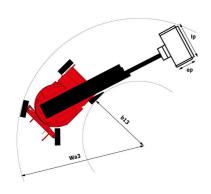
Load Chart metric

3 2 1 0 1 2 3 4 5 6 7 8 9 10 m 17 16 15 11 10 9 8 7 6 5 4 3 2 1

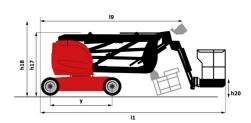
Load Chart imperial



170 AETJ-L - Dimensional drawing







Equipment

230V Predisposition Audible alarm and illuminated indicator lamp (leveling, overload, lowering) Battery charge indicator lamp CAN bus technology Emergency stop button in platform and on frame Horn in the platform Hour meter Integrated diagnostic assistance Manual emergency lowering Multi-voltage integrated charger Negative-type braking on rear wheels Non-marking rubber tyres Pendular arm Platform with open-work floor Proportional controls Slinging and securing rings Tool box in platform Traction battery Travel possible at maximum height

Optional		
110 or 230V plug with differential circuit breaker		
Biodegradable oil		
Cold weather kit		
Cold weather protection oil		
High capacity starting battery		
LED strobe Light on the basket		
LED strobe light on the turret		
Lights		
Maintenance-free battery		
Non-marking Foam Inflated Tires 683 x 236 mm / 27 x 10-12 in		
Personalized paintwork		
Protective cover for control panel		
SMS : Safe Man System		
Safety hamess		
Water predisposition		
Working headlight in platform		





Head Office

B.P. 249 - 430 rue de l'Aubinière 44150 Ancenis Cedex - France Tel: +33 (0)2 40 09 10 11 - Fax: +33 (0)2 40 09 10 97 www.manitou.com



This publication provides a description of the configuration versions and options for Manitou products, which may differ for equipment. The equipment presented in this brochure may be part of a series, as an option, or it may not be available, depending on the versions. Manitou reserves the right, at any time and without notice, to amend the specifications described and represented. The specifications provided do not bind the manufacturer. For more details, please contact your Manitou agent. This is not a contractually binding document. The presentation of the products is not contractually binding. List of specifications non-exhaustive. The logos as well as the visual identity of the company are owned by Manitou and cannot be used without authorisation. All rights reserved. The photos and diagrams contained in this brochure are only provided for consultation and information purposes.

MANITOU BF SA - Limited company with board of directors - Share capital: 39,668,399 euros - 857 802 508 RCS Nantes