Technical sheet:

# 120 AETJ-C







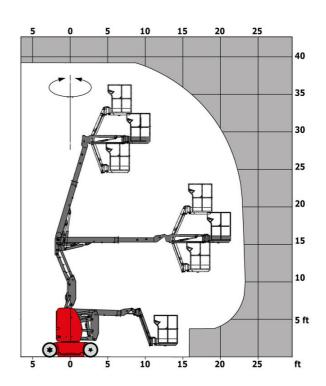
Working height Platform height Maximum outreach Overhang Pendular arm rotation (left / right) Pendular arm rotation (top / bottom) Platform capacity Turret rotation Platform rotation (right / left) Number of people (indoor / outdoor) Weight and dimensions	h21 h7	11.95 m 9.95 m 7 m 6.40 m 70 ° / 70 ° +70 ° / -70 ° 200 kg 355 ° 66 ° / 59 ° 2 / 2	39 ft 2 in 32 ft 8 in 23 ft 21 ft 70 ° / 70 ° +70 ° / -70 ° 441 lb 355 ° 66 ° / 59 ° 2 / 2
Maximum outreach Overhang Pendular arm rotation (left / right) Pendular arm rotation (top / bottom) Platform capacity Turret rotation Platform rotation (right / left) Number of people (indoor / outdoor)	Q	7 m 6.40 m 70 ° / 70 ° +70 ° / -70 ° 200 kg 355 ° 66 ° / 59 ° 2 / 2	23 ft 21 ft 70 ° / 70 ° +70 ° / -70 ° 441 lb 355 ° 66 ° / 59 °
Overhang Pendular arm rotation (left / right) Pendular arm rotation (top / bottom) Platform capacity Turret rotation Platform rotation (right / left) Number of people (indoor / outdoor)		6.40 m 70 ° / 70 ° +70 ° / -70 ° 200 kg 355 ° 66 ° / 59 ° 2 / 2	21 ft 70 ° / 70 ° +70 ° / -70 ° 441 lb 355 ° 66 ° / 59 °
Pendular arm rotation (left / right) Pendular arm rotation (top / bottom) Platform capacity Turret rotation Platform rotation (right / left) Number of people (indoor / outdoor)		70°/70° +70°/-70° 200 kg 355° 66°/59° 2/2	70 ° / 70 ° +70 ° / -70 ° 441 lb 355 ° 66 ° / 59 °
Pendular arm rotation (top / bottom)  Platform capacity  Turret rotation  Platform rotation (right / left)  Number of people (indoor / outdoor)		+70 ° / -70 ° 200 kg 355 ° 66 ° / 59 ° 2 / 2	+70 ° / -70 ° 441 lb 355 ° 66 ° / 59 °
Platform capacity Turret rotation Platform rotation (right / left) Number of people (indoor / outdoor)		200 kg 355° 66°/59° 2/2	441 lb 355 ° 66 ° / 59 °
Turret rotation Platform rotation (right / left) Number of people (indoor / outdoor)		355° 66°/59° 2/2	355 ° 66 ° / 59 °
Platform rotation (right / left) Number of people (indoor / outdoor)		66°/59° 2/2	66 ° / 59 °
Number of people (indoor / outdoor)		2/2	
			2 / 2
Weight and dimensions		CCCO has	
Weight and diffictions		(((0))	
Platform weight*		6660 kg	14683 lb
Platform dimensions (length x width)	lp / ep	1.20 m x 0.92 m	3 ft 11 in x 3 ft
Floor height (access)	h20	0.40 m	1 ft 4 in
Overall length	l1	5.48 m	18 ft
Overall width	b1	1.20 m	3 ft 11 in
Overall height	h17	1.99 m	6 ft 6 in
Overall length (stowed)	19	3.74 m	12 ft 3 in
Overall height (stowed)	h18 ***	2.16 m	7 ft 1 in
Jib length	l13	1.26 m	4 ft 2 in
Counterweight offset (turret at 90°)	a7	0.23 m	9 in
External turning radius	Wa3	3.34 m	10 ft 11 in
Ground clearance with pothole guards deployed	m6	0.02 m	1 in
Ground clearance at centre of wheelbase	m2	0.10 m	4 in
Wheelbase	у	1.65 m	5 ft 5 in
Performances			
Drive speed - stowed		6 km/h	4 mph
Drive speed - raised		0.60 km/h	0.37 mph
Gradeability		25 %	25 %
Permissible leveling		3 °	3 °
Wheels			
Tires type		Solid non-marking tires	Solid non-marking tires
Drive wheels (front / rear)		0 / 2	0 / 2
Steering wheels (front / rear)		2 / 0	2 / 0
Braking wheels (front / rear)		0 / 2	0 / 2
Engine/Battery			
Electric engine power rating		2 x 4.50 kW	2 x 4.50 kW
Lift motor power		3.70 kW	3.70 kW
Battery voltage		48 V	48 V
Battery capacity		240 Ah	240 Ah
Battery energy		11 kW/h	11 kW/h
On-board charger (V / A)		48 V / 30 A	48 V / 30 A
Miscellaneous			
Number of cycles with STD Battery (HIRD)		60	60
Ground Pressure		20 dan/cm2	290 PSI
Hydraulic Pressure		200 bar	2901 PSI
Hydraulic tank capacity		18 I	5 US gal
Vibration on hands/arms		< 2.50 m/s <sup>2</sup>	< 2.50 m/s²

<sup>\*</sup>Varies according to options and standards of the country to which the machine is delivered

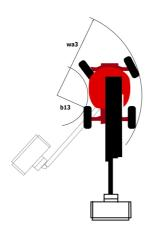
## 120 AETJ-C - Load chart

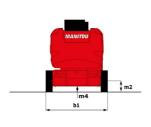
#### Load Chart metric

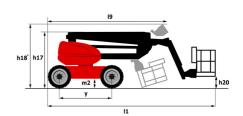
## Load Chart imperial



120 AETJ-C - Dimensional drawing







# **Equipment**

#### 230V Predisposition Audible alarm and illuminated indicator lamp (leveling, overload, lowering) Battery charge indicator lamp CAN bus technology Easy Manager Emergency stop button in platform and on frame Horn in the platform Hour meter Integrated diagnostic assistance Manual emergency lowering Multi-voltage integrated charger Negative-type braking on rear wheels Non-marking rubber tyres Platform with mesh floor Pothole protection with automatic operation Proportional controls Slinging and securing rings Tool box in platform Traction battery

Optional
110 or 230V plug with differential circuit breaker
3D
Biodegradable oil
Cold weather protection oil
High capacity starting battery
Lights
Maintenance-free battery
Personalized paintwork
Protective cover for control panel
SMS : Safe Man System
Safety hamess
Water predisposition
Working headlight in platform





#### **Head Office**

B.P. 249 - 430 rue de l'Aubinière 44150 Ancenis Cedex - France Tel: +33 (0)2 40 09 10 11 - Fax: +33 (0)2 40 09 10 97 www.manitou.com



This publication provides a description of the configuration versions and options for Manitou products, which may differ for equipment. The equipment presented in this brochure may be part of a series, as an option, or it may not be available, depending on the versions. Manitou reserves the right, at any time and without notice, to amend the specifications described and represented. The specifications provided do not bind the manufacturer. For more details, please contact your Manitou agent. This is not a contractually binding document. The presentation of the products is not contractually binding. List of specifications non-exhaustive. The logos as well as the visual identity of the company are owned by Manitou and cannot be used without authorisation. All rights reserved. The photos and diagrams contained in this brochure are only provided for consultation and information purposes.

MANITOU BF SA - Limited company with board of directors - Share capital: 39,668,399 euros - 857 802 508 RCS Nantes