Technical sheet:

170 AETJ-L BI



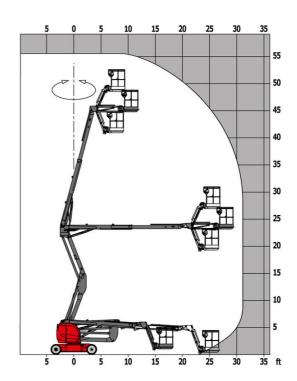


apacities		Metric	Imperial
orking height	h21	17.03 m	55 ft 10 in
atform height	h7	15.03 m	49 ft 4 in
aximum outreach		9.43 m	30 ft 11 in
verhang		7.27 m	23 ft 10 in
endular arm rotation (top / bottom)		+62 ° / -59 °	+62 ° / -59 °
atform capacity	Q	230 kg	507 lb
urret rotation		355 °	355 °
atform rotation (right / left)		70 ° / 70 °	70 ° / 70 °
umber of people (indoor / outdoor)		2/2	2/2
eight and dimensions			
atform weight*		7435 kg	16391 lb
atform dimensions (length x width)	lp / ep	1.20 m x 0.92 m	3 ft 11 in x 3 ft
oor height (access)	h20	0.40 m	1 ft 4 in
verall length	I1	6.99 m	22 ft 11 in
verall width	b1	1.91 m	6 ft 3 in
verall height	h17	2.10 m	6 ft 11 in
verall length (stowed)	19	5.27 m	17 ft 3 in
verall height (stowed)	h18 ***	2.13 m	7 ft
b length	l13	1.26 m	4 ft 2 in
ounterweight offset (turret at 90Ű)	a7	0 m	0 in
eternal turning radius	Wa3	4.27 m	14 ft
round clearance at centre of wheelbase	m2	0.18 m	7 in
heelbase	у	2.20 m	7 ft 3 in
erformances	,	2.25	7 (10 111
rive speed - stowed		6 km/h	4 mph
rive speed - raised		0.60 km/h	0.37 mph
radeability		21 %	21 %
ermissible leveling		5 °	5 °
'heels			
res type		Foam Filled Non Marking	Foam Filled Non Marking
rive wheels (front / rear)		0 / 2	0 / 2
eering wheels (front / rear)		2/0	2/0
aking wheels (front / rear)		0/2	0 / 2
ngine/Battery		0 / 2	0 / 2
ectric engine power rating		2 x 4.50 kW	2 x 4.50 kW
ft motor power		3.70 kW	3.70 kW
C. Engine power rating / Power		12 Hp / 9.20 kW	12 Hp / 9.20 kW
attery voltage		48 V	48 V
• •		48 V / 300 Ah	48 V / 300 Ah
attery nominal voltage / capacity		48 V / 300 An 14 kW/h	48 V / 300 An 14 kW/h
n-hoard charger (V / A)		14 kW/n 48 V / 45 A	48 V / 45 A
n-board charger (V / A) liscellaneous		40 V / 43 A	40 V / 43 A
round Pressure		14.49 dan/am2	210 DCI
		14.48 dan/cm2 200 bar	210 PSI 2901 PSI
ydraulic Pressure			
rdraulic tank capacity		12	3 US gal
uel tank		30	8 US gal
bration on hands/arms		< 2.50 m/s ²	< 2.50 m/s²
andards compliance his machine is in compliance with:		European directives: 2006/42/EC- Machinery (revised EN280:2013) - 2004/108/EC (EMC) - 2006/95/EC (Low voltage)	European directives: 2006/42/EC- Machinen (revised EN280:2013) - 2004/108/EC (EMC) 2006/95/EC (Low voltage)

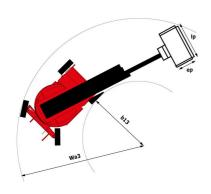
170 AETJ-L BI - Load chart

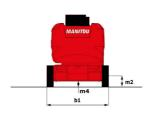
Load Chart metric

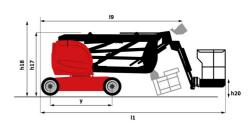
Load Chart imperial



170 AETJ-L BI - Dimensional drawing







Equipment

230V Predisposition All-terrain, non-marking, foam-filled tyres Audible alarm and illuminated indicator lamp (leveling, overload, lowering) Battery charge indicator lamp CAN bus technology Easy Manager Emergency stop button in platform and on frame Horn in the platform Hour meter Integrated diagnostic assistance Manual emergency lowering Multi-voltage integrated charger Negative-type braking on rear wheels Platform with open-work floor Proportional controls Protective cover for control panel Slinging and securing rings Tool box in platform Traction battery Travel possible at maximum height

Optional		
110 or 230V plug with differential circuit breaker		
Biodegradable oil		
Cold weather protection oil		
LED strobe Light on the basket		
LED strobe light on the turret		
Lights		
Lockable fuel cap		
Non-marking Foam Inflated Tires 683 x 236 mm / 27 x 10-12 in		
Personalized paintwork		
SMS : Safe Man System		
Safety harness		
Water predisposition		
Working headlight in platform		





Head Office

B.P. 249 - 430 rue de l'Aubinière 44150 Ancenis Cedex - France Tel: +33 (0)2 40 09 10 11 - Fax: +33 (0)2 40 09 10 97 www.manitou.com



This publication provides a description of the configuration versions and options for Manitou products, which may differ for equipment. The equipment presented in this brochure may be part of a series, as an option, or it may not be available, depending on the versions. Manitou reserves the right, at any time and without notice, to amend the specifications described and represented. The specifications provided do not bind the manufacturer. For more details, please contact your Manitou agent. This is not a contractually binding document. The presentation of the products is not contractually binding. List of specifications non-exhaustive. The logos as well as the visual identity of the company are owned by Manitou and cannot be used without authorisation. All rights reserved. The photos and diagrams contained in this brochure are only provided for consultation and information purposes.

MANITOU BF SA - Limited company with board of directors - Share capital: 39,668,399 euros - 857 802 508 RCS Nantes