
Technical sheet :

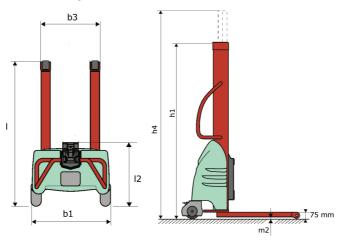
KLEOS EB 500 D25



KLEOS EB 500 D25 Created on April 26, 2024 at 8:15:58 PM UTC

	Technical characteristics		Metric	Imperial		
1	Manufacturer		Manitou	Manitou		
2	Model Name		EB 500 D25	EB 500 D25		
}	Power source		Electrical	Electrical		
4	Operator type		Pedestrian	Pedestrian		
5	Max. capacity	Q	500 kg	1102 lb		
;	Load center of gravity	C	250 mm	10 in		
	Weight					
	Overall weight without tools		240 kg	529 lb		
	Wheels					
	Tires type		Nylon	Nylon		
	Dimensions of front wheels		2x (75x65)	2x (75x65)		
}	Dimensions of rear wheels		2x (150x50)	2x (150x50)		
	Dimensions					
2	Mast lowered height	h1	1950 mm	77 in		
5	Mast extended height	h4	3190 mm	126 in		
9	Overall length	1	1300 mm	51 in		
0	Length to face of forks	12	575 mm	23 in		
1	Overall width	b1	710 mm	28 in		
5	Fork spread	b5	519 mm	20 in		
2	Ground clearance at centre of wheelbase	m2	35 mm	1 in		
	Performances					
2	Lifting speed (laden / unladen)		0.07 m/s / 0.07 m/s	0.25 ft/s / 0.25 ft/s		
3	Lowering speed (laden / unladen)		0.10 m/s / 0.10 m/s	0.33 ft/s / 0.33 ft/s		
1	Parking brake		Mecanic	Mecanic		
	Engine					
	Battery voltage / capacity		12 V / 110 Ah	12 V / 110 Ah		
2	Power		1.20 kW	1.20 kW		
	Miscellaneous					
Ļ	Sound level at the driver's ear according to DIN 12 053		65 dB	65 dB		

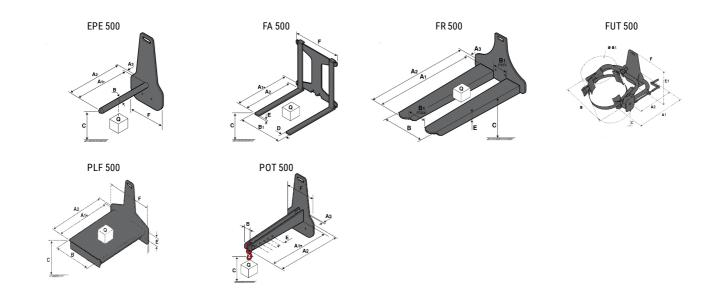
Kleos EB 500 D25 - Dimensional drawing



Tool characteristics

Tool 500 kg	Attachment capacity	Center of gravity of load	A1	A2	В	E	31	С	D	E	E1	E2	F	Weight
	lb (kg)	in (mm)	in (mm)	in (mm)	in (mm)	in (mm)	in (mm)	in (mm)	in (mm)	in (mm)	in (mm)	in (mm)	in (mm)	lb (kg)
EPE 500	1102 (500)	13.8 (350)	27.6 (700)	28.1 (715)	2 (50)	-	-	9.9 (252)	-	-	-	-	12.6 (320)	66 (30)
FA 500	1102 (500)	13.8 (350)	27.6 (700)	29.3 (745)	-	9.8 (250)	26.8 (680)	1.8 (45)	2.4 (60)	1.2 (30)	-	-	28.3 (720)	119 (54)
FR 500	1102 (500)	23.6 (600)	45.3 (1150)	46.3 (1177)	22 (560)	7.9 (200)	12.4 (315)	3.3 (85)	-	2.8 (70)	-	-	27.6 (700)	150 (68)
FUT 500	661 (300)	23.6 (600)	31.3 (795)	25.6 (650)	41.6 (1057)	13.8 (350)	25.6 (650)	9.6 (245)	-	9.4 (240)	24.8 (631)	-	-	203 (92)
PLF 500	1102 (500)	13.8 (350)	27.6 (700)	28.6 (727)	23.6 (600)	-	-	11 (280)	-	3.6 (91)	-	-	24.8 (630)	110 (50)
POT 500	551 (250)	23.6 (600)	24.6 (625)	25.7 (652)	2 (50)	-	-	5.9 (150)	-	-	-	-	12.6 (320)	55 (25)

Tools





Head Office B.P. 249 - 430 rue de l'Aubinière 44150 Ancenis Cedex - France Tel: +33 (0)2 40 09 10 11 - Fax: +33 (0)2 40 09 10 97 www.manitou.com



This publication provides a description of the configuration versions and options for Manitou products, which may differ for equipment. The equipment presented in this brochure may be part of a series, as an option, or it may not be available, depending on the versions. Manitou reserves the right, at any time and without notice, to amend the specifications described and represented. The specifications provided do not bind the manufacturer. For more details, please contact your Manitou agent. This is not a contractually binding document. The presentation of the products is not contractually binding. List of specifications non-exhaustive. The logos as well as the visual identity of the company are owned by Manitou and cannot be used without authorisation. All rights reserved. The photos and diagrams contained in this brochure are only provided for consultation and information purposes.

MANITOU BF SA - Limited company with board of directors - Share capital: 39,668,399 euros - 857 802 508 RCS Nantes