Technical sheet:

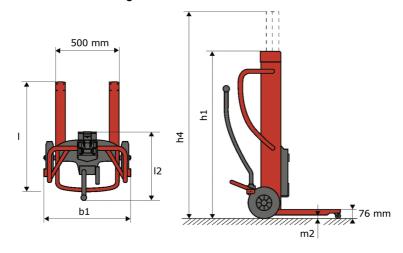
KLEOS DHM 250 D15





	Technical characteristics		Metric	Imperial		
1.1	Manufacturer		Manitou	Manitou		
1.2	Model Name		DHM 250 D15	DHM 250 D15		
1.3	Power source		Manual	Manual		
1.4	Operator type		Pedestrian	Pedestrian		
1.5	Max. capacity	Q	250 kg	551 lb		
1.6	Load center of gravity	С	250 mm	10 in		
	Weight					
2.1	Overall weight without tools		95 kg	209 lb		
	Wheels					
3.1	Tires type		Nylon	Nylon		
3.2	Dimensions of front wheels		2 x (50x20)	2 x (50x20)		
3.3	Dimensions of rear wheels		2 x (250x40)	2 x (250x40)		
3.5	Number of front wheels / rear wheels		2/2	2/2		
	Dimensions					
4.2	Mast lowered height	h1	1305 mm	51 in		
4.5	Mast extended height	h4	2043 mm	80 in		
4.19	Overall length	l1	911 mm	36 in		
4.20	Length to face of forks	12	516 mm	20 in		
4.21	Overall width	b1	666 mm	26 in		
4.26	Distance between wheel arms/loading surfaces	b4	152 mm	6 in		
4.32	Ground clearance at centre of wheelbase	m2	45 mm	2 in		
	Performances					
5.3	Lowering speed (laden / unladen)		10 m/s / 10 m/s	33 ft/s / 33 ft/s		

Kleos DHM 250 D15 - Dimensional drawing

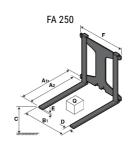


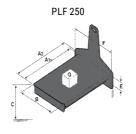
Tool characteristics

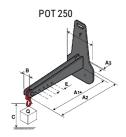
Tool 250 kg	Attachment capacity	Center of gravity of load	A1	A2	В	E	31	С	D	E	E1	E2	F	Weight
	lb (kg)	in (mm)	in (mm)	in (mm)	in (mm)	in (mm)	in (mm)	in (mm)	in (mm)	in (mm)	in (mm)	in (mm)	in (mm)	lb (kg)
EPE 250	551 (250)	9.8 (250)	19.7 (500)	20.3 (515)	1.6 (40)	-	-	10.6 (270)	-	-	-	-	12.6 (320)	46 (21)
FA 250	551 (250)	9.8 (250)	19.7 (500)	21.3 (540)	-	9.1 (230)	25.6 (650)	2 (50)	2 (50)	0.80 (20)	-	-	26.8 (680)	73 (33)
PLF 250	441 (200)	11.8 (300)	24.4 (620)	25 (635)	19.7 (500)	-	-	11 (280)	-	3.5 (88)	-	-	24.8 (630)	88 (40)
POT 250	331 (150)	15.7 (400)	16.7 (425)	17.3 (440)	2 (50)	-	-	6.7 (170)	-	-	-	-	12.6 (320)	48 (22)

Tools













Head Office

B.P. 249 - 430 rue de l'Aubinière 44150 Ancenis Cedex - France Tel: +33 (0)2 40 09 10 11 - Fax: +33 (0)2 40 09 10 97 www.manitou.com



This publication provides a description of the configuration versions and options for Manitou products, which may differ for equipment. The equipment presented in this brochure may be part of a series, as an option, or it may not be available, depending on the versions. Manitou reserves the right, at any time and without notice, to amend the specifications described and represented. The specifications provided do not bind the manufacturer. For more details, please contact your Manitou agent. This is not a contractually binding document. The presentation of the products is not contractually binding. List of specifications non-exhaustive. The logos as well as the visual identity of the company are owned by Manitou and cannot be used without authorisation. All rights reserved. The photos and diagrams contained in this brochure are only provided for consultation and information purposes.

MANITOU BF SA - Limited company with board of directors - Share capital: 39,668,399 euros - 857 802 508 RCS Nantes