Technical sheet:

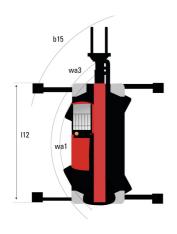
# MRT 3255 PRIVILEGE PLUS

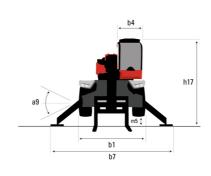




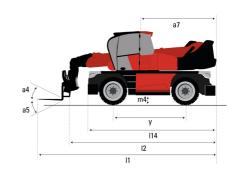
			reated on April 26, 2024 at 10:59:32 PM
Capacities		Metric	Imperial
lax. capacity		5500 kg	12125 lb
lax. lifting height		31.60 m	103 ft 8 in
fax. outreach		27.20 m	89 ft 3 in
/eight and dimensions			
verall length (with forks)	I1	9.70 m	31 ft 10 in
ength to face of forks	12	8.50 m	27 ft 11 in
verall width	b1	2.50 m	8 ft 2 in
verall height	h17	3.20 m	10 ft 6 in
verall cab width	b4	0.99 m	3 ft 3 in
uter frame turning radius	Wa3	5.56 m	18 ft 3 in
round clearance	m4	0.42 m	1 ft 5 in
heelbase	у	3.75 m	12 ft 4 in
rame leveling longitudinal +/-		3 °	3 °
lt-up angle	a4	12 °	12 °
lt-down angle	a5	105 °	105°
urret rotation		360 °	360 °
verall weight		23986 kg	52880 lb
orks length / width / section	l/e/s	1200 mm x 60 mm x 130 mm	47 in x 2 in x 5 in
heels			
tandard tires		17,5-R25	17,5-R25
rive wheels (front / rear)		2 / 2	2 / 2
teering mode		2 wheel steer, 4 wheel steer, Crab mode	2 wheel steer, 4 wheel steer, Crab mode
tabilisers			
tabs Type		Telescopic Triplex	Telescopic Triplex
ontrols with stabs		Stabs Commands Individual or Simultaneous	Stabs Commands Individual or Simultaneous
ngine			
ngine brand		Mercedes	Mercedes
ngine norm		Stage IV / Tier 4 Final	Stage IV / Tier 4 Final
ngine model		OM 934 LA.E4-1	OM 934 LA.E4-1
C. Engine power rating / Power / Engine rotation		231 Hp / 170 kW @ 1600 rpm	231 Hp / 170 kW @ 1600 rpm
lax. torque / Engine rotation (min)		705 Nm @ 1200 rpm	520 ft/lbs @ 1200 rpm
umber of cylinders - Capacity of cylinders ·		4 - 5130 cm³	4 - 313 in <sup>3</sup>
ijection		engine Injection direct	engine Injection direct
ngine cooling system		Water	Water
lectric circuit		0.401/	0 10 V
lumber of batteries / Battery voltage		2 x 12 V	2 x 12 V
2V Battery capacity		120 Ah	120 Ah
ransmission		OVE.	OVE.
ransmission type		CVT	CVT
ax. travel speed		40 km/h	25 mph
rawbar pull		10500 daN	10500 daN
arking brake		Automatic Negative Hand-brake	Automatic Negative Hand-brake
ervice brake		Oil-immersed multi-discs on front & rear axles	Oil-immersed multi-discs on front & rear axle
ydraulics		V : 11	V . II
ydraulic pump type		Variable pump	Variable pump
ydraulic flow		210 l/min	55 US gpm
ydraulic Pressure		350 bar	5076 PSI
ank capacities		M :	
ngine oil		21	6 US gal
ydraulic oil		297	78 US gal
uel tank		361 I	95 US gal
iesel Exhaust fluid (AdBlue® type)		54 l	14 US gal
oise and vibration			
oise at driving position (LpA)		80 dB	80 dB
		106 dB	106 dB
oise to environment (LwA)			0.50 /- 2
oise to environment (LwA) bration to whole hand/arm		< 2.50 m/s <sup>2</sup>	< 2.50 m/s²
oise to environment (LwA) bration to whole hand/arm iscellaneous			
oise to environment (LwA) bration to whole hand/arm iscellaneous teering wheels (front / rear)		2/2	2 / 2
oise to environment (LwA) ibration to whole hand/arm discellaneous teering wheels (front / rear) ontrols afety cab homologation			

## MRT 3255 Privilege Plus - Dimensional drawing





b15 b7 h17 a9 m5



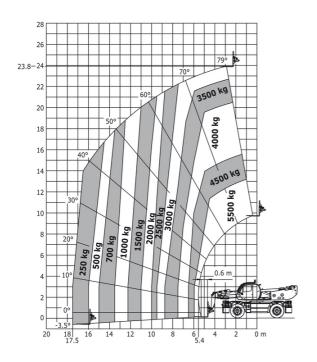
Other data	
Length of frame	
Wheelbase	
Ground clearance	
Counterweight offset (turret at 90°)	
Tilt-up angle	
Tilt-down angle	
Overall length at stabilisers	
Outer frame turning radius	
Outer turning radius (with forks)	
Overall width with stabilisers extended	
Overall height	
Frame leveling corrector	
Ground clearance under front tires on stabilizers	

Metric
6.57 m
3.75 m
0.42 m
3.80 m
12 °
105 °
6.49 m
5.56 m
7 m
7.10 m
3.20 m
+/- 8 °
0.35 m

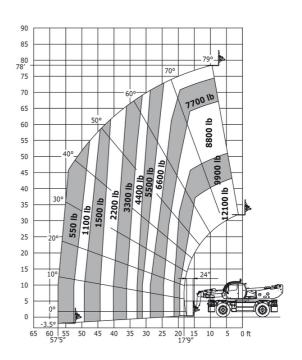
21 ft 7 in
12 ft 4 in
1 ft 5 in
12 ft 6 in
12 °
105 °
21 ft 4 in
18 ft 3 in
23 ft
23 ft 4 in
10 ft 6 in
+/- 8 °
1 ft 2 in

### MRT 3255 Privilege Plus - Load chart

#### Machine on tyres with forks Metric

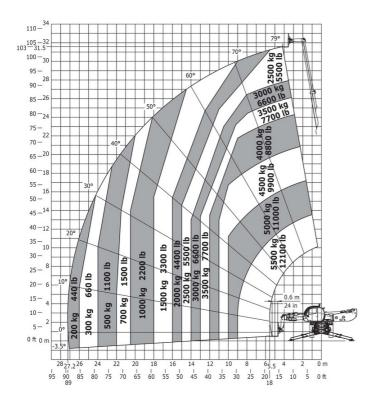


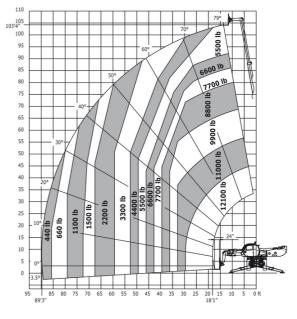
### Machine on tyres with forks Imperial



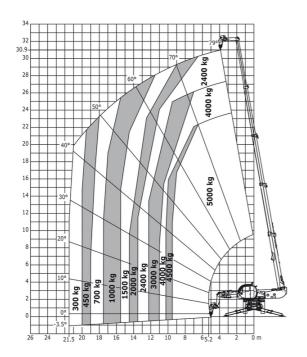
Machine on lowered stabilisers with forks Metric

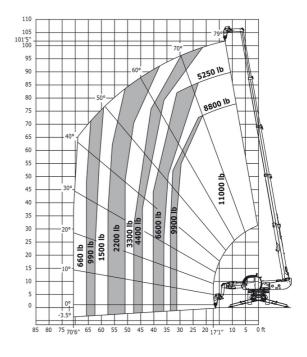
Machine on lowered stabilisers with forks Imperial





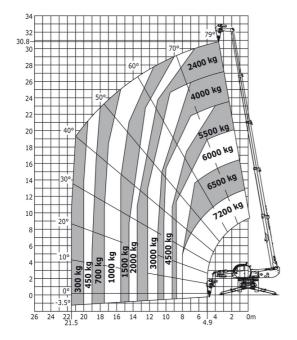
Machine on lowered stabilisers with winch 5000 kg Metric Machine on lowered stabilisers with winch 5000 kg Imperial

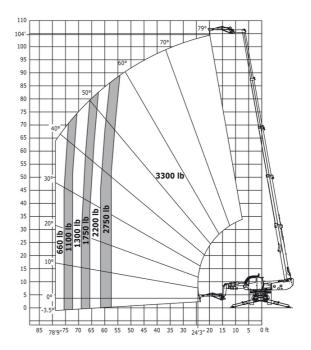




Machine on lowered stabilisers with winch 7000 kg Metric

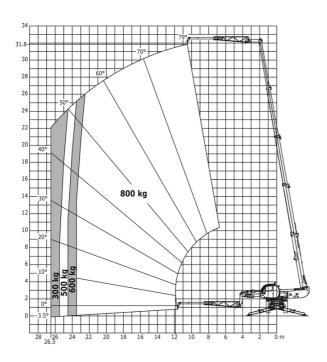
Machine on lowered stabilisers with 1500 kg jib Imperial

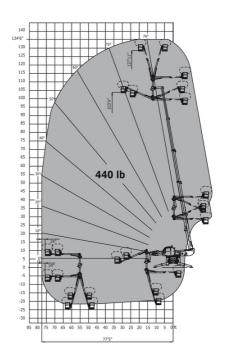




Machine on lowered stabilisers with 800 kg jib Metric

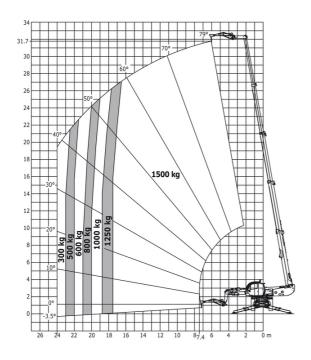
Machine on lowered stabilisers with 3D positive / negative Imperial

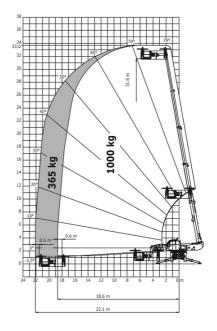




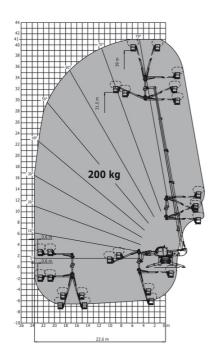
Machine on lowered stabilisers with 1500 kg jib Metric

Machine on lowered stabilisers with 1000 kg platform Metric





Machine on lowered stabilisers with 3D positive / negative Metric







#### **Head Office**

B.P. 249 - 430 rue de l'Aubinière 44150 Ancenis Cedex - France Tel: +33 (0)2 40 09 10 11 - Fax: +33 (0)2 40 09 10 97 www.manitou.com



This publication provides a description of the configuration versions and options for Manitou products, which may differ for equipment. The equipment presented in this brochure may be part of a series, as an option, or it may not be available, depending on the versions. Manitou reserves the right, at any time and without notice, to amend the specifications described and represented. The specifications provided do not bind the manufacturer. For more details, please contact your Manitou agent. This is not a contractually binding document. The presentation of the products is not contractually binding. List of specifications non-exhaustive. The logos as well as the visual identity of the company are owned by Manitou and cannot be used without authorisation. All rights reserved. The photos and diagrams contained in this brochure are only provided for consultation and information purposes.

MANITOU BF SA - Limited company with board of directors - Share capital: 39,668,399 euros - 857 802 508 RCS Nantes