Technical sheet :

MRT 2470 PRIVILEGE PLUS

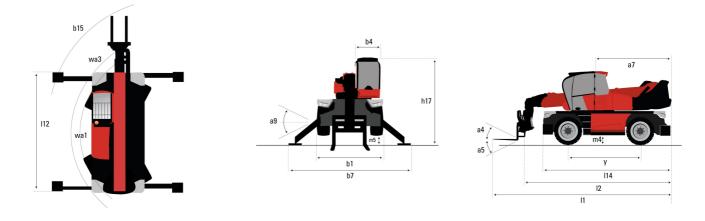




MRT 2470 PRIVILEGE PLUS Created on July 4, 2025 at 9:17 PM UTC

Capacities		Metric	Imperial
Max. capacity		7000 kg	15432 lb
fax. lifting height		24.80 m	81 ft 4 in
Aaximum outreach		20.50 m	67 ft 3 in
Veight and dimensions			
verall length (with forks)	l1	8.75 m	28 ft 8 in
ength to face of forks	12	7.55 m	24 ft 9 in
verall width	b1	2.49 m	8 ft 2 in
verall height	h17	3.05 m	10 ft
verall cab width	b4	0.99 m	3 ft 3 in
round clearance	m4	0.35 m	1 ft 2 in
heelbase	у	3.25 m	10 ft 8 in
ilt-up angle	a4	12 °	12 °
ilt-down angle	a5	108 °	108 °
urret rotation		360 °	360 °
verall weight		21760 kg	47973 lb
orks length / width / section	l/e/s	1200 mm x 60 mm x 130 mm	47 in x 2 in x 5 in
heels			
res type		Pneumatic	Pneumatic
andard tires		445/65 R22,5	445/65 R22,5
ive wheels (front / rear)		2/2	2/2
eering mode		2 wheel steer, 4 wheel steer, Crab mode	2 wheel steer, 4 wheel steer, Crab mode
tabilisers			
abilizers Type		Telescopic Duplex	Telescopic Duplex
ontrols with stabs		Stabs Commands Individual or Simultaneous	Stabs Commands Individual or Simultaneous
ngine			
ngine brand		Mercedes	Mercedes
ngine norm		Stage IV, Tier 4 final	Stage IV, Tier 4 final
ngine model		OM 934 LA.E4-3	OM 934 LA.E4-3
C. Engine power rating / Power / Engine rotation		176 Hp / 129 kW @ 1600 rpm	176 Hp / 129 kW @ 1600 rpm
ax. torque / Engine rotation (min)		750 Nm @ 1200 rpm	553 ft/lbs @ 1200 rpm
umber of cylinders - Capacity of cylinders		4 - 5130 cm ³	4 - 313 in ³
jection		engine Injection direct	engine Injection direct
ngine cooling system		Water	Water
lectric circuit		inder.	
umber of batteries / Battery voltage		2 x 12 V	2 x 12 V
2V Battery capacity		120 Ah	120 Ah
ransmission			
ransmission type		Hydrostatic	Hydrostatic
umber of gears (forward / reverse)		2/2	2/2
ax. travel speed		40 km/h	25 mph
rawbar pull		9500 daN	9500 daN
arking brake		Automatic Negative Hand-brake	Automatic Negative Hand-brake
ervice brake		Hydraulic	Hydraulic
ydraulics			
ydraulic pump type		Variable pump	Variable pump
ydraulic flow		180 l/min	48 US gpm
ydraulic Pressure		350 bar	5076 PSI
ank capacities			
ngine oil		21	6 US gal
uel tank		290 1	77 US gal
esel Exhaust fluid (AdBlue® type)		57 1	15 US gal
oise and vibration			
bise and viblation bise at driving position (LpA)		79.70 dB	79.70 dB
bise to environment (LwA)		108 dB	108 dB
bration on hands/arms		< 2.50 m/s ²	< 2.50 m/s ²
bration on nanos/arms liscellaneous		× 2.30 III/S ⁻	< 2.50 m/s*
		0/0	2/2
teering wheels (front / rear)		2 / 2 2. lovetiska	
ontrols		2 Joysticks	2 Joysticks
ab certification		Cabin ROPS - FOPS level 2	Cabin ROPS - FOPS level 2

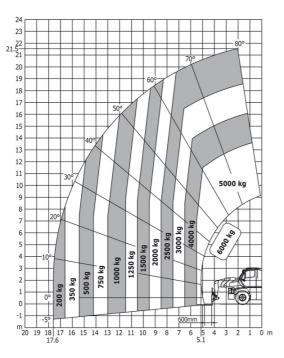
MRT 2470 Privilege Plus - Dimensional drawing



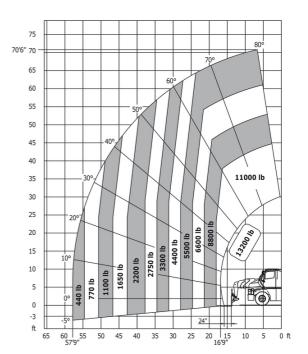
Other data		Metric	Imperial
Length of frame	114	5.62 m	18 ft 5 in
Wheelbase	У	3.25 m	10 ft 8 in
Ground clearance	m4	0.35 m	1 ft 2 in
Counterweight offset (turret at 90°)	а7	3.42 m	11 ft 3 in
Tilt-up angle	a4	12 °	12 °
Tilt-down angle	a5	108 °	108 °
Overall length at stabilisers	112	5.62 m	18 ft 5 in
Outer turning radius (with forks)	b15	6.26 m	20 ft 6 in
Overall width with stabilisers extended	b7	6.06 m	19 ft 11 in
Overall height	h17	3.05 m	10 ft
Frame leveling corrector	a9	+/- 7.40 °	+/- 7.40 °
Ground clearance under front tires on stabilizers	m5	0.32 m	1 ft 1 in

MRT 2470 Privilege Plus - Load chart

Machine on tires with forks Metric

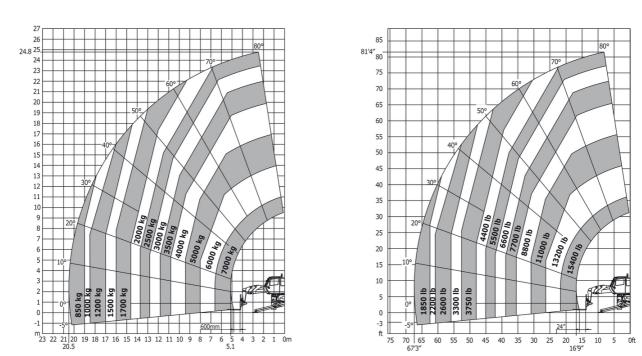


Machine on tires with forks Imperial

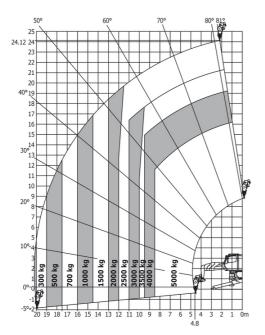


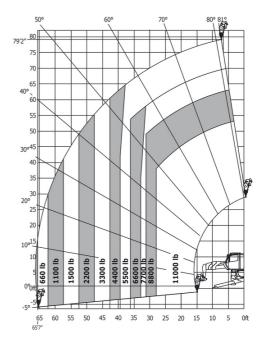
Machine on lowered stabilisers with forks Metric

Machine on lowered stabilisers with forks Imperial

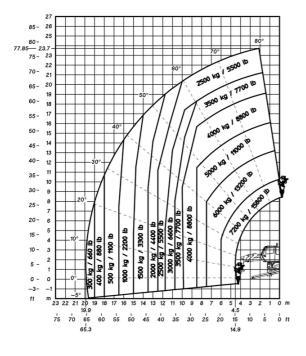


Machine on lowered stabilisers with winch 5000 kg Metric Machine on lowered stabilisers with winch 5000 kg Imperial

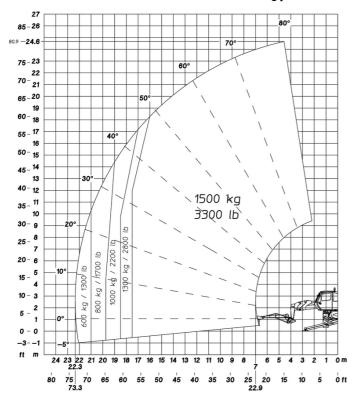




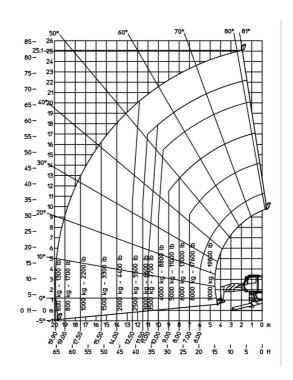
Machine on lowered stabilisers with winch 7200 kg (metric) Machine on lowered stabilisers with 1000 kg platform Imperial

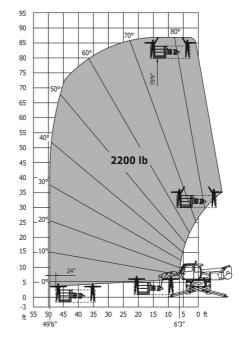


Machine on lowered stabilisers with 1500 kg jib Metric

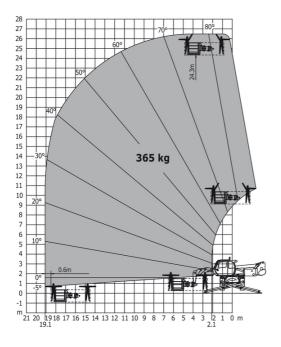


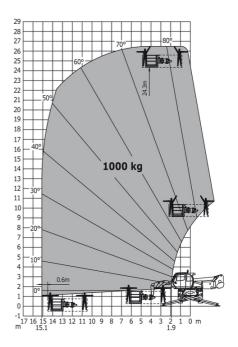
Machine on lowered stabilisers with hook 9000 kg (Metric)





Machine on lowered stabilisers with 365 kg platform Metric Machine on lowered stabilisers with 1000 kg platform Metric







Head Office B.P. 249 - 430 rue de l'Aubinière 44150 Ancenis Cedex - France Tel: +33 (0)2 40 09 10 11 - Fax: +33 (0)2 40 09 10 97 www.manitou.com



This publication provides a description of the configuration versions and options for Manitou products, which may differ for equipment. The equipment presented in this brochure may be part of a series, as an option, or it may not be available, depending on the versions. Manitou reserves the right, at any time and without notice, to amend the specifications described and represented. The specifications provided do not bind the manufacturer. For more details, please contact your Manitou agent. This is not a contractually binding document. The presentation of the products is not contractually binding. List of specifications non-exhaustive. The logos as well as the visual identity of the company are owned by Manitou and cannot be used without authorisation. All rights reserved. The photos and diagrams contained in this brochure are only provided for consultation and information purposes.

MANITOU BF SA - Limited company with board of directors - Share capital: 39,668,399 euros - 857 802 508 RCS Nantes