Technical sheet:

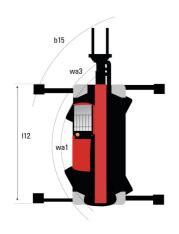
MRT-X 3050 PRIVILEGE PLUS

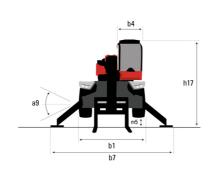




Capacities		Metric	Imperial
Max. capacity		4999 kg	11021 lb
Max. lifting height		29.50 m	96 ft 9 in
Maximum outreach		25.80 m	84 ft 8 in
Veight and dimensions			
Overall length (with forks)	I1	9.02 m	29 ft 7 in
ength to face of forks	12	7.82 m	25 ft 8 in
verall width	b1	2.49 m	8 ft 2 in
verall height	h17	3.05 m	10 ft
verall cab width	b4	0.99 m	3 ft 3 in
uter frame turning radius	Wa3	4.90 m	16 ft 1 in
round clearance	m4	0.35 m	1 ft 2 in
/heelbase	у	3.25 m	10 ft 8 in
ilt-up angle	a4	12 °	12 °
ilt-down angle	a5	108 °	108 °
urret rotation		360°	360 °
verall weight		21810 kg	48083 lb
orks length / width / section	I / e / s	1200 mm x 45 mm x 130 mm	47 in x 2 in x 5 in
/heels			
ires type		Pneumatic	Pneumatic
tandard tires		445/65 R22,5	445/65 R22,5
rive wheels (front / rear)		2/2	2/2
tabilisers			
tabilizers Type		Telescopic Duplex	Telescopic Duplex
controls with stabs		Stabs Commands Individual or Simultaneous	Stabs Commands Individual or Simultaneo
ingine			
ngine brand		Mercedes	Mercedes
ngine norm		Stage IIIA	Stage IIIA
ngine model		OM_904_LA_E3A/1	OM_904_LA_E3A/1
C. Engine power rating / Power / Engine rotation		176 Hp / 129 kW @ 1600 rpm	176 Hp / 129 kW @ 1600 rpm
Max. torque / Engine rotation (min)		675 Nm @ 1200 rpm	498 ft/lbs @ 1200 rpm
lumber of cylinders - Capacity of cylinders		4 - 4250 cm ³	4 - 259 in³
njection		engine Injection direct	engine Injection direct
ingine cooling system		Water	Water
lectric circuit			
lumber of batteries / Battery voltage		2 x 12 V	2 x 12 V
2V Battery capacity		120 Ah	120 Ah
ransmission			
ransmission type		Hydrostatic	Hydrostatic
umber of gears (forward / reverse)		2/2	2/2
lax. travel speed		40 km/h	25 mph
rawbar pull		9500 daN	9500 daN
arking brake		Automatic Negative Hand-brake	Automatic Negative Hand-brake
ervice brake		Hydraulic	Hydraulic
ydraulics		.,,-:=-	.,,
ydraulic pump type		Variable pump	Variable pump
ydraulic flow		180 l/min	48 US gpm
ydraulic Pressure		350 bar	5076 PSI
ydraulic tank capacity		290 I	77 US gal
ank capacities			55 gui
ngine oil		21	6 US gal
uel tank		290	77 US gal
oise and vibration		2701	, , , , , , , , , , , , , , , , , , ,
oise at driving position (LpA)		79.70 dB	79.70 dB
oise to environment (LwA)		108 dB	79.70 dB 108 dB
ibration on hands/arms		< 2.50 m/s ²	< 2.50 m/s ²
liscellaneous		< 2.30 III/5⁻	< 2.50 III/8*
		2/2	2/2
Steering wheels (front / rear)			
ontrols		2 Joysticks	2 Joysticks
Cab certification Attachment recognition system (E-Reco)		Cabin ROPS - FOPS level 2 Standard	Cabin ROPS - FOPS level 2

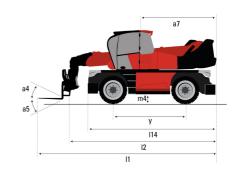
MRT-X 3050 Privilege Plus - Dimensional drawing





l14

H12 Wa3 b15 b7 h17 a9 m5



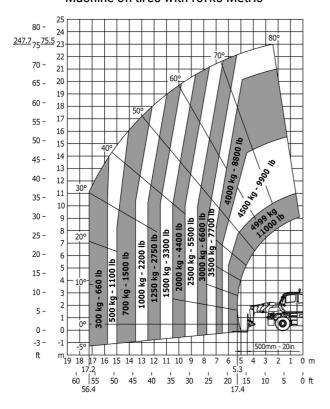
Other data	
Length of frame	
Wheelbase	
Ground clearance	
Counterweight offset (turret at 90Ű)	
Tilt-up angle	
Tilt-down angle	
Overall length at stabilisers	
Outer frame turning radius	
Outer turning radius (with forks)	
Overall width with stabilisers extended	
Overall height	
Frame leveling corrector	
Ground clearance under front tires on stabilizers	

Medie	
5.62 m	
3.25 m	
0.35 m	
3.42 m	
12 °	
108 °	
5.62 m	
4.90 m	
6.49 m	
6.06 m	
3.05 m	
+/- 7.40 °	
0.32 m	

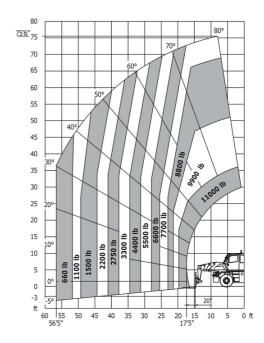
18 ft 5 in
10 ft 8 in
1 ft 2 in
11 ft 3 in
12 °
108 °
18 ft 5 in
16 ft 1 in
21 ft 4 in
19 ft 11 in
10 ft
+/- 7.40 °
1 ft 1 in

MRT-X 3050 Privilege Plus - Load chart

Machine on tires with forks Metric

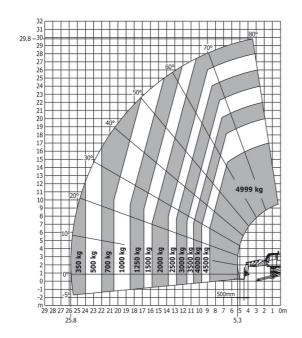


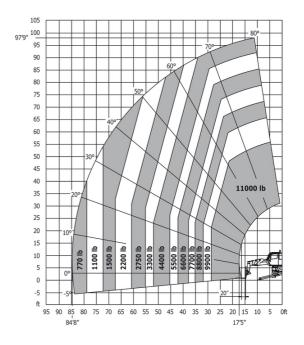
Machine on tires with forks Imperial



Machine on lowered stabilisers with forks Metric

Machine on lowered stabilisers with forks Imperial

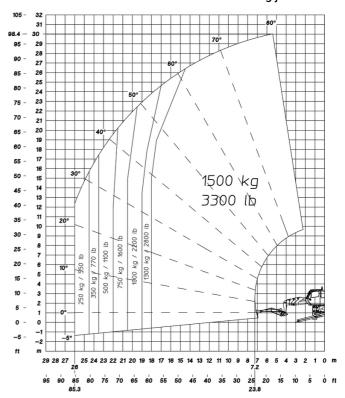




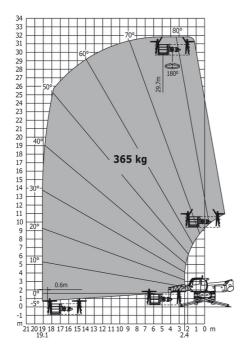
Machine on lowered stabilisers with winch 5000 kg Metric

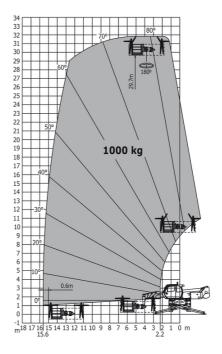
105 - 32 10.9 - 30 85 - 28 90 - 28 86 - 28 87 - 23 87 - 23 70 - 21 88 - 29 80 - 28 80 - 24 80 - 24 81 81 - 24 81 - 24 81 - 24 81 - 24 81 - 24 81 - 24 81 - 24 81 - 24

Machine on lowered stabilisers with 1500 kg jib Metric



Machine on lowered stabilisers with 365 kg platform Metric Machine on lowered stabilisers with 1000 kg platform Metric









Head Office

B.P. 249 - 430 rue de l'Aubinière 44150 Ancenis Cedex - France Tel: +33 (0)2 40 09 10 11 - Fax: +33 (0)2 40 09 10 97 www.manitou.com



This publication provides a description of the configuration versions and options for Manitou products, which may differ for equipment. The equipment presented in this brochure may be part of a series, as an option, or it may not be available, depending on the versions. Manitou reserves the right, at any time and without notice, to amend the specifications described and represented. The specifications provided do not bind the manufacturer. For more details, please contact your Manitou agent. This is not a contractually binding document. The presentation of the products is not contractually binding. List of specifications non-exhaustive. The logos as well as the visual identity of the company are owned by Manitou and cannot be used without authorisation. All rights reserved. The photos and diagrams contained in this brochure are only provided for consultation and information purposes.

MANITOU BF SA - Limited company with board of directors - Share capital: 39,668,399 euros - 857 802 508 RCS Nantes