Technical sheet:

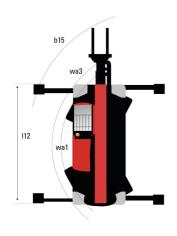
MRT 1840 EASY T4 S2 360°

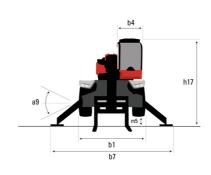




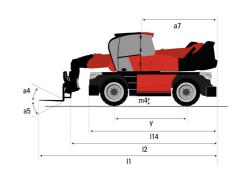
Capacities		Metric	Imperial
Max. capacity		4000 kg	8818 lb
Max. lifting height		17.90 m	58 ft 9 in
Max. outreach		15.10 m	49 ft 6 in
Veight and dimensions			
Overall length (with forks)	l1	6.74 m	22 ft 1 in
ength to face of forks	12	5.54 m	18 ft 2 in
Overall width	b1	2.40 m	7 ft 10 in
Overall height	h17	2.97 m	9 ft 9 in
Overall cab width	b4	0.95 m	3 ft 1 in
round clearance	m4	0.34 m	1 ft 1 in
/heelbase	y	2.32 m	7 ft 7 in
ilt-up angle	a4	12 °	12 °
ilt-down angle	a5	105 °	105 °
urret rotation		400 °	400 °
verall weight		13670 kg	30137 lb
orks length / width / section	I / e / s	1200 mm x 125 mm x 50 mm	47 in x 5 in x 2 in
/heels			
tandard tires		405/70-20	405/70-20
rive wheels (front / rear)		2/2	2/2
teering mode		2 wheel steer, 4 wheel steer, Crab mode	2 wheel steer, 4 wheel steer, Crab mode
tabilisers			
tabs Type		Wing Type	Wing Type
controls with stabs		Stabs Commands Individual or Simultaneous	Stabs Commands Individual or Simultaneous
ngine			
ngine brand		Perkins	Perkins
ngine norm		Stage IIIB / Tier 4 final	Stage IIIB / Tier 4 final
ngine model		854 E-E 34 TA	854 E-E 34 TA
C. Engine power rating / Power / Engine rotation		74 Hp / 55 kW @ 1200 rpm	74 Hp / 55 kW @ 1200 rpm
Max. torque		424 Nm	313 ft/lbs
lumber of cylinders - Capacity of cylinders		4 - 3400 cm³	4 - 207 in ³
njection		engine Injection direct	engine Injection direct
ngine cooling system		Water	Water
lectric circuit			
attery voltage		12 V	12 V
2V Battery capacity		120 Ah	120 Ah
ransmission			
ransmission type		Hydrostatic	Hydrostatic
umber of gears (forward / reverse)		2/2	2/2
fax. travel speed		32 km/h	20 mph
rawbar pull		8600 daN	8600 daN
arking brake		Automatic Negative Hand-brake	Automatic Negative Hand-brake
ervice brake		Hydraulic	Hydraulic
lydraulics		,,,,,,,,,,,,,,,,,,,,,,,,,,,,,,,,,,,,,,,	
lydraulic pump type		Gear pump	Gear pump
ydraulic flow		115 l/min	30 US gpm
ydraulic Pressure		270 bar	3916 PSI
ydraulic tank capacity		8.30 I	2 US gal
ank capacities			
ngine oil		8.50 l	2 US gal
ydraulic oil		150 I	40 US gal
uel tank		130 I	34 US gal
oise and vibration		1001	Ja oo yai
oise at driving position (LpA)		79.70 dB	79.70 dB
		79.70 dB 104 dB	79.70 dB 104 dB
oise to environment (LwA)			
ibration to whole hand/arm		< 2.50 m/s²	< 2.50 m/s ²
fiscellaneous		2/2	0.40
teering wheels (front / rear)		2/2	2 / 2
ontrols		2 Joysticks	2 Joysticks
afety cab homologation		ROPS - FOPS level 2 cab	ROPS - FOPS level 2 cab

MRT 1840 Easy T4 S2 360° - Dimensional drawing





b7 h17 m5




Other data
Length of frame
Wheelbase
Ground clearance
Counterweight offset (turret at 90°)
Tilt-up angle
Tilt-down angle
Overall length at stabilisers
Outer turning radius (with forks)
Overall width with stabilisers extended
Overall height
Ground clearance under front tires on stabilizers

Metric
4.35 m
2.32 m
0.34 m
2.49 m
12 °
105 °
4.30 m
5.24 m
3.98 m
2.97 m
0.16 m

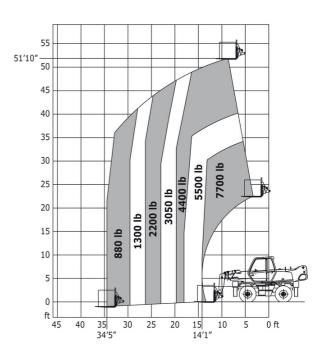
ililpeliai
14 ft 3 in
7 ft 7 in
1 ft 1 in
8 ft 2 in
12 °
105 °
14 ft 1 in
17 ft 2 in
13 ft 1 in
9 ft 9 in
6 in

MRT 1840 Easy T4 S2 360° - Load chart

Machine on tyres with forks Metric

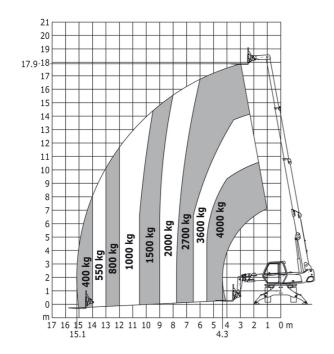


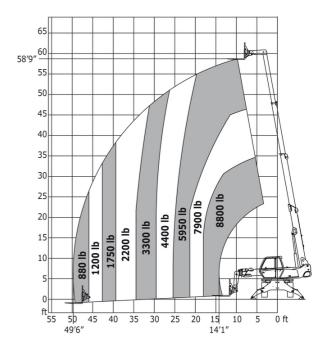
Machine on tyres with forks Imperial



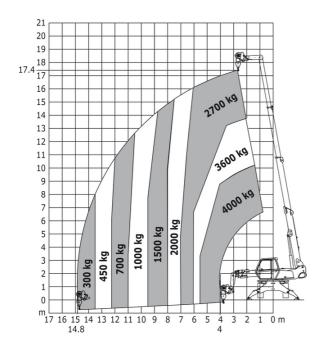
Machine on lowered stabilisers with forks Metric

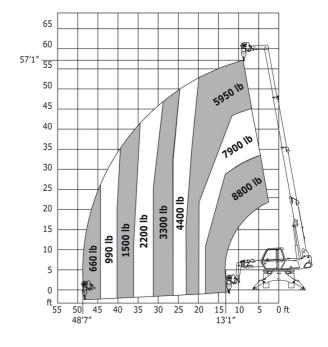
Machine on lowered stabilisers with forks Imperial





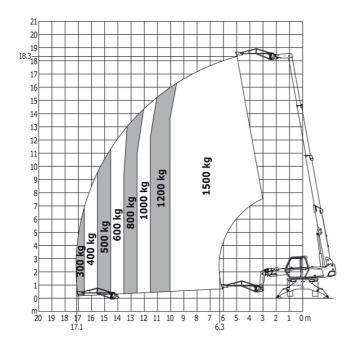
Machine on lowered stabilisers with winch 5000 kg Metric Machine on lowered stabilisers with winch 5000 kg Imperial

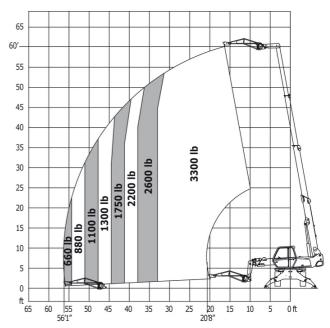




Machine on lowered stabilisers with 1500 kg jib Metric

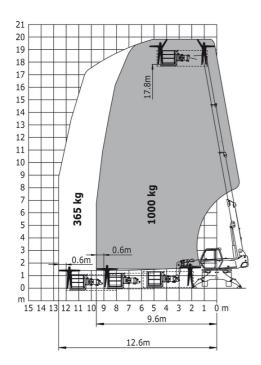
Machine on lowered stabilisers with 1500 kg jib Imperial

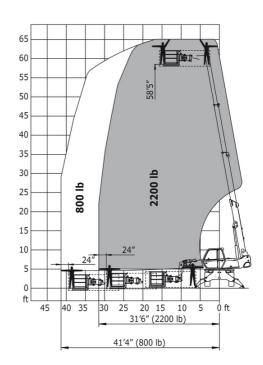




Metric

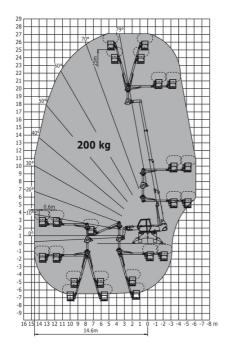
Machine on lowered stabilisers with 365/1000 kg platform Machine on lowered stabilisers with 365/1000 kg platform Imperial

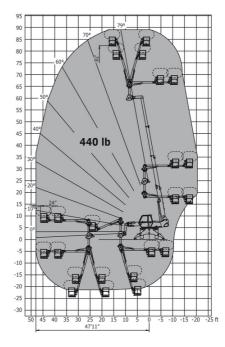




Machine on lowered stabilisers with 3D positive / negative Machine on lowered stabilisers with 3D positive / negative Metric

Imperial









Head Office

B.P. 249 - 430 rue de l'Aubinière 44150 Ancenis Cedex - France Tel: +33 (0)2 40 09 10 11 - Fax: +33 (0)2 40 09 10 97 www.manitou.com



This publication provides a description of the configuration versions and options for Manitou products, which may differ for equipment. The equipment presented in this brochure may be part of a series, as an option, or it may not be available, depending on the versions. Manitou reserves the right, at any time and without notice, to amend the specifications described and represented. The specifications provided do not bind the manufacturer. For more details, please contact your Manitou agent. This is not a contractually binding document. The presentation of the products is not contractually binding. List of specifications non-exhaustive. The logos as well as the visual identity of the company are owned by Manitou and cannot be used without authorisation. All rights reserved. The photos and diagrams contained in this brochure are only provided for consultation and information purposes.

MANITOU BF SA - Limited company with board of directors - Share capital: 39,668,399 euros - 857 802 508 RCS Nantes