Technical sheet :

MRT 1840 EASY T4 S2 360°

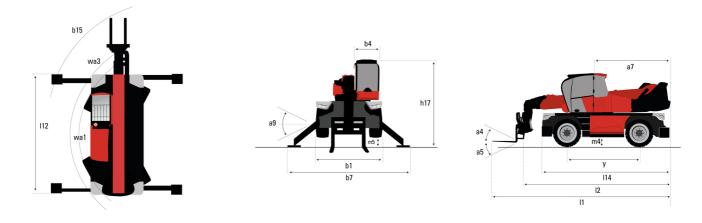




MRT 1840 EASY T4 52 360 Created on April 24, 2024 at 6:28:33 PM UTC

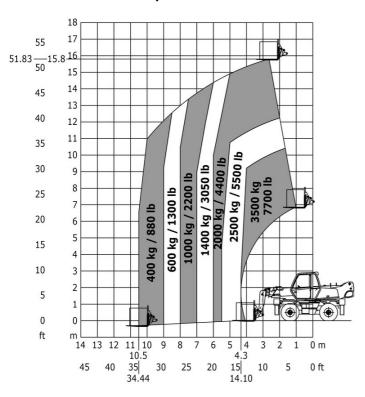
Capacities		Metric	Imperial
Max. capacity		4000 kg	8818 lb
Max. lifting height		17.90 m	58 ft 9 in
Max. outreach		15.10 m	49 ft 6 in
Neight and dimensions			
Overall length (with forks)	1	6.74 m	22 ft 1 in
ength to face of forks	12	5.54 m	18 ft 2 in
Iverall width	b1	2.40 m	7 ft 10 in
overall height	h17	2.97 m	9 ft 9 in
Verall cab width	b4	0.95 m	3 ft 1 in
Fround clearance	m4	0.34 m	1 ft 1 in
/heelbase	у	2.32 m	7 ft 7 in
ilt-up angle	a4	12 °	12 °
ilt-down angle	a5	105 °	105 °
urret rotation	40	400 °	400 °
Iverall weight		13670 kg	30137 lb
orks length / width / section	l/e/s	1200 mm x 125 mm x 50 mm	47 in x 5 in x 2 in
/heels	17673		47 111 X 3 111 X 2 111
tandard tires		405/70-20	405/70-20
rive wheels (front / rear)		2 / 2	2 / 2
. ,			
teering mode tabilisers		2 wheel steer, 4 wheel steer, Crab mode	2 wheel steer, 4 wheel steer, Crab mode
		Winn Trees	Wing Trees
tabs Type		Wing Type	Wing Type
ontrols with stabs		Stabs Commands Individual or Simultaneous	Stabs Commands Individual or Simultaneous
ngine			
ngine brand		Perkins	Perkins
ngine norm		Stage IIIB / Tier 4 final	Stage IIIB / Tier 4 final
ngine model		854 E-E 34 TA	854 E-E 34 TA
C. Engine power rating / Power / Engine rotation		74 Hp / 55 kW @ 1200 rpm	74 Hp / 55 kW @ 1200 rpm
lax. torque		424 Nm	313 ft/lbs
lumber of cylinders - Capacity of cylinders		4 - 3400 cm ³	4 - 207 in ³
njection		engine Injection direct	engine Injection direct
ngine cooling system		Water	Water
lectric circuit			
lattery voltage		12 V	12 V
2V Battery capacity		120 Ah	120 Ah
ransmission			
ransmission type		Hydrostatic	Hydrostatic
lumber of gears (forward / reverse)		2 / 2	2/2
lax. travel speed		32 km/h	20 mph
rawbar pull		8600 daN	8600 daN
Parking brake		Automatic Negative Hand-brake	Automatic Negative Hand-brake
ervice brake		Hydraulic	Hydraulic
lydraulics			
lydraulic pump type		Gear pump	Gear pump
ydraulic flow		115 l/min	30 US gpm
lydraulic Pressure		270 bar	3916 PSI
lydraulic tank capacity		8.30	2 US gal
ank capacities			
ngine oil		8.50 l	2 US gal
ydraulic oil		150 I	40 US gal
uel tank		130 I	34 US gal
oise and vibration			
oise at driving position (LpA)		79.70 dB	79.70 dB
loise to environment (LWA)		104 dB	104 dB
ibration to whole hand/arm		< 2.50 m/s ²	< 2.50 m/s ²
loration to whole hand/arm liscellaneous		< 2.30 III/S*	< 2.30 III/S*
		2/2	0.40
teering wheels (front / rear)		2 / 2 2. Jauntieles	2 / 2 2. Javatiaka
Controls		2 Joysticks	2 Joysticks
Safety cab homologation		ROPS - FOPS level 2 cab	ROPS - FOPS level 2 cab

MRT 1840 Easy T4 S2 360° - Dimensional drawing



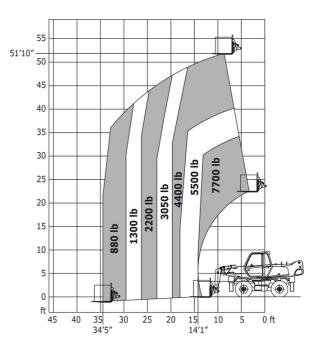
Other data		Metric	Imperial
Length of frame	114	4.35 m	14 ft 3 in
Wheelbase	У	2.32 m	7 ft 7 in
Ground clearance	m4	0.34 m	1 ft 1 in
Counterweight offset (turret at 90°)	а7	2.49 m	8 ft 2 in
Tilt-up angle	a4	12 °	12 °
Tilt-down angle	a5	105 °	105 °
Overall length at stabilisers	112	4.30 m	14 ft 1 in
Outer turning radius (with forks)	b15	5.24 m	17 ft 2 in
Overall width with stabilisers extended	b7	3.98 m	13 ft 1 in
Overall height	h17	2.97 m	9 ft 9 in
Ground clearance under front tires on stabilizers	m5	0.16 m	6 in

MRT 1840 Easy T4 S2 360° - Load chart



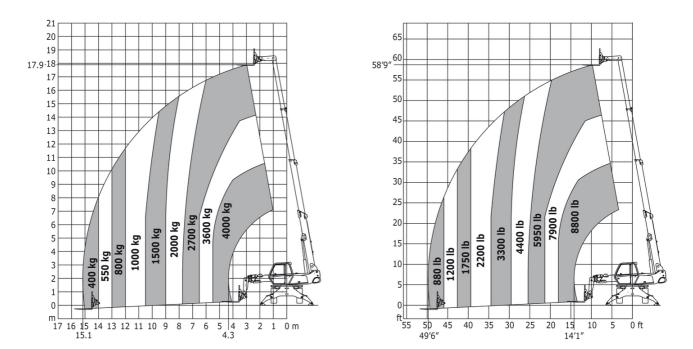
Machine on tyres with forks Metric

Machine on tyres with forks Imperial

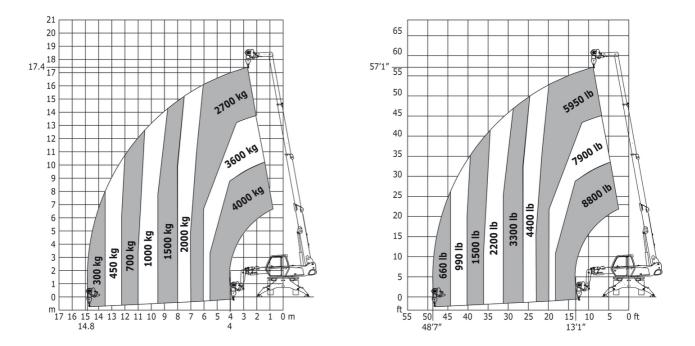


Machine on lowered stabilisers with forks Metric

Machine on lowered stabilisers with forks Imperial

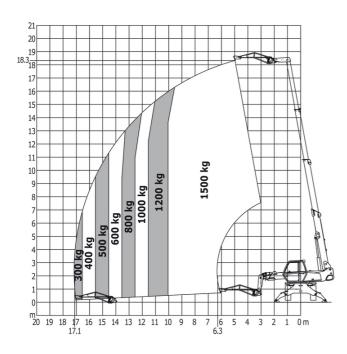


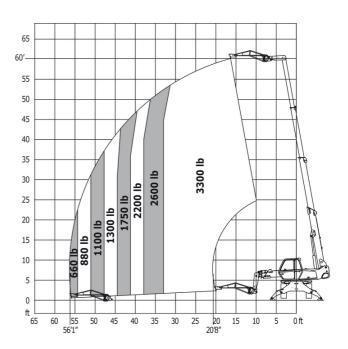
Machine on lowered stabilisers with winch 5000 kg Metric Machine on lowered stabilisers with winch 5000 kg Imperial



Machine on lowered stabilisers with 1500 kg jib Metric

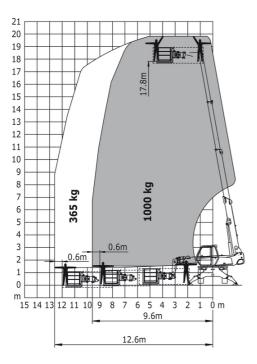
Machine on lowered stabilisers with 1500 kg jib Imperial

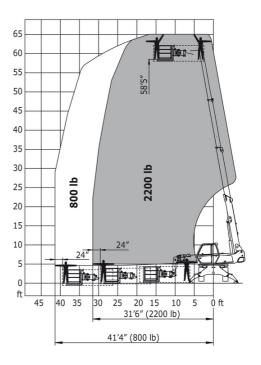




Metric

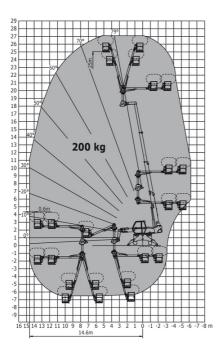
Machine on lowered stabilisers with 365/1000 kg platform Machine on lowered stabilisers with 365/1000 kg platform Imperial

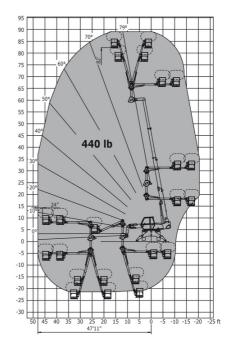




Metric

Machine on lowered stabilisers with 3D positive / negative Machine on lowered stabilisers with 3D positive / negative Imperial







Head Office B.P. 249 - 430 rue de l'Aubinière 44150 Ancenis Cedex - France Tel: +33 (0)2 40 09 10 11 - Fax: +33 (0)2 40 09 10 97 www.manitou.com



This publication provides a description of the configuration versions and options for Manitou products, which may differ for equipment. The equipment presented in this brochure may be part of a series, as an option, or it may not be available, depending on the versions. Manitou reserves the right, at any time and without notice, to amend the specifications described and represented. The specifications provided do not bind the manufacturer. For more details, please contact your Manitou agent. This is not a contractually binding document. The presentation of the products is not contractually binding. List of specifications non-exhaustive. The logos as well as the visual identity of the company are owned by Manitou and cannot be used without authorisation. All rights reserved. The photos and diagrams contained in this brochure are only provided for consultation and information purposes.

MANITOU BF SA - Limited company with board of directors - Share capital: 39,668,399 euros - 857 802 508 RCS Nantes