Technical sheet:

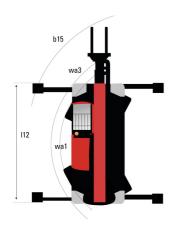
MRT-X 1840 EASY 400°

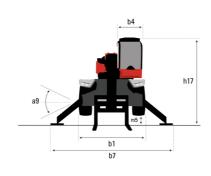




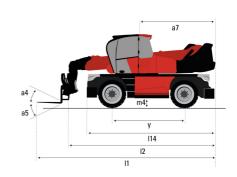
			Created on April 19, 2024 at 4:39:46 AM
Capacities		Metric	Imperial
Max. capacity		4000 kg	8818 lb
Max. lifting height		17.90 m	58 ft 9 in
Max. outreach		15.10 m	49 ft 6 in
Veight and dimensions			
Overall length (with forks)	I1	6.74 m	22 ft 1 in
ength to face of forks	12	5.54 m	18 ft 2 in
Overall width	b1	2.40 m	7 ft 10 in
Overall height	h17	2.97 m	9 ft 9 in
Overall cab width	b4	0.95 m	3 ft 1 in
round clearance	m4	0.34 m	1 ft 1 in
/heelbase	у	2.32 m	7 ft 7 in
ïlt-up angle	a4	12 °	12 °
ilt-down angle	a5	105 °	105 °
verall weight		13680 kg	30159 lb
orks length / width / section	I / e / s	1200 mm x 125 mm x 15 mm	47 in x 5 in x 0.59 in
/heels			
ires type		Pneumatic	Pneumatic
tandard tires		405/70-20	405/70-20
rive wheels (front / rear)		2 / 2	2/2
teering mode		2 wheel steer, 4 wheel steer, Crab mode	2 wheel steer, 4 wheel steer, Crab mode
tabilisers			
tabs Type		Wing Type	Wing Type
ontrols with stabs		Stabs Commands Individual or Simultaneous	Stabs Commands Individual or Simultaneous
ngine			
ngine brand		Perkins	Perkins
ngine norm		Stage IIIA	Stage IIIA
ngine model		1104D-44T	1104D-44T
C. Engine power rating / Power / Engine rotation		101 Hp / 74.50 kW @ 1200 rpm	101 Hp / 74.50 kW @ 1200 rpm
lax. torque		392 Nm	289 ft/lbs
umber of cylinders - Capacity of cylinders		3400 - 4400 cm ³	3400 - 269 in³
njection		engine Injection direct	engine Injection direct
ngine cooling system		Water	Water
lectric circuit			
attery voltage		12 V	12 V
2V Battery capacity		120 Ah	120 Ah
ransmission			
ransmission type		Hydrostatic	Hydrostatic
umber of gears (forward / reverse)		2/2	2/2
ax. travel speed		32 km/h	20 mph
rawbar pull		8600 daN	8600 daN
arking brake		Automatic Negative Hand-brake	Automatic Negative Hand-brake
ervice brake		Hydraulic	Hydraulic
ydraulics			
ydraulic pump type		Gear pump	Gear pump
ydraulic flow		115 l/min	30 US gpm
ydraulic Pressure		270 bar	3916 PSI
ydraulic tank capacity		8.50 I	2 US gal
ank capacities			
ngine oil		8.50 l	2 US gal
ydraulic oil		150 I	40 US gal
uel tank		130 l	34 US gal
oise and vibration			
oise at driving position (LpA)		79.70 dB	79.70 dB
oise to environment (LwA)	104 dB		104 dB
ibration to whole hand/arm		< 2.50 m/s ²	< 2.50 m/s²
fiscellaneous		2.55 11,0	2.00 114 0
teering wheels (front / rear)		2 / 2	2/2
ontrols		2 Joysticks	2 Joysticks
afety cab homologation		ROPS - FOPS level 2 cab	ROPS - FOPS level 2 cab
uttachment recognition system (E-Reco)		Standard	Standard

MRT-X 1840 Easy 400° - Dimensional drawing





b7 h17 m5



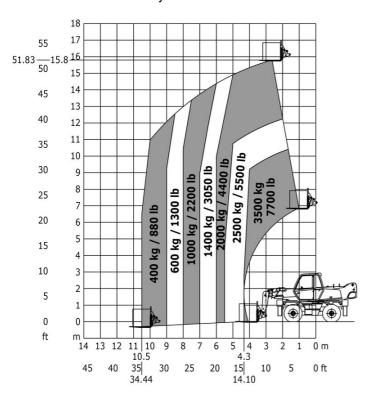
Other data		
Length of frame		
Wheelbase		
Ground clearance		
Counterweight offset (turret at 90°)		
Tilt-up angle		
Tilt-down angle		
Overall length at stabilisers		
Outer turning radius (with forks)		
Overall width with stabilisers extended		
Overall height		
Ground clearance under front tires on stabilizers		

Metric
4.35 m
2.32 m
0.34 m
2.49 m
12 °
105 °
4.30 m
5.24 m
3.98 m
2.97 m
0.16 m


14 ft 3 in 7 ft 7 in 1 ft 1 in 8 ft 2 in 12 ° 105 ° 14 ft 1 in 17 ft 2 in 13 ft 1 in 9 ft 9 in 6 in		
1 ft 1 in 8 ft 2 in 12 ° 105 ° 14 ft 1 in 17 ft 2 in 13 ft 1 in 9 ft 9 in	14 ft 3 in	
8 ft 2 in 12 ° 105 ° 14 ft 1 in 17 ft 2 in 13 ft 1 in 9 ft 9 in	7 ft 7 in	
12° 105° 14 ft 1 in 17 ft 2 in 13 ft 1 in 9 ft 9 in	1 ft 1 in	
105° 14 ft 1 in 17 ft 2 in 13 ft 1 in 9 ft 9 in	8 ft 2 in	
14 ft 1 in 17 ft 2 in 13 ft 1 in 9 ft 9 in	12 °	
17 ft 2 in 13 ft 1 in 9 ft 9 in	105°	
13 ft 1 in 9 ft 9 in	14 ft 1 in	
9 ft 9 in	17 ft 2 in	
	13 ft 1 in	
6 in	9 ft 9 in	
	6 in	

MRT-X 1840 Easy 400° - Load chart

Machine on tyres with forks Metric

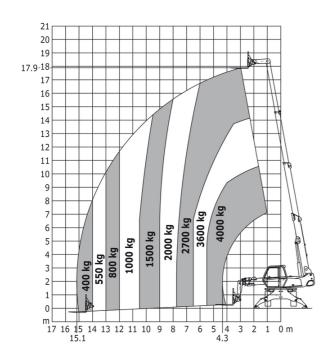


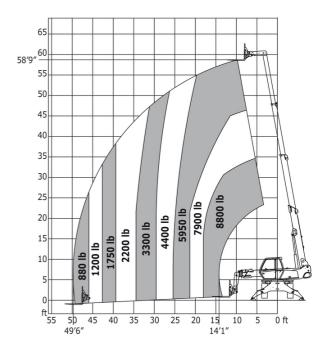
Machine on tyres with forks Imperial



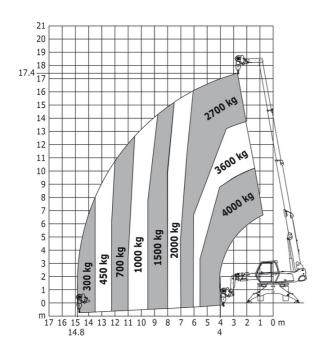
Machine on lowered stabilisers with forks Metric

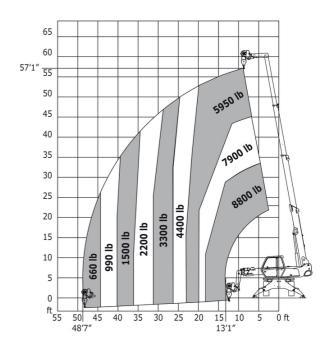
Machine on lowered stabilisers with forks Imperial





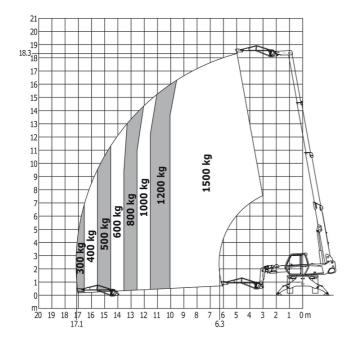
Machine on lowered stabilisers with winch 5000 kg Metric Machine on lowered stabilisers with winch 5000 kg Imperial

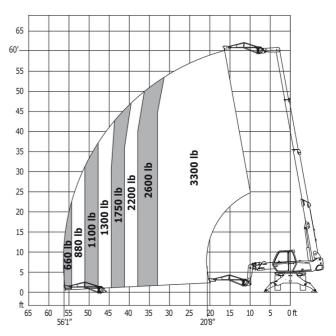




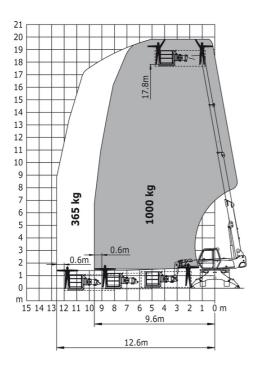
Machine on lowered stabilisers with 1500 kg jib Metric

Machine on lowered stabilisers with 1500 kg jib Imperial





Machine on lowered stabilisers with 1000 kg platform Metric







Head Office

B.P. 249 - 430 rue de l'Aubinière 44150 Ancenis Cedex - France Tel: +33 (0)2 40 09 10 11 - Fax: +33 (0)2 40 09 10 97 www.manitou.com



This publication provides a description of the configuration versions and options for Manitou products, which may differ for equipment. The equipment presented in this brochure may be part of a series, as an option, or it may not be available, depending on the versions. Manitou reserves the right, at any time and without notice, to amend the specifications described and represented. The specifications provided do not bind the manufacturer. For more details, please contact your Manitou agent. This is not a contractually binding document. The presentation of the products is not contractually binding. List of specifications non-exhaustive. The logos as well as the visual identity of the company are owned by Manitou and cannot be used without authorisation. All rights reserved. The photos and diagrams contained in this brochure are only provided for consultation and information purposes.

MANITOU BF SA - Limited company with board of directors - Share capital: 39,668,399 euros - 857 802 508 RCS Nantes