Technical sheet :

# **MRT-X 1840 EASY 400°**

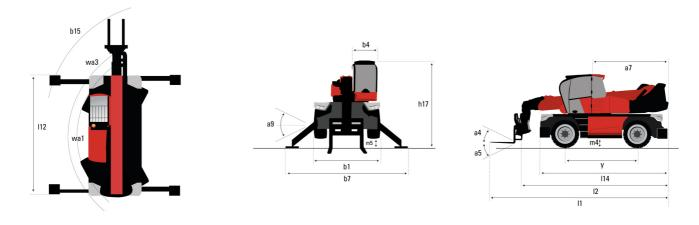




MRT-X 1840 EASY 400°	Created on A	nril 16	2024 at	6.35.08	PM I	ITC
MRI-X 1840 EASY 400°	Cleated OII A	φm ro,	2024 di	0.32.00		JIC

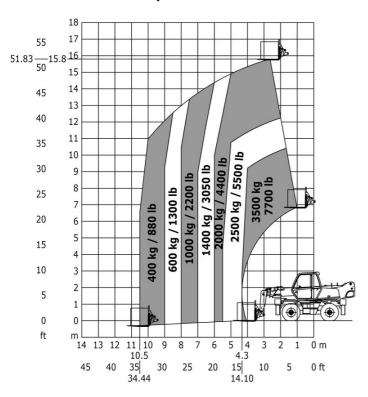
		MRT-X 1840 EASY 400° (	Created on April 16, 2024 at 6:32:08 PM UI	
Capacities		Metric	Imperial	
Max. capacity		4000 kg	8818 lb	
Max. lifting height		17.90 m	58 ft 9 in	
Max. outreach		15.10 m	49 ft 6 in	
Weight and dimensions				
Overall length (with forks)	11	6.74 m	22 ft 1 in	
Length to face of forks	12	5.54 m	18 ft 2 in	
Overall width	b1	2.40 m	7 ft 10 in	
Overall height	h17	2.97 m	9 ft 9 in	
Overall cab width	b4	0.95 m	3 ft 1 in	
Ground clearance	m4	0.34 m	1 ft 1 in	
Wheelbase	у	2.32 m	7 ft 7 in	
Tilt-up angle	a4	12 °	12 °	
Tilt-down angle	a5	105 °	105 °	
Overall weight		13680 kg	30159 lb	
Forks length / width / section	l/e/s	1200 mm x 125 mm x 15 mm	47 in x 5 in x 0.59 in	
Wheels				
Tires type		Pneumatic	Pneumatic	
Standard tires		405/70-20	405/70-20	
Drive wheels (front / rear)		2/2	2/2	
Steering mode		2 wheel steer, 4 wheel steer, Crab mode	2 wheel steer, 4 wheel steer, Crab mode	
Stabilisers				
Stabs Type		Wing Type	Wing Type	
Controls with stabs		Stabs Commands Individual or Simultaneous	Stabs Commands Individual or Simultaneous	
Engine				
Engine brand		Perkins	Perkins	
Engine norm		Stage IIIA	Stage IIIA	
Engine model		1104D-44T	1104D-44T	
I.C. Engine power rating / Power / Engine rotation		101 Hp / 74.50 kW @ 1200 rpm	101 Hp / 74.50 kW @ 1200 rpm	
Max. torque		392 Nm	289 ft/lbs	
Number of cylinders - Capacity of cylinders		3400 - 4400 cm <sup>3</sup>	3400 - 269 in <sup>3</sup>	
Injection		engine Injection direct	engine Injection direct	
Engine cooling system		Water	Water	
Electric circuit				
Battery voltage		12 V	12 V	
12V Battery capacity		120 Ah	120 Ah	
Transmission		12074	120 / 11	
Transmission type		Hydrostatic	Hydrostatic	
Number of gears (forward / reverse)		2/2	2 / 2	
Max. travel speed		32 km/h	20 mph	
Drawbar pull		8600 daN	8600 daN	
Parking brake		Automatic Negative Hand-brake	Automatic Negative Hand-brake	
Service brake		Hydraulic	Hydraulic	
Hydraulics		njudulo	Hydradile	
Hydraulic pump type		Gear pump	Gear pump	
Hydraulic flow		115 l/min	30 US gpm	
Hydraulic Pressure		270 bar	3916 PSI	
Hydraulic tank capacity		8.50 l	2 US gal	
Tank capacities		0.001	2 US yai	
Engine oil		8.50	2 US gal	
Engine oli Hydraulic oil		150 l		
Hydraulic oli Fuel tank		130	40 US gal 34 US gal	
Fuel tank Noise and vibration		1001	34 US yai	
		79.70 dB	79.70 dB	
Noise at driving position (LpA)			104 dB	
Noise to environment (LwA)		104 dB		
Vibration to whole hand/arm		< 2.50 m/s²	< 2.50 m/s²	
Miscellaneous Obserie en wheels (freet (rese)		0/2	0.10	
Steering wheels (front / rear)		2/2	2/2	
Controls		2 Joysticks	2 Joysticks	
Safety cab homologation		ROPS - FOPS level 2 cab	ROPS - FOPS level 2 cab	

### MRT-X 1840 Easy 400° - Dimensional drawing



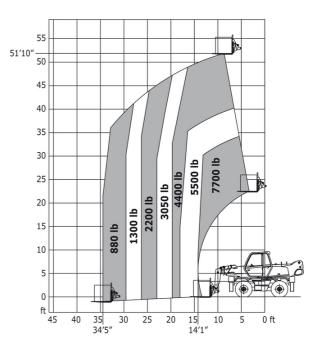
Other data		Metric	Imperial
Length of frame	114	4.35 m	14 ft 3 in
Wheelbase	у	2.32 m	7 ft 7 in
Ground clearance	m4	0.34 m	1 ft 1 in
Counterweight offset (turret at 90°)	а7	2.49 m	8 ft 2 in
Tilt-up angle	a4	12 °	12 °
Tilt-down angle	а5	105 °	105 °
Overall length at stabilisers	112	4.30 m	14 ft 1 in
Outer turning radius (with forks)	b15	5.24 m	17 ft 2 in
Overall width with stabilisers extended	b7	3.98 m	13 ft 1 in
Overall height	h17	2.97 m	9 ft 9 in
Ground clearance under front tires on stabilizers	m5	0.16 m	6 in

## MRT-X 1840 Easy 400° - Load chart



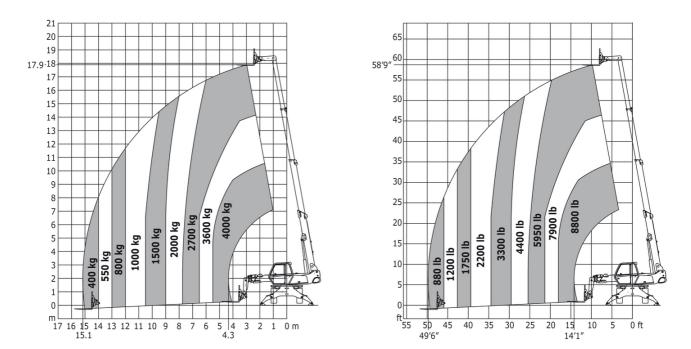
#### Machine on tyres with forks Metric

#### Machine on tyres with forks Imperial

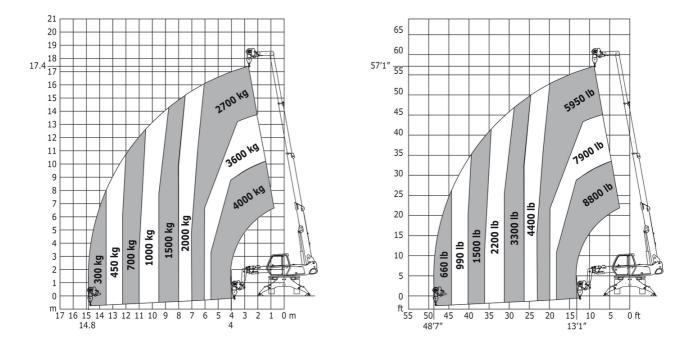


Machine on lowered stabilisers with forks Metric

#### Machine on lowered stabilisers with forks Imperial

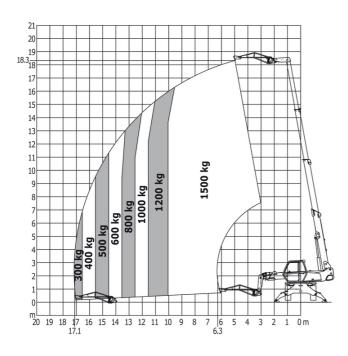


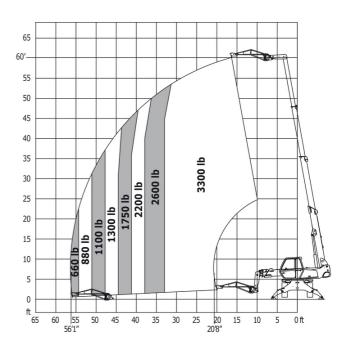
Machine on lowered stabilisers with winch 5000 kg Metric Machine on lowered stabilisers with winch 5000 kg Imperial



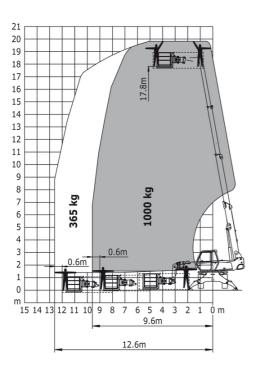
Machine on lowered stabilisers with 1500 kg jib Metric

Machine on lowered stabilisers with 1500 kg jib Imperial





## Machine on lowered stabilisers with 1000 kg platform Metric





Head Office B.P. 249 - 430 rue de l'Aubinière 44150 Ancenis Cedex - France Tel: +33 (0)2 40 09 10 11 - Fax: +33 (0)2 40 09 10 97 www.manitou.com



This publication provides a description of the configuration versions and options for Manitou products, which may differ for equipment. The equipment presented in this brochure may be part of a series, as an option, or it may not be available, depending on the versions. Manitou reserves the right, at any time and without notice, to amend the specifications described and represented. The specifications provided do not bind the manufacturer. For more details, please contact your Manitou agent. This is not a contractually binding document. The presentation of the products is not contractually binding. List of specifications non-exhaustive. The logos as well as the visual identity of the company are owned by Manitou and cannot be used without authorisation. All rights reserved. The photos and diagrams contained in this brochure are only provided for consultation and information purposes.

MANITOU BF SA - Limited company with board of directors - Share capital: 39,668,399 euros - 857 802 508 RCS Nantes