Technical sheet:

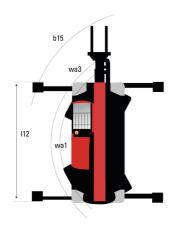
MRT-X 1840 EASY 400°

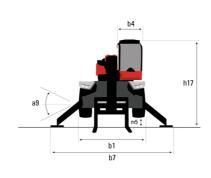




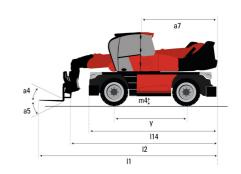
Capacities		Metric	Imperial
Aax. capacity		4000 kg	8818 lb
		-	
lax. lifting height		17.90 m	58 ft 9 in
lax. outreach		15.10 m	49 ft 6 in
/eight and dimensions	l1	6.74 m	22 ft 1 in
verall length (with forks)	12	5.54 m	18 ft 2 in
ength to face of forks verall width	b1	2.40 m	7 ft 10 in
verall height	h17	2.40 m	9 ft 9 in
iverall cab width		2.97 m 0.95 m	3 ft 1 in
round clearance	b4		1 ft 1 in
Vheelbase	m4	0.34 m 2.32 m	7 ft 7 in
	y	2.32 III 12 °	12°
ilt-up angle	a4		
ïlt-down angle	a5	105 °	105 °
Overall weight	11.1	13680 kg	30159 lb
orks length / width / section	l/e/s	1200 mm x 125 mm x 15 mm	47 in x 5 in x 0.59 in
/heels			
ires type		Pneumatic	Pneumatic
Standard tires		405/70-20	405/70-20
rive wheels (front / rear)		2/2	2/2
teering mode		2 wheel steer, 4 wheel steer, Crab mode	2 wheel steer, 4 wheel steer, Crab mode
tabilisers			
Stabs Type		Wing Type	Wing Type
Controls with stabs		Stabs Commands Individual or Simultaneous	Stabs Commands Individual or Simultaneou
ingine			
ngine brand		Perkins	Perkins
ngine norm		Stage IIIA	Stage IIIA
ngine model		1104D-44T	1104D-44T
C. Engine power rating / Power / Engine rotation		101 Hp / 74.50 kW @ 1200 rpm	101 Hp / 74.50 kW @ 1200 rpm
Max. torque		392 Nm	289 ft/lbs
lumber of cylinders - Capacity of cylinders		3400 - 4400 cm³	3400 - 269 in ³
njection		engine Injection direct	engine Injection direct
ngine cooling system		Water	Water
Electric circuit			
Battery voltage		12 V	12 V
2V Battery capacity		120 Ah	120 Ah
ransmission			
ransmission type		Hydrostatic	Hydrostatic
lumber of gears (forward / reverse)		2 / 2	2/2
Max. travel speed		32 km/h	20 mph
rawbar pull		8600 daN	8600 daN
Parking brake		Automatic Negative Hand-brake	Automatic Negative Hand-brake
Service brake		Hydraulic	Hydraulic
lydraulics			
lydraulic pump type		Gear pump	Gear pump
lydraulic flow		115 l/min	30 US gpm
lydraulic Pressure		270 bar	3916 PSI
lydraulic tank capacity		8.50 I	2 US gal
ank capacities			
ngine oil		8.50 l	2 US gal
lydraulic oil		150 l	40 US gal
uel tank		130 l	34 US gal
oise and vibration			
oise at driving position (LpA)		79.70 dB	79.70 dB
loise to environment (LwA)		104 dB	104 dB
fibration to whole hand/arm		< 2.50 m/s²	< 2.50 m/s ²
/iscellaneous			
Steering wheels (front / rear)		2/2	2/2
Controls		2 Joysticks	2 Joysticks
Safety cab homologation		ROPS - FOPS level 2 cab	ROPS - FOPS level 2 cab
,		Standard	Standard

MRT-X 1840 Easy 400° - Dimensional drawing





b7 h17 m5



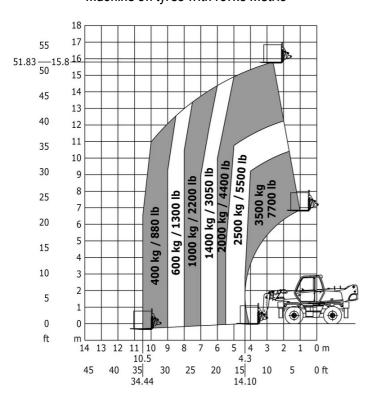
Other data		
Length of frame		
Wheelbase		
Ground clearance		
Counterweight offset (turret at 90°)		
Tilt-up angle		
Tilt-down angle		
Overall length at stabilisers		
Outer turning radius (with forks)		
Overall width with stabilisers extended		
Overall height		
Ground clearance under front tires on stabilizers		

Metric
4.35 m
2.32 m
0.34 m
2.49 m
12 °
105 °
4.30 m
5.24 m
3.98 m
2.97 m
0.16 m

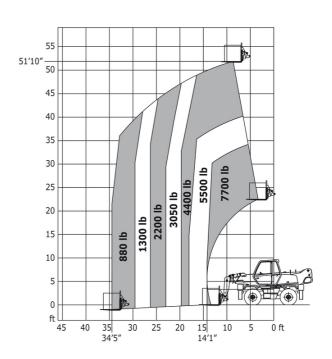
mpena	
14 ft 3 in	
7 ft 7 in	
1 ft 1 in	
8 ft 2 in	
12 °	
105°	
14 ft 1 in	
17 ft 2 in	
13 ft 1 in	
9 ft 9 in	
6 in	

MRT-X 1840 Easy 400° - Load chart

Machine on tyres with forks Metric

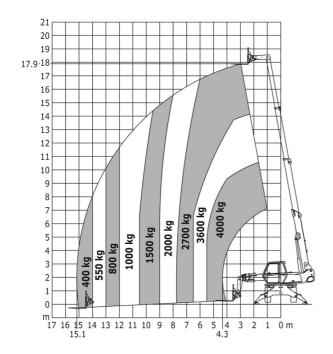


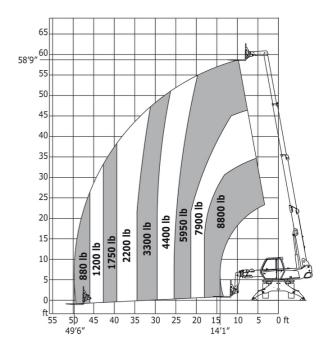
Machine on tyres with forks Imperial



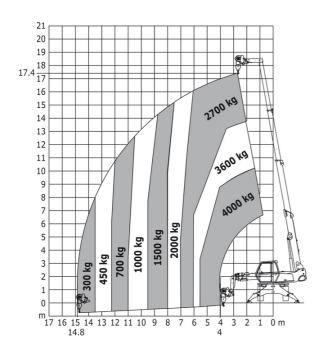
Machine on lowered stabilisers with forks Metric

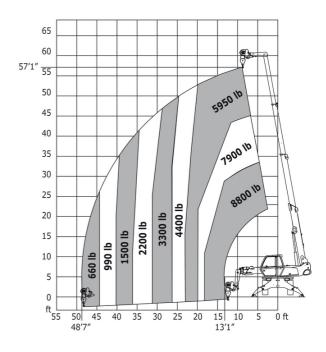
Machine on lowered stabilisers with forks Imperial





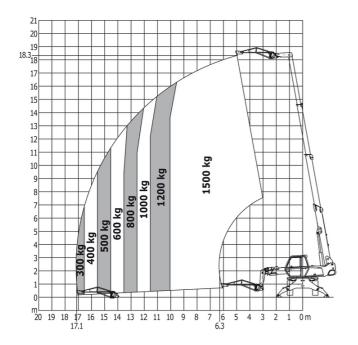
Machine on lowered stabilisers with winch 5000 kg Metric Machine on lowered stabilisers with winch 5000 kg Imperial






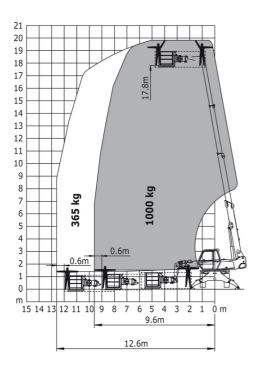
Machine on lowered stabilisers with 1500 kg jib Metric

Machine on lowered stabilisers with 1500 kg jib Imperial





Machine on lowered stabilisers with 1000 kg platform Metric







Head Office

B.P. 249 - 430 rue de l'Aubinière 44150 Ancenis Cedex - France Tel: +33 (0)2 40 09 10 11 - Fax: +33 (0)2 40 09 10 97 www.manitou.com



This publication provides a description of the configuration versions and options for Manitou products, which may differ for equipment. The equipment presented in this brochure may be part of a series, as an option, or it may not be available, depending on the versions. Manitou reserves the right, at any time and without notice, to amend the specifications described and represented. The specifications provided do not bind the manufacturer. For more details, please contact your Manitou agent. This is not a contractually binding document. The presentation of the products is not contractually binding. List of specifications non-exhaustive. The logos as well as the visual identity of the company are owned by Manitou and cannot be used without authorisation. All rights reserved. The photos and diagrams contained in this brochure are only provided for consultation and information purposes.

MANITOU BF SA - Limited company with board of directors - Share capital: 39,668,399 euros - 857 802 508 RCS Nantes