Technical sheet:

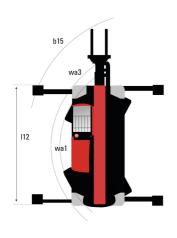
MRT 2145 EASY T4 S2 360°

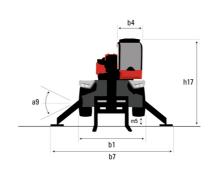


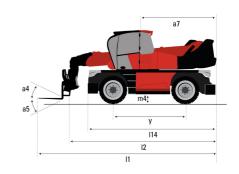


| | | | • Created on July 3, 2025 at 8:40 PM |
|--|-----------|---|---|
| Capacities | | Metric | Imperial |
| Max. capacity | | 4500 kg | 9921 lb |
| Max. lifting height | | 20.60 m | 67 ft 7 in |
| Maximum outreach | | 17.90 m | 58 ft 9 in |
| Weight and dimensions | | | |
| Overall length (with forks) | l1 | 7.79 m | 25 ft 7 in |
| ength to face of forks | 12 | 6.59 m | 21 ft 7 in |
| Overall width | b1 | 2.50 m | 8 ft 2 in |
| Overall height | h17 | 3.02 m | 9 ft 11 in |
| Overall cab width | b4 | 0.95 m | 3 ft 1 in |
| luter frame turning radius | Wa3 | 4.62 m | 15 ft 2 in |
| round clearance | m4 | 0.32 m | 1 ft 1 in |
| /heelbase | у | 2.73 m | 8 ft 11 in |
| ilt-up angle | a4 | 10 ° | 10 ° |
| ilt-down angle | a5 | 107 ° | 107 ° |
| urret rotation | | 400 ° | 400 ° |
| verall weight | | 14530 kg | 32033 lb |
| orks length / width / section | I / e / s | 1200 mm x 125 mm x 50 mm | 47 in x 5 in x 2 in |
| /heels | | | |
| andard tires | | 18-19,5 | 18-19,5 |
| rive wheels (front / rear) | | 2/2 | 2/2 |
| teering mode | | 2 wheel steer, 4 wheel steer, Crab mode | 2 wheel steer, 4 wheel steer, Crab mode |
| tabilisers | | | |
| tabilizers Type | | Wing Type | Wing Type |
| ontrols with stabs | | Stabs Commands Individual or Simultaneous | Stabs Commands Individual or Simultaneou |
| ngine | | | |
| ngine brand | | Perkins | Perkins |
| ngine norm | | Stage IIIB, Tier 4 final | Stage IIIB, Tier 4 final |
| ngine model | | 854F-E34TA | 854F-E34TA |
| C. Engine power rating / Power / Engine rotation | | 74 Hp / 55 kW @ 1200 rpm | 74 Hp / 55 kW @ 1200 rpm |
| fax. torque | | 424 Nm | 313 ft/lbs |
| umber of cylinders - Capacity of cylinders | | 4 - 3400 cm ³ | 4 - 207 in³ |
| njection | | engine Injection direct | engine Injection direct |
| ngine cooling system | | Water | Water |
| lectric circuit | | Hate. | Trute. |
| lattery voltage | | 12 V | 12 V |
| 2V Battery capacity | | 180 Ah | 180 Ah |
| ransmission | | 1867/11 | 1007111 |
| ransmission type | | Hydrostatic | Hydrostatic |
| umber of gears (forward / reverse) | | 2 / 2 | 2 / 2 |
| lax. travel speed | | 37 km/h | 27 Z 23 mph |
| rawbar pull | | 7900 daN | 7900 daN |
| arking brake | | Automatic Negative Hand-brake | Automatic Negative Hand-brake |
| ervice brake | | Automatic Negative Hand-brake Hydraulic | Automatic Negative Hand-brake Hydraulic |
| | | riyaladiic | Trydiadiic |
| ydraulics | | Coorminan | Coorning |
| ydraulic pump type | | Gear pump | Gear pump |
| ydraulic flow | | 115 l/min | 30 US gpm |
| ydraulic Pressure | | 270 bar | 3916 PSI |
| ydraulic tank capacity | | 150 l | 40 US gal |
| ank capacities | | 0.50 | 2112 |
| ngine oil | | 8.50 | 2 US gal |
| uel tank | | 130 l | 34 US gal |
| oise and vibration | | | |
| oise at driving position (LpA) | | 79.70 dB | 79.70 dB |
| oise to environment (LwA) | | 105 dB | 105 dB |
| ibration on hands/arms | | < 2.50 m/s ² | < 2.50 m/s² |
| iscellaneous | | | |
| | | 2/2 | 2/2 |
| teering wheels (front / rear) | | | |
| discellaneous teering wheels (front / rear) controls tab certification | | 2 / 2 2 Joysticks Cabin ROPS - FOPS level 2 | 2 / 2 2 Joysticks Cabin ROPS - FOPS level 2 |

MRT 2145 Easy T4 S2 360° - Dimensional drawing



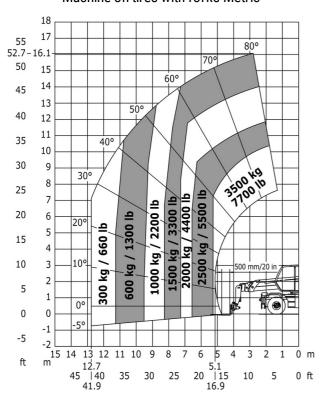




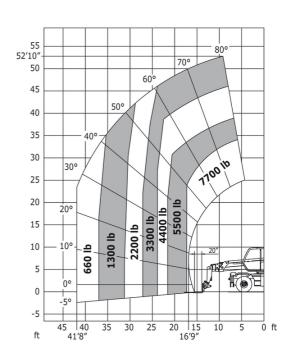
| Other data | | Metric | Imperial |
|---|-----|--------|------------|
| Length of frame | l14 | 4.71 m | 15 ft 5 in |
| Wheelbase | у | 2.73 m | 8 ft 11 in |
| Ground clearance | m4 | 0.32 m | 1 ft 1 in |
| Counterweight offset (turret at 90Ű) | a7 | 2.70 m | 8 ft 10 in |
| Tilt-up angle | a4 | 10 ° | 10 ° |
| Tilt-down angle | a5 | 107 ° | 107 ° |
| Overall length at stabilisers | l12 | 4.71 m | 15 ft 5 in |
| Outer frame turning radius | Wa3 | 4.62 m | 15 ft 2 in |
| Outer turning radius (with forks) | b15 | 6.10 m | 20 ft |
| Overall width with stabilisers extended | b7 | 4.98 m | 16 ft 4 in |
| Overall height | h17 | 3.02 m | 9 ft 11 in |
| Ground clearance under front tires on stabilizers | m5 | 0.22 m | 9 in |

MRT 2145 Easy T4 S2 360° - Load chart

Machine on tires with forks Metric

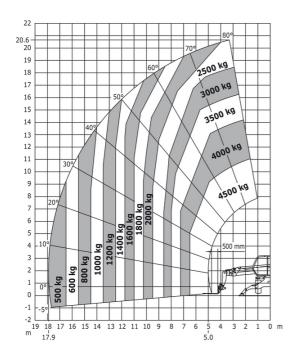


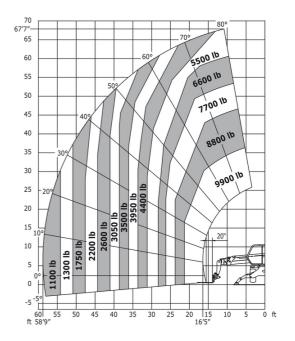
Machine on tires with forks Imperial



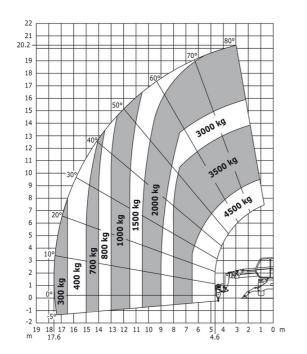
Machine on lowered stabilisers with forks Metric

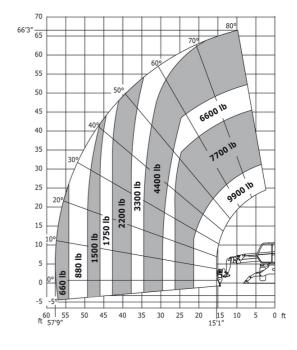
Machine on lowered stabilisers with forks Imperial





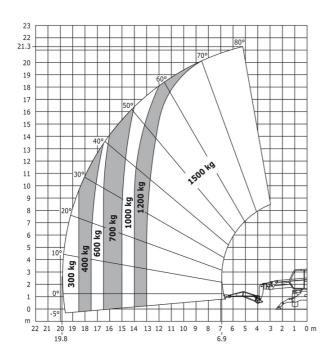
Machine on lowered stabilisers with winch 5000 kg Metric Machine on lowered stabilisers with winch 5000 kg Imperial

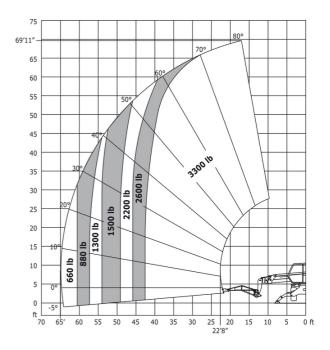




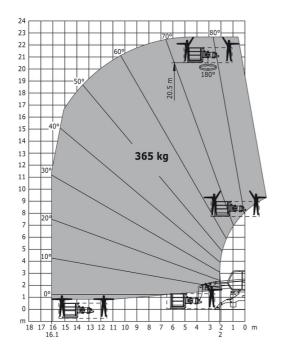
Machine on lowered stabilisers with 1500 kg jib Metric

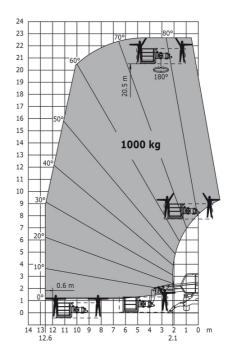
Machine on lowered stabilisers with 1500 kg jib Imperial





Machine on lowered stabilisers with 365 kg platform Metric Machine on lowered stabilisers with 1000 kg platform Metric









Head Office

B.P. 249 - 430 rue de l'Aubinière 44150 Ancenis Cedex - France Tel: +33 (0)2 40 09 10 11 - Fax: +33 (0)2 40 09 10 97 www.manitou.com



This publication provides a description of the configuration versions and options for Manitou products, which may differ for equipment. The equipment presented in this brochure may be part of a series, as an option, or it may not be available, depending on the versions. Manitou reserves the right, at any time and without notice, to amend the specifications described and represented. The specifications provided do not bind the manufacturer. For more details, please contact your Manitou agent. This is not a contractually binding document. The presentation of the products is not contractually binding. List of specifications non-exhaustive. The logos as well as the visual identity of the company are owned by Manitou and cannot be used without authorisation. All rights reserved. The photos and diagrams contained in this brochure are only provided for consultation and information purposes.

MANITOU BF SA - Limited company with board of directors - Share capital: 39,668,399 euros - 857 802 508 RCS Nantes