Technical sheet :

MRT 2145 EASY T4 S2 400°

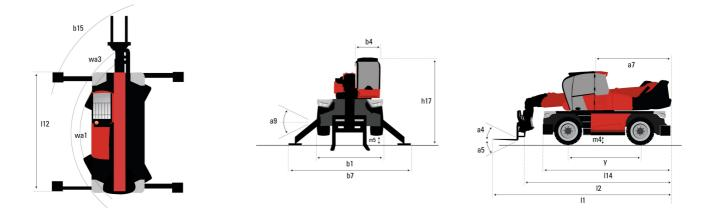




MRT 2145 EASY T4 S2 400° Created on July 3, 2025 at 7:43 PM UTC

Capacities		Metric	Imperial
Nax. capacity		4500 kg	9921 lb
fax. lifting height		20.60 m	67 ft 7 in
Aaximum outreach		17.91 m	58 ft 9 in
Weight and dimensions			
)verall length (with forks)	1	7.79 m	25 ft 7 in
ength to face of forks	12	6.59 m	21 ft 7 in
verall width	b1	2.50 m	8 ft 2 in
verall height	h17	3.02 m	9 ft 11 in
overall cab width	b4	0.95 m	3 ft 1 in
Duter frame turning radius	Wa3	4.62 m	15 ft 2 in
Fround clearance	m4	0.32 m	1 ft 1 in
/heelbase	у	2.73 m	8 ft 11 in
ïlt-up angle	a4	10 °	10 °
ilt-down angle	a5	107 °	107 °
urret rotation		400 °	400 °
)verall weight		14530 kg	32033 lb
orks length / width / section	l/e/s	1200 mm x 125 mm x 50 mm	47 in x 5 in x 2 in
/heels	., ., .		
tandard tires		18-19,5	18-19,5
rive wheels (front / rear)		2 / 2	2/2
teering mode		2 wheel steer, 4 wheel steer, Crab mode	2 wheel steer, 4 wheel steer, Crab mode
tabilisers		2 wheel steel, 4 wheel steel, Glab mode	2 wheel steel, 4 wheel steel, clab mode
Stabilizers Type		Wing Type	Wing Type
Controls with stabs		Stabs Commands Individual or Simultaneous	Stabs Commands Individual or Simultaneous
ingine		Stabs Commands individual of Simulaneous	
ngine brand		Perkins	Perkins
-			
ngine norm		Stage IIIB, Tier 4 final	Stage IIIB, Tier 4 final
ingine model		854F-E34TA	854F-E34TA
C. Engine power rating / Power / Engine rotation		74 Hp / 55 kW @ 1200 rpm	74 Hp / 55 kW @ 1200 rpm
Aax. torque		424 Nm	313 ft/lbs
Number of cylinders - Capacity of cylinders		4 - 3400 cm ³	4 - 207 in ³
njection		engine Injection direct	engine Injection direct
ngine cooling system		Water	Water
lectric circuit			
Battery voltage		12 V	12 V
2V Battery capacity		180 Ah	180 Ah
ransmission			
ransmission type		Hydrostatic	Hydrostatic
lumber of gears (forward / reverse)		2/2	2 / 2
fax. travel speed		37 km/h	23 mph
rawbar pull		7900 daN	7900 daN
Parking brake		Automatic Negative Hand-brake	Automatic Negative Hand-brake
ervice brake		Hydraulic	Hydraulic
lydraulics			
łydraulic pump type		Gear pump	Gear pump
lydraulic flow		115 l/min	30 US gpm
łydraulic Pressure		270 bar	3916 PSI
lydraulic tank capacity		8.50 l	2 US gal
ank capacities			
ingine oil		8.50 I	2 US gal
uel tank		130 l	34 US gal
oise and vibration			
oise at driving position (LpA)		79.70 dB	79.70 dB
oise to environment (LwA)		105 dB	105 dB
'ibration on hands/arms		< 2.50 m/s²	< 2.50 m/s²
<i>l</i> iscellaneous			
Steering wheels (front / rear)		2/2	2/2
Controls		2 Joysticks	2 Joysticks
ab certification		Cabin ROPS - FOPS level 2	Cabin ROPS - FOPS level 2
Attachment recognition system (E-Reco)		Standard	Standard

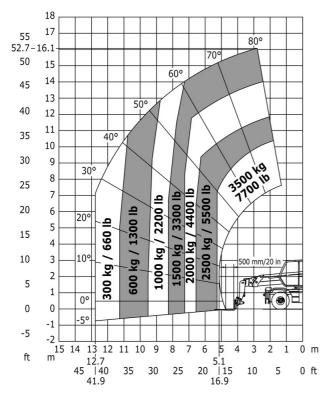
MRT 2145 Easy T4 S2 400° - Dimensional drawing



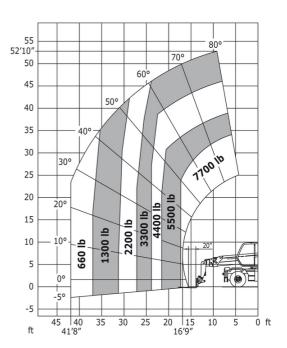
Other data		Metric	Imperial
Length of frame	114	4.71 m	15 ft 5 in
Wheelbase	У	2.73 m	8 ft 11 in
Ground clearance	m4	0.32 m	1 ft 1 in
Counterweight offset (turret at 90°)	а7	2.70 m	8 ft 10 in
Tilt-up angle	a4	10 °	10 °
Tilt-down angle	a5	107 °	107 °
Overall length at stabilisers	l12	4.71 m	15 ft 5 in
Outer frame turning radius	Wa3	4.62 m	15 ft 2 in
Outer turning radius (with forks)	b15	6.10 m	20 ft
Overall width with stabilisers extended	b7	4.98 m	16 ft 4 in
Overall height	h17	3.02 m	9 ft 11 in
Ground clearance under front tires on stabilizers	m5	0.22 m	9 in

MRT 2145 Easy T4 S2 400° - Load chart

Machine on tires with forks Metric

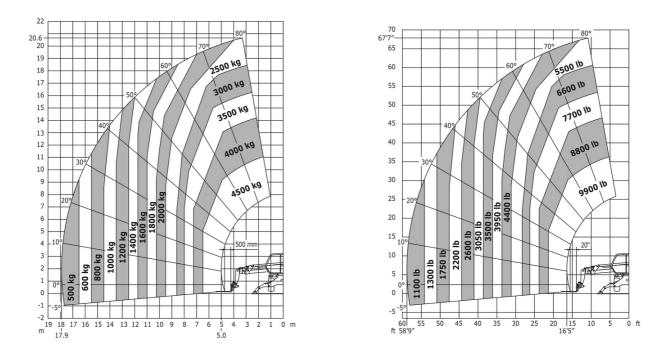


Machine on tires with forks Imperial

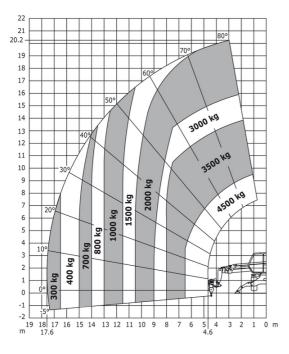


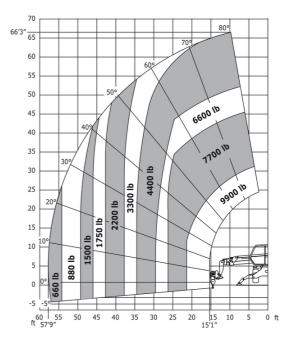
Machine on lowered stabilisers with forks Metric

Machine on lowered stabilisers with forks Imperial



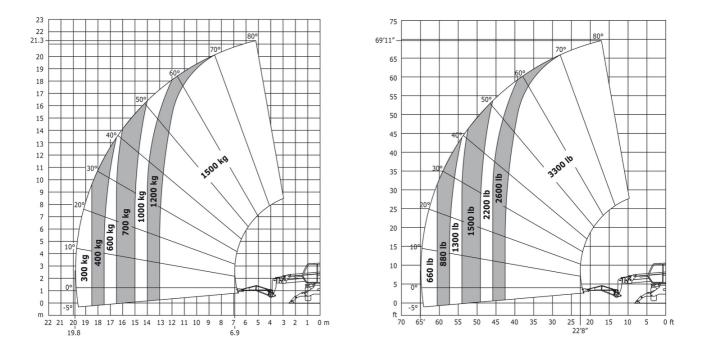
Machine on lowered stabilisers with winch 5000 kg Metric Machine on lowered stabilisers with winch 5000 kg Imperial



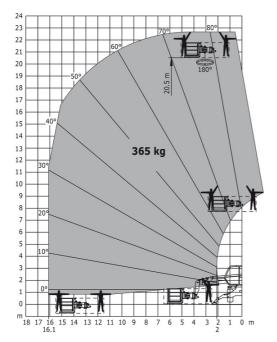


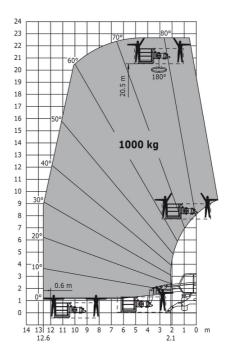
Machine on lowered stabilisers with 1500 kg jib Metric

Machine on lowered stabilisers with 1500 kg jib Imperial



Machine on lowered stabilisers with 365 kg platform Metric Machine on lowered stabilisers with 1000 kg platform Metric







Head Office B.P. 249 - 430 rue de l'Aubinière 44150 Ancenis Cedex - France Tel: +33 (0)2 40 09 10 11 - Fax: +33 (0)2 40 09 10 97 www.manitou.com



This publication provides a description of the configuration versions and options for Manitou products, which may differ for equipment. The equipment presented in this brochure may be part of a series, as an option, or it may not be available, depending on the versions. Manitou reserves the right, at any time and without notice, to amend the specifications described and represented. The specifications provided do not bind the manufacturer. For more details, please contact your Manitou agent. This is not a contractually binding document. The presentation of the products is not contractually binding. List of specifications non-exhaustive. The logos as well as the visual identity of the company are owned by Manitou and cannot be used without authorisation. All rights reserved. The photos and diagrams contained in this brochure are only provided for consultation and information purposes.

MANITOU BF SA - Limited company with board of directors - Share capital: 39,668,399 euros - 857 802 508 RCS Nantes