Technical sheet:

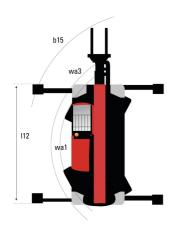
## MRT-X 2145 EASY 400°

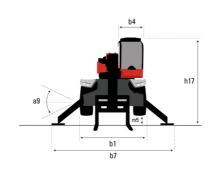


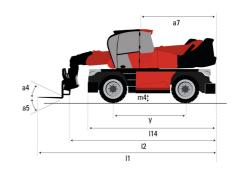


			Created on April 19, 2024 at 7:27:53 PM
Capacities		Metric	Imperial
fax. capacity		4500 kg	9921 lb
fax. lifting height		20.60 m	67 ft 7 in
Max. outreach		17.90 m	58 ft 9 in
Veight and dimensions			
Overall length (with forks)	l1	6.59 m	21 ft 7 in
ength to face of forks	12	6.59 m	21 ft 7 in
Overall width	b1	2.50 m	8 ft 2 in
Overall height	h17	3.02 m	9 ft 11 in
Overall cab width	b4	0.95 m	3 ft 1 in
Outer frame turning radius	Wa3	3.60 m	11 ft 10 in
round clearance	m4	0.32 m	1 ft 1 in
Vheelbase	у	2.73 m	8 ft 11 in
rame leveling longitudinal +/-		0 °	0 °
ilt-up angle	a4	10 °	10 °
ilt-down angle	a5	107 °	107 °
verall weight		14530 kg	32033 lb
orks length / width / section	l/e/s	1200 mm x 125 mm x 15 mm	47 in x 5 in x 0.59 in
/heels			
ires type		Pneumatic	Pneumatic
Standard tires		18-19,5	18-19,5
rive wheels (front / rear)		2 / 2	2 / 2
Stabilisers			
tabs Type		Wing Type	Wing Type
Controls with stabs		Stabs Commands Individual or Simultaneous	Stabs Commands Individual or Simultaneou
ingine			
ngine brand		Perkins	Perkins
ngine norm		Stage IIIA	Stage IIIA
ngine model		1104D-44T	1104D-44T
.C. Engine power rating / Power / Engine rotation		101 Hp / 74.50 kW @ 1200 rpm	101 Hp / 74.50 kW @ 1200 rpm
Max. torque		392 Nm	289 ft/lbs
Number of cylinders - Capacity of cylinders		3400 - 4400 cm³	3400 - 269 in³
njection		engine Injection direct	engine Injection direct
ngine cooling system		Water	Water
Electric circuit			
Battery voltage		12 V	12 V
2V Battery capacity		120 Ah	120 Ah
Transmission			
ransmission type		Hydrostatic	Hydrostatic
lumber of gears (forward / reverse)		2 / 2	2/2
Max. travel speed		37 km/h	23 mph
Orawbar pull		7900 daN	7900 daN
Parking brake		Automatic Negative Hand-brake	Automatic Negative Hand-brake
ervice brake		Hydraulic	Hydraulic
lydraulics		0	0
lydraulic pump type		Gear pump	Gear pump
lydraulic flow		115 I/min	30 US gpm
Hydraulic Pressure		270 bar	3916 PSI
lydraulic tank capacity		150 l	40 US gal
Tank capacities		150 l	40 110 mal
ingine oil			40 US gal
lydraulic oil		150 l	40 US gal
uel tank		130 l	34 US gal
loise and vibration		70 70 JD	70.70 40
loise at driving position (LpA)		79.70 dB	79.70 dB
loise to environment (LwA)		104 dB	104 dB
ibration to whole hand/arm		< 2.50 m/s²	< 2.50 m/s²
Miscellaneous		0/2	2.12
teering wheels (front / rear)		2/2	2 / 2
Controls		2 Joysticks	2 Joysticks
Safety cab homologation		ROPS - FOPS level 2 cab	ROPS - FOPS level 2 cab

### MRT-X 2145 Easy 400° - Dimensional drawing



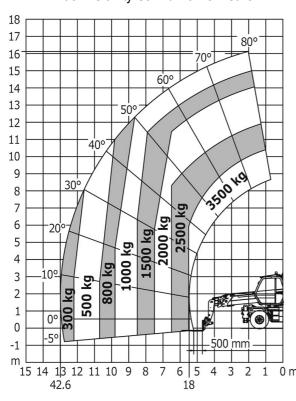




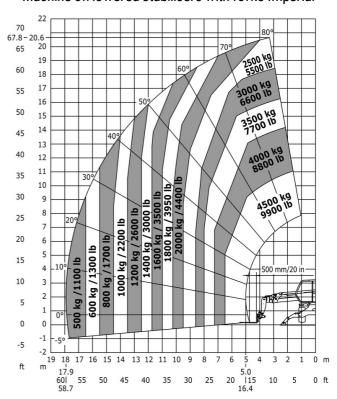
Other data		Metric	Imperial
Length of frame	l14	4.35 m	14 ft 3 in
Wheelbase	у	2.73 m	8 ft 11 in
Ground clearance	m4	0.32 m	1 ft 1 in
Counterweight offset (turret at 90°)	a7	2.70 m	8 ft 10 in
Tilt-up angle	a4	10 °	10 °
Tilt-down angle	a5	107 °	107°
Overall length at stabilisers	l12	4.35 m	14 ft 3 in
Outer frame turning radius	Wa3	3.60 m	11 ft 10 in
Outer turning radius (with forks)	b15	5.52 m	18 ft 1 in
Overall width with stabilisers extended	b7	4.98 m	16 ft 4 in
Overall height	h17	3.02 m	9 ft 11 in
Frame leveling corrector	a9	+/- 0 °	+/- 0 °

#### MRT-X 2145 Easy 400° - Load chart

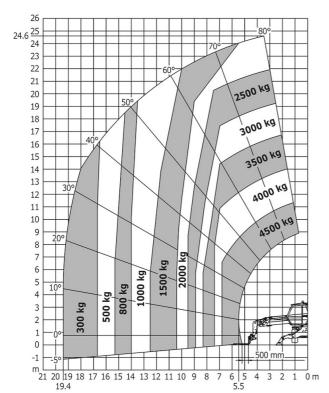
#### Machine on tyres with forks Metric



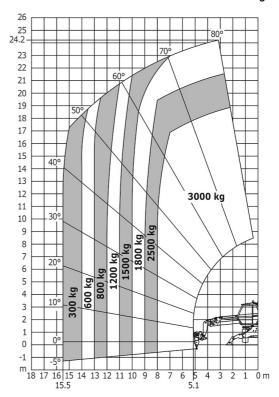
#### Machine on lowered stabilisers with forks Imperial



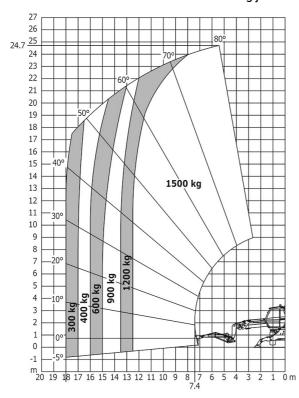
#### Machine on lowered stabilisers with forks Metric



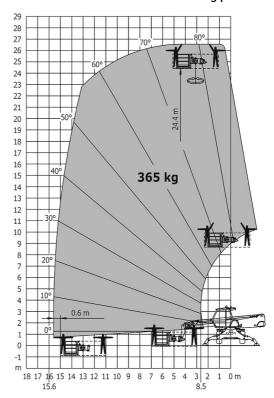
#### Machine on lowered stabilisers with winch 3000 kg Metric



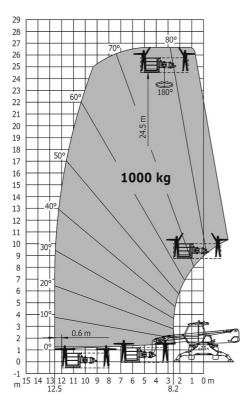
#### Machine on lowered stabilisers with 1500 kg jib Metric



#### Machine on lowered stabilisers with 365 kg platform Metric



# Machine on lowered stabilisers with 1000 kg platform Metric







#### **Head Office**

B.P. 249 - 430 rue de l'Aubinière 44150 Ancenis Cedex - France Tel: +33 (0)2 40 09 10 11 - Fax: +33 (0)2 40 09 10 97 www.manitou.com



This publication provides a description of the configuration versions and options for Manitou products, which may differ for equipment. The equipment presented in this brochure may be part of a series, as an option, or it may not be available, depending on the versions. Manitou reserves the right, at any time and without notice, to amend the specifications described and represented. The specifications provided do not bind the manufacturer. For more details, please contact your Manitou agent. This is not a contractually binding document. The presentation of the products is not contractually binding. List of specifications non-exhaustive. The logos as well as the visual identity of the company are owned by Manitou and cannot be used without authorisation. All rights reserved. The photos and diagrams contained in this brochure are only provided for consultation and information purposes.

MANITOU BF SA - Limited company with board of directors - Share capital: 39,668,399 euros - 857 802 508 RCS Nantes