Technical sheet :

# MRT 2545 EASY T4 S2 400°

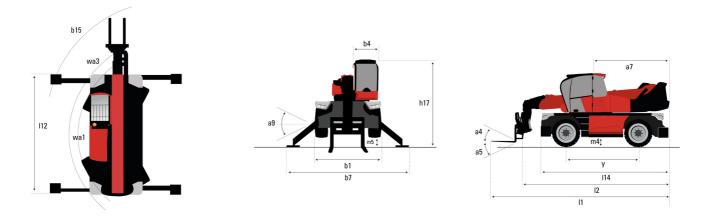




#### MRT 2545 EASY T4 S2 400° Created on April 24, 2024 at 11:48:05 AM UTC

Capacities		Metric	Imperial
Max. capacity		4500 kg	9921 lb
Max. lifting height		24.70 m	81 ft
Max. outreach		19.40 m	63 ft 8 in
Weight and dimensions			
Dverall length (with forks)	11	8.26 m	27 ft 1 in
ength to face of forks	12	7.06 m	23 ft 2 in
Overall width	b1	2.50 m	8 ft 2 in
Dverall height	h17	3.02 m	9 ft 11 in
Overall cab width	b4	0.95 m	3 ft 1 in
Duter frame turning radius	Wa3	4.62 m	15 ft 2 in
Ground clearance	m4	0.32 m	1 ft 1 in
Vheelbase	у	2.73 m	8 ft 11 in
ïlt-up angle	a4	10 °	10 °
ïlt-down angle	a4 a5	107 °	107 °
	dJ	15540 kg	34260 lb
)verall weight		1200 mm x 125 mm x 150 mm	47 in x 5 in x 6 in
orks length / width / section Vheels	l/e/s		47 11 x 5 11 x 6 11
		10.10.5	10.10.5
tandard tires		18-19,5	18-19,5
rive wheels (front / rear)		2/2	2 / 2
teering mode		2 wheel steer, 4 wheel steer, Crab mode	2 wheel steer, 4 wheel steer, Crab mode
tabilisers			
tabs Type		Wing Type	Wing Type
controls with stabs		Stabs Commands Individual or Simultaneous	Stabs Commands Individual or Simultaneous
ngine			
ngine brand		Perkins	Perkins
ngine norm		Stage IIIB / Tier 4 final	Stage IIIB / Tier 4 final
ngine model		854F-E34TA	854F-E34TA
C. Engine power rating / Power / Engine rotation		74 Hp / 55 kW @ 1200 rpm	74 Hp / 55 kW @ 1200 rpm
fax. torque		424 Nm	313 ft/lbs
lumber of cylinders - Capacity of cylinders		4 - 3400 cm <sup>3</sup>	4 - 207 in <sup>3</sup>
njection		engine Injection direct	engine Injection direct
ngine cooling system		Water	Water
Electric circuit			
lattery voltage		12 V	12 V
2V Battery capacity		120 Ah	120 Ah
ransmission			
ransmission type		Hydrostatic	Hydrostatic
lumber of gears (forward / reverse)		2 / 2	2 / 2
lax. travel speed		24.90 km/h	15 mph
rawbar pull		7900 daN	7900 daN
Parking brake		Automatic Negative Hand-brake	Automatic Negative Hand-brake
ervice brake		Hydraulic	Hydraulic
lydraulics			
lydraulic pump type		Gear pump	Gear pump
lydraulic flow		115 l/min	30 US gpm
lydraulic Pressure		270 bar	3916 PSI
lydraulic tank capacity		150 l	40 US gal
ank capacities			
ingine oil		8.50	2 US gal
lydraulic oil		150 I	40 US gal
uel tank		130 I	34 US gal
loise and vibration			
loise at driving position (LpA)		79.70 dB	79.70 dB
loise to environment (LwA)		105 dB	105 dB
ibration to whole hand/arm		< 2.50 m/s <sup>2</sup>	< 2.50 m/s <sup>2</sup>
liscellaneous			2.00
Steering wheels (front / rear)		2 / 2	2/2
Controls		2 Joysticks	2 Joysticks
Safety cab homologation		ROPS - FOPS level 2 cab	ROPS - FOPS level 2 cab
Attachment recognition system (E-Reco)		Standard	Standard

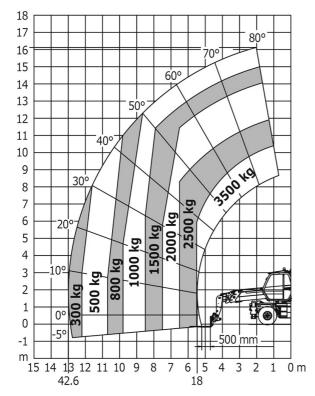
## MRT 2545 Easy T4 S2 400° - Dimensional drawing



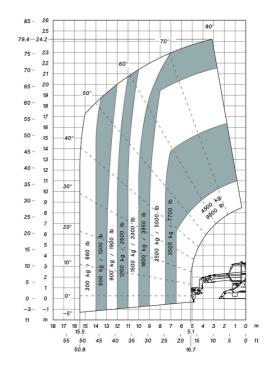
Other data		Metric	Imperial
Length of frame	114	4.71 m	15 ft 5 in
Wheelbase	у	2.73 m	8 ft 11 in
Ground clearance	m4	0.32 m	1 ft 1 in
Counterweight offset (turret at 90°)	а7	3.03 m	9 ft 11 in
Tilt-up angle	a4	10 °	10 °
Tilt-down angle	a5	107 °	107 °
Overall length at stabilisers	l12	4.71 m	15 ft 5 in
Outer frame turning radius	Wa3	4.62 m	15 ft 2 in
Outer turning radius (with forks)	b15	6.80 m	22 ft 4 in
Overall width with stabilisers extended	b7	4.98 m	16 ft 4 in
Overall height	h17	3.02 m	9 ft 11 in
Frame leveling corrector	a9	+/- 8 °	+/- 8 °
Ground clearance under front tires on stabilizers	m5	0.22 m	9 in

## MRT 2545 Easy T4 S2 400° - Load chart

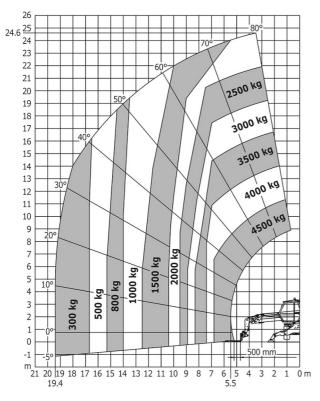
### Machine on tyres with forks Metric



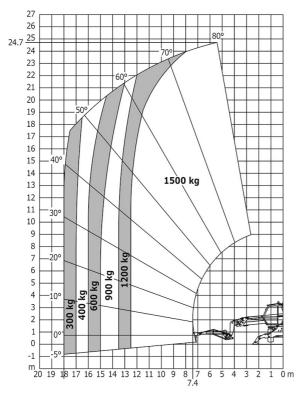
### Machine on lowered stabilisers with winch 5000 kg Imperial



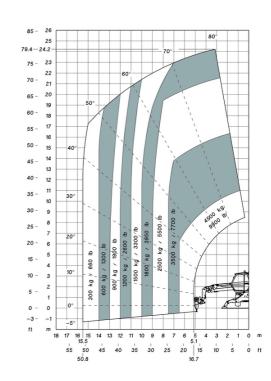
#### Machine on lowered stabilisers with forks Metric



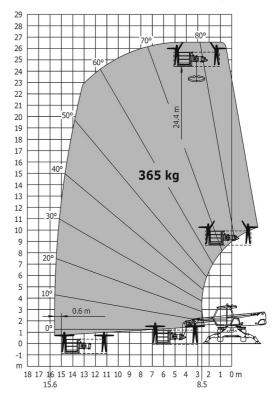
Machine on lowered stabilisers with 1500 kg jib Metric



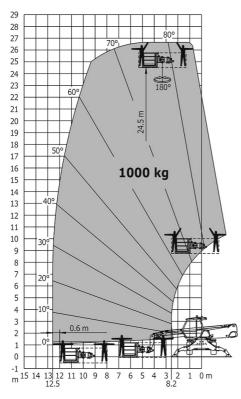
Machine on lowered stabilisers with winch 5000 kg Metric



Machine on lowered stabilisers with 365 kg platform Metric



Machine on lowered stabilisers with 1000 kg platform Metric







Head Office B.P. 249 - 430 rue de l'Aubinière 44150 Ancenis Cedex - France Tel: +33 (0)2 40 09 10 11 - Fax: +33 (0)2 40 09 10 97 www.manitou.com



This publication provides a description of the configuration versions and options for Manitou products, which may differ for equipment. The equipment presented in this brochure may be part of a series, as an option, or it may not be available, depending on the versions. Manitou reserves the right, at any time and without notice, to amend the specifications described and represented. The specifications provided do not bind the manufacturer. For more details, please contact your Manitou agent. This is not a contractually binding document. The presentation of the products is not contractually binding. List of specifications non-exhaustive. The logos as well as the visual identity of the company are owned by Manitou and cannot be used without authorisation. All rights reserved. The photos and diagrams contained in this brochure are only provided for consultation and information purposes.

MANITOU BF SA - Limited company with board of directors - Share capital: 39,668,399 euros - 857 802 508 RCS Nantes