Technical sheet:

MAN'GO 33



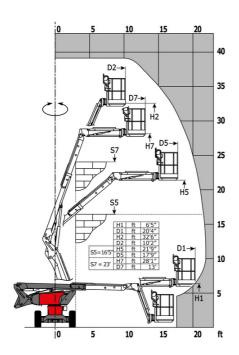


		MAR GO 33 (reated on April 26, 2024 at 3.09.50 PM
Capacities		Metric	Imperial
Working height	h21	11.91 m	39 ft 1 in
Floor height (access)	h20	0.40 m	1 ft 4 in
Platform height	h7	9.90 m	32 ft 6 in
Max. outreach		6.69 m	21 ft 11 in
Overhang		4.80 m	15 ft 9 in
Pendular arm rotation (top / bottom)		+64 ° / -70 °	+64 ° / -70 °
Platform capacity	Q	227 kg	500 lb
urret rotation		350 °	350 °
Platform rotation (right / left)		70 ° / 66 °	70 ° / 66 °
Number of people (indoor / outdoor)		2/2	2/2
Weight and dimensions			
Platform weight*		4150 kg	9149 lb
Platform dimensions (length x width)	lp / ep	1.50 m x 0.98 m	4 ft 11 in x 3 ft 3 in
Overall length	I1	5.50 m	18 ft 1 in
Overall width	b1	1.80 m	5 ft 11 in
verall height	h17	2.01 m	6 ft 7 in
verall length (stowed)	19	4.50 m	14 ft 9 in
verall height (stowed)	h18	2.49 m	8 ft 2 in
ib length	I13	1.46 m	4 ft 9 in
Counterweight Oversize / Reach	110	0.19 m	7 in
xternal turning radius	Wa3	4.11 m	13 ft 6 in
round clearance at centre of wheelbase	m2	0.32 m	1 ft 1 in
/heelbase	у	2 m	6 ft 7 in
Performances	y	2 111	0117 111
Prive speed - stowed		5.20 km/h	3 mph
Drive speed - raised		1 km/h	0.62 mph
Gradeability		45 %	45 %
•		45 % 4 °	45 % 4 °
Permissible leveling		4	4
Vheels		Owner Fleetie Oelid Ovekier	Over an Floration Online Overhion
ïres type		Super Elastic Solid Cushion	Super Elastic Solid Cushion
standard tires		28 x 10 in / 720 x 240 mm	28 x 10 in / 720 x 240 mm
rive wheels (front / rear)		2/2	2/2
teering wheels (front / rear)		2 / 0	2/0
traking wheels (front / rear)		2 / 2	2/2
Ingine/Battery			
ingine brand / model		Kubota - D1105-E4B	Kubota - D1105-E4B
ingine norm		Interim Tier 4, Stage IIIA, Stage V	Interim Tier 4, Stage IIIA, Stage V
C. Engine power rating / Power		24.80 Hp / 18.50 kW	24.80 Hp / 18.50 kW
Miscellaneous			
round Pressure		15 dan/cm2	218 PSI
ydraulic Pressure		400 bar	5802 PSI
lydraulic tank capacity		60 I	16 US gal
uel tank		53 I	14 US gal
ibration on hands/arms		< 0.76 m/s²	< 0.76 m/s²
aily consumption **		4.40	1 US gal
Standards compliance			
This machine is in compliance with:		ANSI A92.20-2018 CSA B354.6 ICES-002-Issue 6 Standard Canadian EMC	ANSI A92.20-2018 CSA B354.6 ICES-002-Issue Standard Canadian EMC

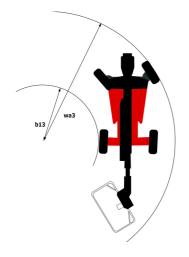
^{*}Varies according to options and standards of the country to which the machine is delivered ** According to "REDUCE cycle" $\,$

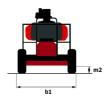
MAN'GO 33 - Load chart

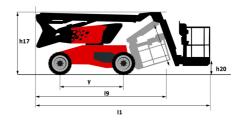
Load Chart for MEWP (Imperial)



MAN'GO 33 - Dimensional drawing







Equipment

110 V American plug with differential circuit breaker 3 Simultaneous movements Audible alarm and illuminated indicator lamp (leveling, overload, lowering) Basket 1,500 mm Battery cut-off CAN bus technology Dead man pedal Differential locking Easy Manager Emergency stop button in platform and on frame Fuel gauge with low level indicator Horn in the platform Hour meter Integrated diagnostic assistance Key lock on fuel tank Leveling unlocking Lift and drive Management via engine speed bearing Manual emergency lowering Pendular arm Proportional controls Protective cover for control panel Quick access to components Simplified lift control system Stop & Go system Water heater

Optional			
110 or 230V plug with differential circuit breaker			
Battery blanket			
Battery cut-off			
Biodegradable oil			
Cold weather protection oil			
Fan grille			
Highly capacity battery			
Hydraulic oil heater			
Initial verification report before putting into service			
Key lock on turret cover			
Lockable fuel cap			
Non-marking tyres			
On-board generator (3,7 kW)			
SMS : Safe Man System			
Screen protection on the lower box control			
Sieve for fuel tank			
Water predisposition			
Working headlight in platform			





Head Office

B.P. 249 - 430 rue de l'Aubinière 44150 Ancenis Cedex - France Tel: +33 (0)2 40 09 10 11 - Fax: +33 (0)2 40 09 10 97 www.manitou.com



This publication provides a description of the configuration versions and options for Manitou products, which may differ for equipment. The equipment presented in this brochure may be part of a series, as an option, or it may not be available, depending on the versions. Manitou reserves the right, at any time and without notice, to amend the specifications described and represented. The specifications provided do not bind the manufacturer. For more details, please contact your Manitou agent. This is not a contractually binding document. The presentation of the products is not contractually binding. List of specifications non-exhaustive. The logos as well as the visual identity of the company are owned by Manitou and cannot be used without authorisation. All rights reserved. The photos and diagrams contained in this brochure are only provided for consultation and information purposes.

MANITOU BF SA - Limited company with board of directors - Share capital: 39,668,399 euros - 857 802 508 RCS Nantes