Technical sheet :

MRT-X 2145 EASY 360°

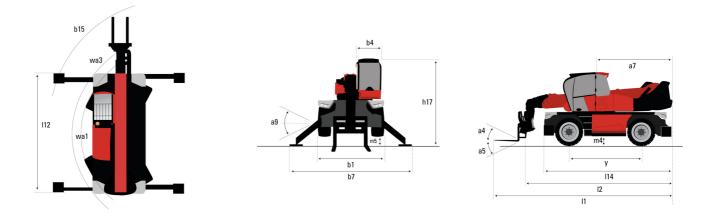




MRT-X 2145 EASY 360° Created on July 3, 2025 at 9:06 PM UTC

Capacities		Metric	Imperial
Aax. capacity		4500 kg	9921 lb
Max. lifting height		20.60 m	67 ft 7 in
faximum outreach		17.90 m	58 ft 9 in
/eight and dimensions		17.50 m	3011711
verall length (with forks)	11	6.59 m	21 ft 7 in
ength to face of forks	12	6.59 m	21 ft 7 in
verall width	b1	2.50 m	8 ft 2 in
verall height	h17	3.02 m	9 ft 11 in
verall cab width	b4	0.95 m	3 ft 1 in
		3.60 m	
uter frame turning radius	Wa3		11 ft 10 in
round clearance	m4	0.32 m	1 ft1 in
/heelbase	у	2.75 m	9 ft
rame leveling longitudinal +/-		0 °	0 °
lt-up angle	a4	10 °	10 °
It-down angle	a5	107 °	107 °
verall weight		14530 kg	32033 lb
orks length / width / section	l / e / s	1200 mm x 125 mm x 15 mm	47 in x 5 in x 0.59 in
heels			
res type		Pneumatic	Pneumatic
tandard tires		18-19,5	18-19,5
rive wheels (front / rear)		2 / 2	2 / 2
tabilisers			
tabilizers Type		Wing Type	Wing Type
ontrols with stabs		Stabs Commands Individual or Simultaneous	Stabs Commands Individual or Simultaneous
ngine			
ngine brand		Perkins	Perkins
ngine norm		Stage IIIA	Stage IIIA
ngine model		1104D-44T	1104D-44T
C. Engine power rating / Power / Engine rotation		101 Hp / 74.50 kW @ 1200 rpm	101 Hp / 74.50 kW @ 1200 rpm
lax. torque		1400 Nm	1033 ft/lbs
umber of cylinders - Capacity of cylinders		3400 - 4400 cm ³	3400 - 269 in ³
ijection		engine Injection direct	engine Injection direct
ngine cooling system		Water	Water
lectric circuit			
attery voltage		12 V	12 V
2V Battery capacity		120 Ah	120 Ah
ransmission			
ransmission type		Hydrostatic	Hydrostatic
umber of gears (forward / reverse)		2/2	2/2
ax. travel speed		37 km/h	23 mph
rawbar pull		7900 daN	7900 daN
arking brake		Automatic Negative Hand-brake	Automatic Negative Hand-brake
ervice brake		Hydraulic	Hydraulic
ydraulics			
ydraulic pump type		Gear pump	Gear pump
ydraulic flow		115 l/min	30 US gpm
ydraulic Pressure		270 bar	3916 PSI
ydraulic tank capacity		150 l	40 US gal
ank capacities			
ngine oil		8.50 l	2 US gal
iel tank		130	34 US gal
		1301	34 US gai
bise and vibration		70.70.40	70.70.40
bise at driving position (LpA)		79.70 dB	79.70 dB
oise to environment (LwA)		104 dB	104 dB
bration on hands/arms		< 2.50 m/s²	< 2.50 m/s²
teering wheels (front / rear)		2 / 2	2 / 2
liscellaneous teering wheels (front / rear) ontrols ab certification		2 / 2 2 Joysticks Cabin ROPS - FOPS level 2	2 / 2 2 Joysticks Cabin ROPS - FOPS level 2

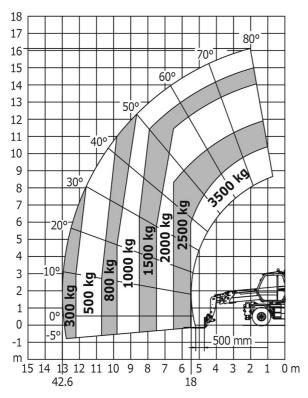
MRT-X 2145 Easy 360° - Dimensional drawing



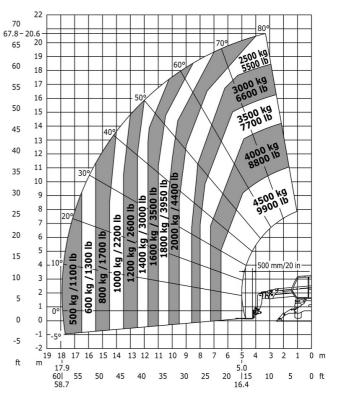
Other data		Metric	Imperial
Length of frame	114	4.71 m	15 ft 5 in
Wheelbase	У	2.75 m	9 ft
Ground clearance	m4	0.32 m	1 ft 1 in
Counterweight offset (turret at 90Ű)	a7	2 m	6 ft 7 in
Tilt-up angle	a4	10 °	10 °
Tilt-down angle	a5	107 °	107 °
Overall length at stabilisers	l12	4.35 m	14 ft 3 in
Outer frame turning radius	Wa3	3.60 m	11 ft 10 in
Outer turning radius (with forks)	b15	4.62 m	15 ft 2 in
Overall width with stabilisers extended	b7	4.98 m	16 ft 4 in
Overall height	h17	3.02 m	9 ft 11 in
Frame leveling corrector	a9	+/- 0 °	+/- 0 °

MRT-X 2145 Easy 360° - Load chart

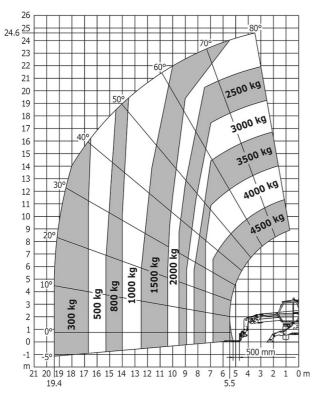
Machine on tires with forks Metric



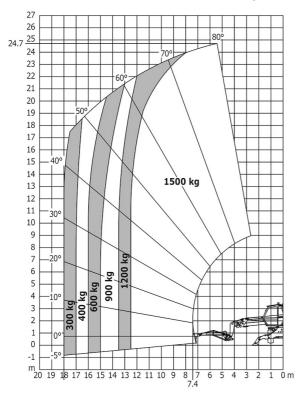
Machine on lowered stabilisers with forks Imperial



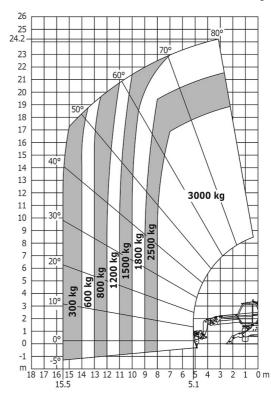
Machine on lowered stabilisers with forks Metric



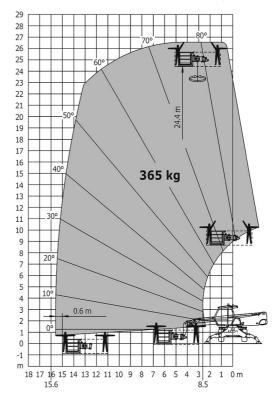
Machine on lowered stabilisers with 1500 kg jib Metric



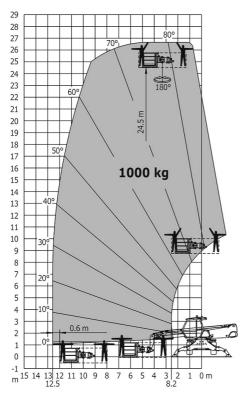
Machine on lowered stabilisers with winch 3000 kg Metric



Machine on lowered stabilisers with 365 kg platform Metric



Machine on lowered stabilisers with 1000 kg platform Metric





Head Office B.P. 249 - 430 rue de l'Aubinière 44150 Ancenis Cedex - France Tel: +33 (0)2 40 09 10 11 - Fax: +33 (0)2 40 09 10 97 www.manitou.com



This publication provides a description of the configuration versions and options for Manitou products, which may differ for equipment. The equipment presented in this brochure may be part of a series, as an option, or it may not be available, depending on the versions. Manitou reserves the right, at any time and without notice, to amend the specifications described and represented. The specifications provided do not bind the manufacturer. For more details, please contact your Manitou agent. This is not a contractually binding document. The presentation of the products is not contractually binding. List of specifications non-exhaustive. The logos as well as the visual identity of the company are owned by Manitou and cannot be used without authorisation. All rights reserved. The photos and diagrams contained in this brochure are only provided for consultation and information purposes.

MANITOU BF SA - Limited company with board of directors - Share capital: 39,668,399 euros - 857 802 508 RCS Nantes