Technical sheet:

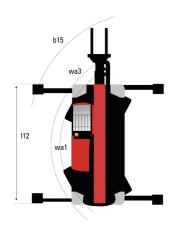
## MRT-X 2145 EASY 360°

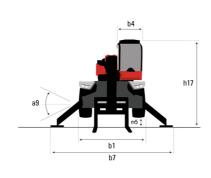




			• Created on July 3, 2025 at 9:55 PM
Capacities		Metric	Imperial
Max. capacity		4500 kg	9921 lb
Max. lifting height		20.60 m	67 ft 7 in
Maximum outreach		17.90 m	58 ft 9 in
Veight and dimensions			
verall length (with forks)	l1	6.59 m	21 ft 7 in
ength to face of forks	12	6.59 m	21 ft 7 in
verall width	b1	2.50 m	8 ft 2 in
verall height	h17	3.02 m	9 ft 11 in
verall cab width	b4	0.95 m	3 ft 1 in
uter frame turning radius	Wa3	3.60 m	11 ft 10 in
round clearance	m4	0.32 m	1 ft 1 in
/heelbase	у	2.75 m	9 ft
rame leveling longitudinal +/-		0 °	0 °
ilt-up angle	a4	10 °	10 °
ilt-down angle	a5	107 °	107 °
verall weight		14530 kg	32033 lb
orks length / width / section	I / e / s	1200 mm x 125 mm x 15 mm	47 in x 5 in x 0.59 in
'heels			
ires type		Pneumatic	Pneumatic
tandard tires		18-19,5	18-19,5
rive wheels (front / rear)		2/2	2/2
tabilisers			
tabilizers Type		Wing Type	Wing Type
ontrols with stabs		Stabs Commands Individual or Simultaneous	Stabs Commands Individual or Simultaneou
ingine			
ngine brand		Perkins	Perkins
ngine norm		Stage IIIA	Stage IIIA
ngine model		1104D-44T	1104D-44T
C. Engine power rating / Power / Engine rotation		101 Hp / 74.50 kW @ 1200 rpm	101 Hp / 74.50 kW @ 1200 rpm
fax. torque		1400 Nm	1033 ft/lbs
lumber of cylinders - Capacity of cylinders		3400 - 4400 cm³	3400 - 269 in <sup>3</sup>
njection		engine Injection direct	engine Injection direct
ngine cooling system		Water	Water
lectric circuit			
attery voltage		12 V	12 V
2V Battery capacity		120 Ah	120 Ah
ransmission			
ransmission type		Hydrostatic	Hydrostatic
lumber of gears (forward / reverse)		2/2	2/2
Max. travel speed		37 km/h	23 mph
rawbar pull		7900 daN	7900 daN
Parking brake		Automatic Negative Hand-brake	Automatic Negative Hand-brake
ervice brake		Hydraulic	Hydraulic
lydraulics		,	,
lydraulic pump type		Gear pump	Gear pump
lydraulic flow		115 I/min	30 US gpm
lydraulic now		270 bar	3916 PSI
ydraulic tressure ydraulic tank capacity		150 l	40 US gal
ank capacities		1001	
ngine oil		8.50 l	2 US gal
uel tank		130 l	34 US gal
oise and vibration		1501	34 03 yai
oise and vibration oise at driving position (LpA)		79.70 dB	79.70 dB
		79.70 dB 104 dB	79.70 dB 104 dB
loise to environment (LwA)			
ibration on hands/arms		< 2.50 m/s²	< 2.50 m/s²
discellaneous		2./2	2.12
teering wheels (front / rear)		2 / 2	2 / 2
ontrols		2 Joysticks	2 Joysticks
ah aastification			
Cab certification Attachment recognition system (E-Reco)		Cabin ROPS - FOPS level 2 Standard	Cabin ROPS - FOPS level 2 Standard

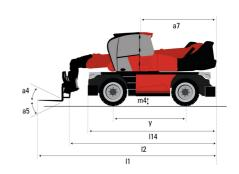
### MRT-X 2145 Easy 360° - Dimensional drawing





l14

I12 Wa3 b15 b7 h17



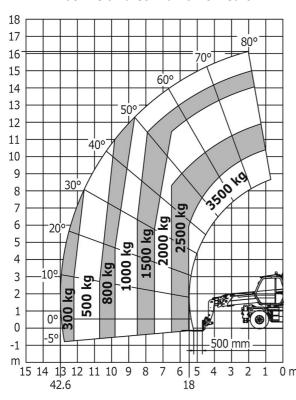
Other data	
Length of frame	
Wheelbase	
Ground clearance	
Counterweight offset (turret at 90Ű)	
Tilt-up angle	
Tilt-down angle	
Overall length at stabilisers	
Outer frame turning radius	
Outer turning radius (with forks)	
Overall width with stabilisers extended	
Overall height	
Frame leveling corrector	

метис
4.71 m
2.75 m
0.32 m
2 m
10 °
107 °
4.35 m
3.60 m
4.62 m
4.98 m
3.02 m
+/- 0 °

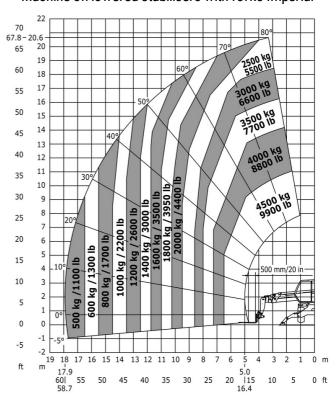
15 ft 5 in
9 ft
1 ft 1 in
6 ft 7 in
10 °
107 °
14 ft 3 in
11 ft 10 in
15 ft 2 in
16 ft 4 in
9 ft 11 in
±/- ∩ °

#### MRT-X 2145 Easy 360° - Load chart

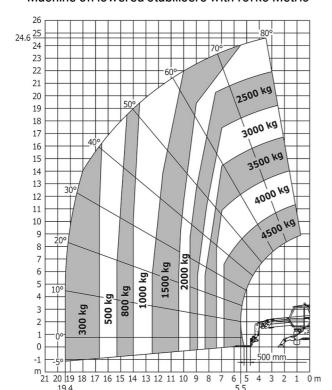
#### Machine on tires with forks Metric



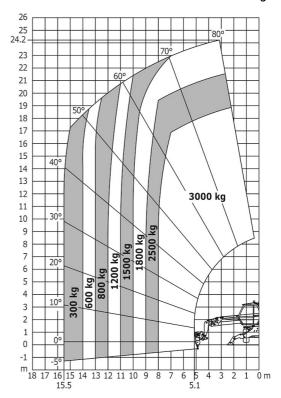
#### Machine on lowered stabilisers with forks Imperial



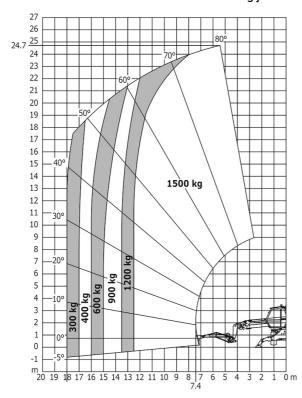
#### Machine on lowered stabilisers with forks Metric



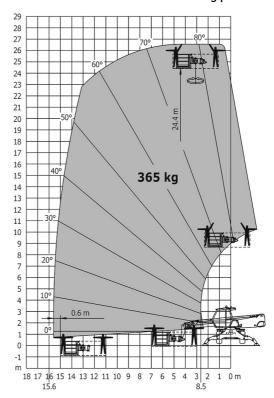
#### Machine on lowered stabilisers with winch 3000 kg Metric



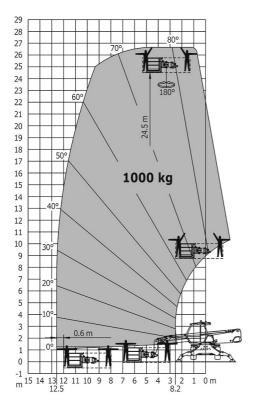
#### Machine on lowered stabilisers with 1500 kg jib Metric



#### Machine on lowered stabilisers with 365 kg platform Metric



# Machine on lowered stabilisers with 1000 kg platform Metric







#### **Head Office**

B.P. 249 - 430 rue de l'Aubinière 44150 Ancenis Cedex - France Tel: +33 (0)2 40 09 10 11 - Fax: +33 (0)2 40 09 10 97 www.manitou.com



This publication provides a description of the configuration versions and options for Manitou products, which may differ for equipment. The equipment presented in this brochure may be part of a series, as an option, or it may not be available, depending on the versions. Manitou reserves the right, at any time and without notice, to amend the specifications described and represented. The specifications provided do not bind the manufacturer. For more details, please contact your Manitou agent. This is not a contractually binding document. The presentation of the products is not contractually binding. List of specifications non-exhaustive. The logos as well as the visual identity of the company are owned by Manitou and cannot be used without authorisation. All rights reserved. The photos and diagrams contained in this brochure are only provided for consultation and information purposes.

MANITOU BF SA - Limited company with board of directors - Share capital: 39,668,399 euros - 857 802 508 RCS Nantes