Technical sheet:

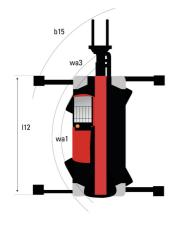
# MRT 1640 EASY T4 S1 400°

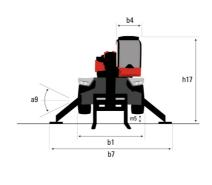


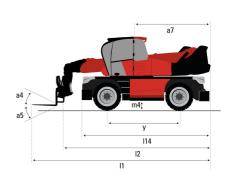


Consolition		Mothe	alasses and all all all all all all all all all al
Capacities		Metric	Imperial
Max. capacity		4000 kg	8818 lb
Max. lifting height		15.80 m	51 ft 10 in
Maximum outreach		13.50 m	44 ft 3 in
Weight and dimensions			
Overall length (with forks)	I1	7.56 m	24 ft 10 in
Length to face of forks	I2	6.36 m	20 ft 10 in
Overall width	b1	2.40 m	7 ft 10 in
Overall height	h17	2.97 m	9 ft 9 in
Overall cab width	b4	0.95 m	3 ft 1 in
Outer frame turning radius	Wa3	3.90 m	12 ft 10 in
Ground clearance	m4	0.34 m	1 ft 1 in
Wheelbase	у	2.32 m	7 ft 7 in
Filt-up angle	a4	12 °	12 °
Filt-down angle	a5	105 °	105 °
Overall weight		12875 kg	28385 lb
Forks length / width / section	I / e / s	1200 mm x 125 mm x 50 mm	47 in x 5 in x 2 in
Wheels			
Fires type		Pneumatic	Pneumatic
Standard tires		405/70-20	405/70-20
Stabilisers			
Stabilizers Type		Wing Type	Wing Type
Controls with stabs		Stabs Commands Individual or Simultaneous	Stabs Commands Individual or Simultaneou
Engine			
Engine brand		Perkins	Perkins
Engine norm		Stage IV, Tier 4 final	Stage IV, Tier 4 final
Engine model		854 E-E 34 TA	854 E-E 34 TA
.C. Engine power rating / Power / Engine rotation		102 Hp / 75 kW @ 1200 rpm	102 Hp / 75 kW @ 1200 rpm
Max. torque		430 Nm	317 ft/lbs
Number of cylinders - Capacity of cylinders		4 - 3400 cm <sup>3</sup>	4 - 207 in³
njection		engine Injection direct	engine Injection direct
Engine cooling system		Water	Water
Electric circuit		Water	Water
Battery voltage		12 V	12 V
12V Battery capacity		120 Ah	120 Ah
Transmission		1207(1)	1207111
Transmission type		Hydrostatic	Hydrostatic
Number of gears (forward / reverse)		2 / 2	2 / 2
Max. travel speed		32 km/h	20 mph
Orawbar pull		8600 daN	8600 daN
Parking brake			
•		Automatic negative parking brake	Automatic negative parking brake
Service brake		Hydraulic	Hydraulic
Hydraulics		0	0
Hydraulic pump type		Gear pump	Gear pump
Hydraulic flow		115 I/min	30 US gpm
Hydraulic Pressure		270 bar	3916 PSI
Fank capacities		0.501	
Engine oil		8.50	2 US gal
uel tank		130 I	34 US gal
Diesel Exhaust fluid (AdBlue® type)		19	5 US gal
loise and vibration			
loise at driving position (LpA)		79.70 dB	79.70 dB
Noise to environment (LwA)		104 dB	104 dB
/ibration on hands/arms		< 2.50 m/s <sup>2</sup>	< 2.50 m/s²
Miscellaneous			
Controls		2 Joysticks	2 Joysticks
Cab certification		Cabin ROPS - FOPS level 2	Cabin ROPS - FOPS level 2
Attachment recognition system (E-Reco)		Standard	Standard

## MRT 1640 Easy T4 S1 400° - Dimensional drawing



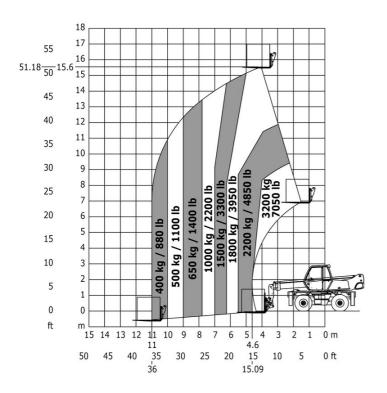




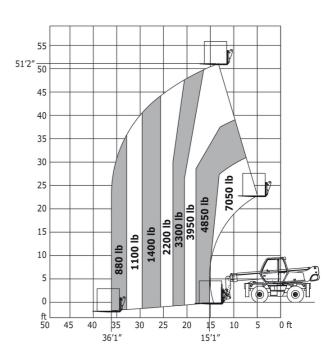
Other data		Metric	Imperial
Length of frame	l14	4.35 m	14 ft 3 in
Wheelbase	у	2.32 m	7 ft 7 in
Ground clearance	m4	0.34 m	1 ft 1 in
Counterweight offset (turret at 90Ű)	a7	2.49 m	8 ft 2 in
Tilt-up angle	a4	12 °	12 °
Tilt-down angle	a5	105 °	105 °
Overall length at stabilisers	l12	4.30 m	14 ft 1 in
Outer frame turning radius	Wa3	3.90 m	12 ft 10 in
Outer turning radius (with forks)	b15	5.52 m	18 ft 1 in
Overall width with stabilisers extended	b7	3.98 m	13 ft 1 in
Overall height	h17	2.97 m	9 ft 9 in
Frame leveling corrector	a9	+/- 0 °	+/- 0 °
Ground clearance under front tires on stabilizers	m5	0.16 m	6 in

### MRT 1640 Easy T4 S1 400° - Load chart

#### Machine on tires with forks Metric

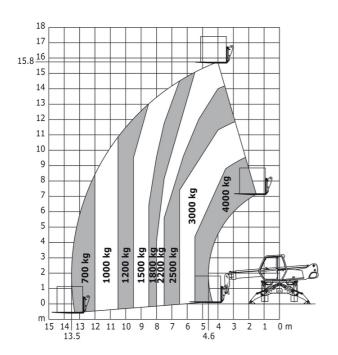


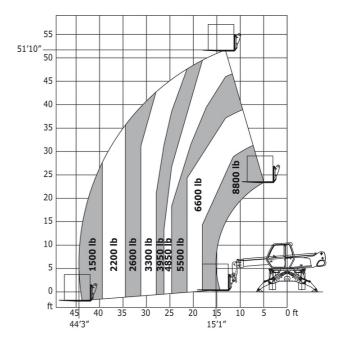
#### Machine on tires with forks Imperial



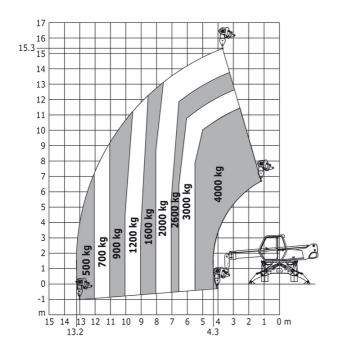
Machine on lowered stabilisers with forks Metric

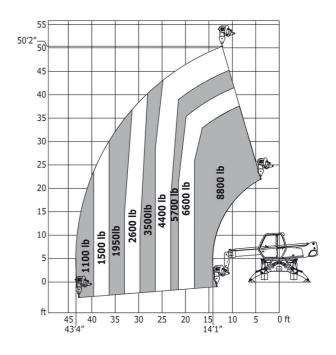
Machine on lowered stabilisers with forks Imperial





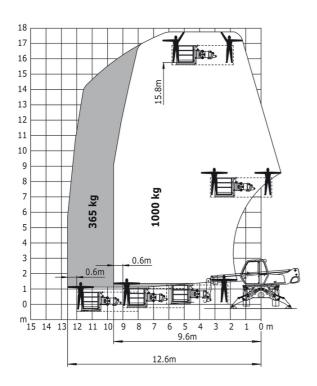
Machine on lowered stabilisers with winch 5000 kg Metric Machine on lowered stabilisers with winch 5000 kg Imperial

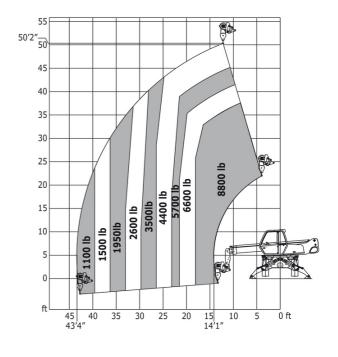




Machine on lowered stabilisers with 365/1000 kg platform Metric

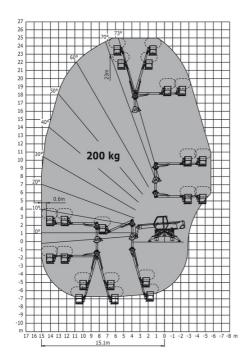
Machine on lowered stabilisers with 1500 kg jib Imperial

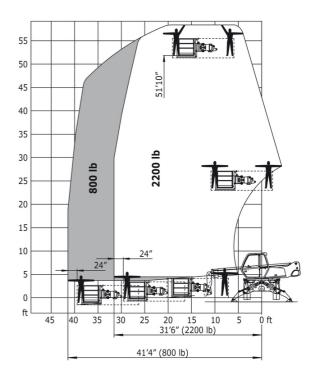




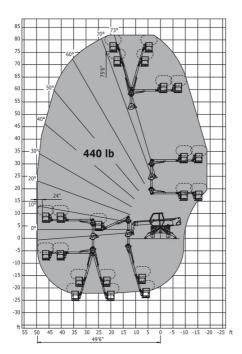
Metric

Machine on lowered stabilisers with 3D positive / negative Machine on lowered stabilisers with 365/1000 kg platform **Imperial** 





Machine on lowered stabilisers with 3D positive / negative Imperial







#### **Head Office**

B.P. 249 - 430 rue de l'Aubinière 44150 Ancenis Cedex - France Tel: +33 (0)2 40 09 10 11 - Fax: +33 (0)2 40 09 10 97 www.manitou.com



This publication provides a description of the configuration versions and options for Manitou products, which may differ for equipment. The equipment presented in this brochure may be part of a series, as an option, or it may not be available, depending on the versions. Manitou reserves the right, at any time and without notice, to amend the specifications described and represented. The specifications provided do not bind the manufacturer. For more details, please contact your Manitou agent. This is not a contractually binding document. The presentation of the products is not contractually binding. List of specifications non-exhaustive. The logos as well as the visual identity of the company are owned by Manitou and cannot be used without authorisation. All rights reserved. The photos and diagrams contained in this brochure are only provided for consultation and information purposes.

MANITOU BF SA - Limited company with board of directors - Share capital: 39,668,399 euros - 857 802 508 RCS Nantes