Technical sheet :

MRT 1840 EASY T4 S1 360°

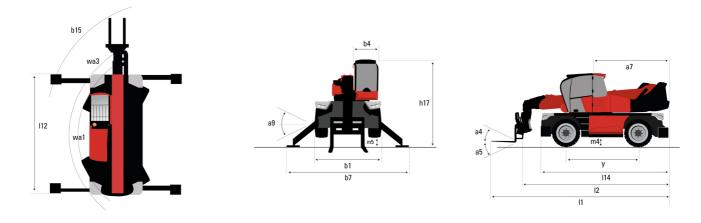




MRT 1840 EASY T4 S1 360° Created on April 25, 2024 at 6:40:52 AM UTC

Capacities		Metric	Imperial
Max. capacity		4000 kg	8818 lb
Max. lifting height		17.90 m	58 ft 9 in
/ax. outreach		15.10 m	49 ft 6 in
Veight and dimensions			
verall length (with forks)	1	6.74 m	22 ft 1 in
ength to face of forks	12	5.54 m	18 ft 2 in
verall width	b1	2.40 m	7 ft 10 in
verall height	h17	2.97 m	9 ft 9 in
verall cab width	b4	0.95 m	3 ft 1 in
uter frame turning radius	Wa3	3.90 m	12 ft 10 in
round clearance	m4	0.34 m	1 ft 1 in
/heelbase	у	2.32 m	7 ft 7 in
ilt-up angle	a4	12 °	12 °
ilt-down angle	a5	105 °	105 °
verall weight		13670 kg	30137 lb
orks length / width / section	l/e/s	1200 mm x 125 mm x 50 mm	47 in x 5 in x 2 in
/heels			
tandard tires		Camso - 14PR 4LR1 A8 158 - 405/70-20	Camso - 14PR 4LR1 A8 158 - 405/70-20
rive wheels (front / rear)		2/2	2/2
teering mode		2 wheel steer, 4 wheel steer, Crab mode	2 wheel steer, 4 wheel steer, Crab mode
tabilisers			
tabs Type		Wing Type	Wing Type
ontrols with stabs		Stabs Commands Individual or Simultaneous	Stabs Commands Individual or Simultaneous
ngine			
ngine brand		Perkins	Perkins
ngine norm		Stage IV / Tier 4 Final	Stage IV / Tier 4 Final
ngine model		854 E-E 34 TA	854 E-E 34 TA
C. Engine power rating / Power / Engine rotation		102 Hp / 75 kW @ 1200 rpm	102 Hp / 75 kW @ 1200 rpm
lax. torque		430 Nm	317 ft/lbs
umber of cylinders - Capacity of cylinders		4-3400 cm ³	4 - 207 in ³
ijection		engine Injection indirect	
		Water	engine Injection indirect Water
ngine cooling system lectric circuit		Water	Water
attery voltage		12 V	12 V
		12 V 120 Ah	12 V 120 Ah
2V Battery capacity ransmission		120 All	120 All
		Understatio	Hydrostatic
ransmission type		Hydrostatic	
umber of gears (forward / reverse)		2 / 2	2 / 2 20 mmh
lax. travel speed		32 km/h 8600 daN	20 mph
rawbar pull			8600 daN
arking brake		Automatic negative parking brake	Automatic negative parking brake
ervice brake		Hydraulic	Hydraulic
lydraulics			
lydraulic pump type		Gear pump	Gear pump
ydraulic flow		115 l/min	30 US gpm
lydraulic Pressure		270 bar	3916 PSI
ank capacities			
ngine oil		8.50 1	2 US gal
ydraulic oil		150	40 US gal
uel tank		130	34 US gal
iesel Exhaust fluid (AdBlue® type)		19 l	5 US gal
oise and vibration			
loise at driving position (LpA)		79.70 dB	79.70 dB
loise to environment (LwA)		104 dB	104 dB
ibration to whole hand/arm		< 2.50 m/s ²	< 2.50 m/s²
liscellaneous			
teering wheels (front / rear)		2 / 2	2 / 2
ontrols		2 Joysticks	2 Joysticks
afety cab homologation		ROPS - FOPS level 2 cab	ROPS - FOPS level 2 cab

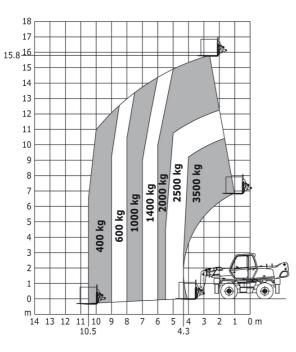
MRT 1840 Easy T4 S1 360° - Dimensional drawing



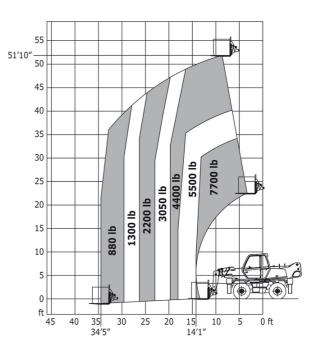
Other data		Metric	Imperial
Length of frame	114	4.35 m	14 ft 3 in
Wheelbase	у	2.32 m	7 ft 7 in
Ground clearance	m4	0.34 m	1 ft 1 in
Counterweight offset (turret at 90°)	а7	2.49 m	8 ft 2 in
Tilt-up angle	a4	12 °	12 °
Tilt-down angle	a5	105 °	105 °
Overall length at stabilisers	112	4.30 m	14 ft 1 in
Outer frame turning radius	Wa3	3.90 m	12 ft 10 in
Outer turning radius (with forks)	b15	5.24 m	17 ft 2 in
Overall width with stabilisers extended	b7	3.98 m	13 ft 1 in
Overall height	h17	2.97 m	9 ft 9 in
Ground clearance under front tires on stabilizers	m5	0.16 m	6 in

MRT 1840 Easy T4 S1 360° - Load chart

Machine on tyres with forks Metric

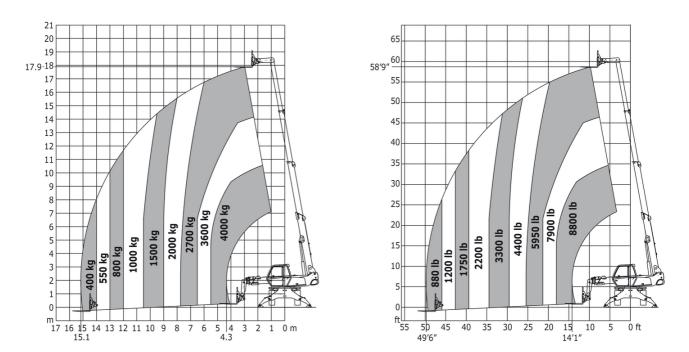


Machine on tyres with forks Imperial

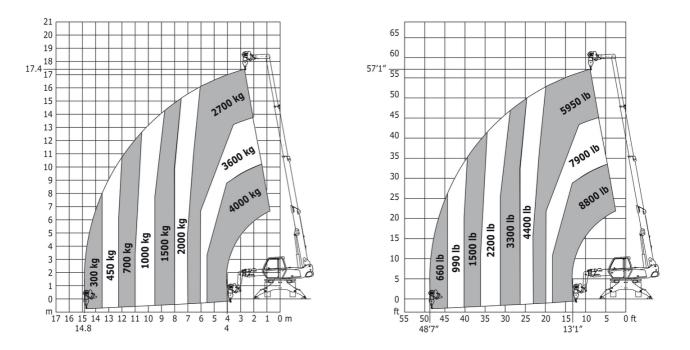


Machine on lowered stabilisers with forks Metric

Machine on lowered stabilisers with forks Imperial

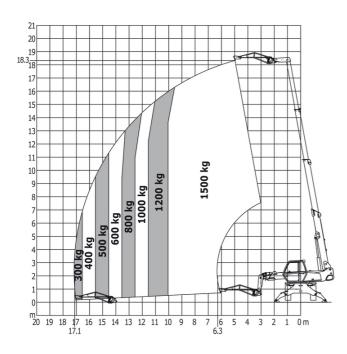


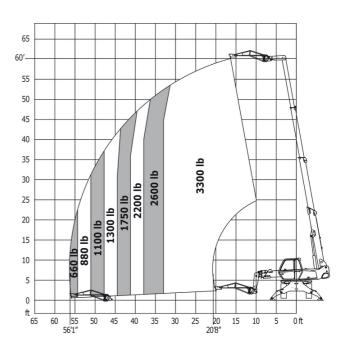
Machine on lowered stabilisers with winch 5000 kg Metric Machine on lowered stabilisers with winch 5000 kg Imperial



Machine on lowered stabilisers with 1500 kg jib Metric

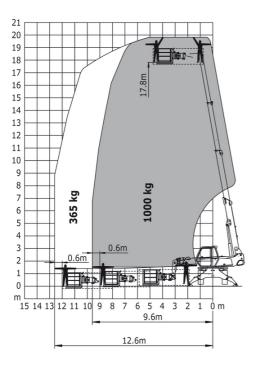
Machine on lowered stabilisers with 1500 kg jib Imperial

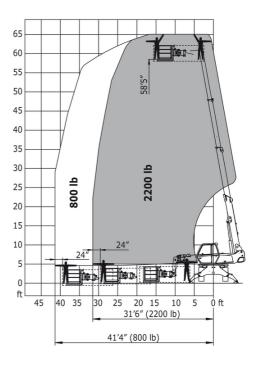




Metric

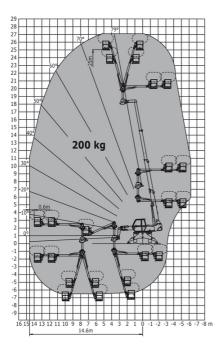
Machine on lowered stabilisers with 365/1000 kg platform Machine on lowered stabilisers with 365/1000 kg platform Imperial

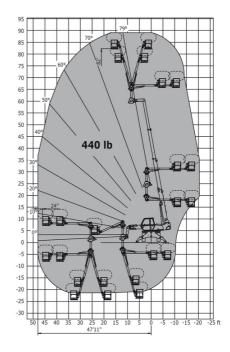




Metric

Machine on lowered stabilisers with 3D positive / negative Machine on lowered stabilisers with 3D positive / negative Imperial







Head Office B.P. 249 - 430 rue de l'Aubinière 44150 Ancenis Cedex - France Tel: +33 (0)2 40 09 10 11 - Fax: +33 (0)2 40 09 10 97 www.manitou.com



This publication provides a description of the configuration versions and options for Manitou products, which may differ for equipment. The equipment presented in this brochure may be part of a series, as an option, or it may not be available, depending on the versions. Manitou reserves the right, at any time and without notice, to amend the specifications described and represented. The specifications provided do not bind the manufacturer. For more details, please contact your Manitou agent. This is not a contractually binding document. The presentation of the products is not contractually binding. List of specifications non-exhaustive. The logos as well as the visual identity of the company are owned by Manitou and cannot be used without authorisation. All rights reserved. The photos and diagrams contained in this brochure are only provided for consultation and information purposes.

MANITOU BF SA - Limited company with board of directors - Share capital: 39,668,399 euros - 857 802 508 RCS Nantes