Technical sheet:

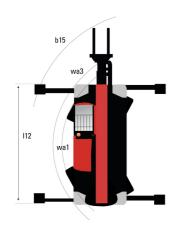
MRT 1840 EASY T4 S1 360°

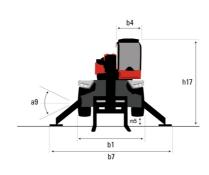


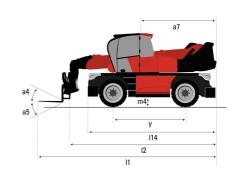


		MRT 1840 EASY T4 S1 360° (Created on April 25, 2024 at 9:34:00 PM U
Capacities		Metric	Imperial
Max. capacity		4000 kg	8818 lb
Max. lifting height		17.90 m	58 ft 9 in
Max. outreach		15.10 m	49 ft 6 in
Weight and dimensions			
Overall length (with forks)	I1	6.74 m	22 ft 1 in
Length to face of forks	12	5.54 m	18 ft 2 in
Overall width	b1	2.40 m	7 ft 10 in
Overall height	h17	2.97 m	9 ft 9 in
Overall cab width	b4	0.95 m	3 ft 1 in
Outer frame turning radius	Wa3	3.90 m	12 ft 10 in
Ground clearance	m4	0.34 m	1 ft 1 in
Wheelbase	у	2.32 m	7 ft 7 in
Filt-up angle	a4	12 °	12 °
Filt-down angle	a5	105 °	105 °
Overall weight	85	13670 kg	30137 lb
-	l/e/s	1200 mm x 125 mm x 50 mm	
Forks length / width / section	1/e/s	1200 mm x 125 mm x 50 mm	47 in x 5 in x 2 in
Wheels		0 4400 4400 450 405 (70.00	4 4 5 5 4 5 6 4 5 6 4 6 5 7 6 6 6 6 6 6 6 6 6 6 6 6 6 6 6 6 6
Standard tires		Camso - 14PR 4LR1 A8 158 - 405/70-20	Camso - 14PR 4LR1 A8 158 - 405/70-20
Drive wheels (front / rear)		2 / 2	2/2
Steering mode		2 wheel steer, 4 wheel steer, Crab mode	2 wheel steer, 4 wheel steer, Crab mode
Stabilisers			
Stabs Type		Wing Type	Wing Type
Controls with stabs		Stabs Commands Individual or Simultaneous	Stabs Commands Individual or Simultaneous
ingine			
ingine brand		Perkins	Perkins
ingine norm		Stage IV / Tier 4 Final	Stage IV / Tier 4 Final
ingine model		854 E-E 34 TA	854 E-E 34 TA
.C. Engine power rating / Power / Engine rotation		102 Hp / 75 kW @ 1200 rpm	102 Hp / 75 kW @ 1200 rpm
Max. torque		430 Nm	317 ft/lbs
Number of cylinders - Capacity of cylinders		4 - 3400 cm³	4 - 207 in ³
njection		engine Injection indirect	engine Injection indirect
Engine cooling system		Water	Water
Electric circuit			
Battery voltage		12 V	12 V
2V Battery capacity		120 Ah	120 Ah
Fransmission			
Fransmission type		Hydrostatic	Hydrostatic
lumber of gears (forward / reverse)		2/2	2 / 2
Max. travel speed		32 km/h	20 mph
Drawbar pull		8600 daN	8600 daN
Parking brake		Automatic negative parking brake	Automatic negative parking brake
Service brake		Hydraulic	Hydraulic
		Hydraulic	Hydiadiic
lydraulics		0	0
łydraulic pump type		Gear pump	Gear pump
lydraulic flow		115 l/min	30 US gpm
lydraulic Pressure		270 bar	3916 PSI
ank capacities			
ingine oil		8.50 I	2 US gal
lydraulic oil		150 l	40 US gal
uel tank		130 I	34 US gal
iesel Exhaust fluid (AdBlue® type)		19 I	5 US gal
loise and vibration			
loise at driving position (LpA)		79.70 dB	79.70 dB
loise to environment (LwA)		104 dB	104 dB
/ibration to whole hand/arm		< 2.50 m/s²	< 2.50 m/s²
Miscellaneous			
Steering wheels (front / rear)		2 / 2	2 / 2
Controls		2 Joysticks	2 Joysticks
Safety cab homologation		ROPS - FOPS level 2 cab	ROPS - FOPS level 2 cab
Attachment recognition system (E-Reco)			

MRT 1840 Easy T4 S1 360° - Dimensional drawing



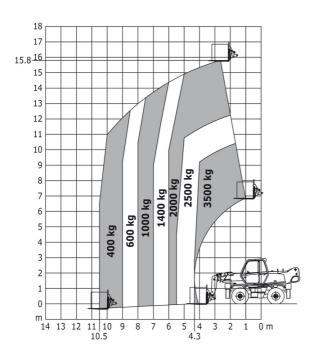




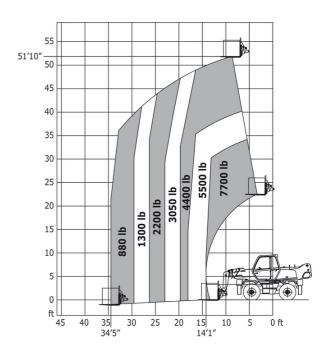
Other data		Metric	Imperial
Length of frame	l14	4.35 m	14 ft 3 in
Wheelbase	у	2.32 m	7 ft 7 in
Ground clearance	m4	0.34 m	1 ft 1 in
Counterweight offset (turret at 90°)	a7	2.49 m	8 ft 2 in
Tilt-up angle	a4	12 °	12 °
Tilt-down angle	a5	105 °	105 °
Overall length at stabilisers	l12	4.30 m	14 ft 1 in
Outer frame turning radius	Wa3	3.90 m	12 ft 10 in
Outer turning radius (with forks)	b15	5.24 m	17 ft 2 in
Overall width with stabilisers extended	b7	3.98 m	13 ft 1 in
Overall height	h17	2.97 m	9 ft 9 in
Ground clearance under front tires on stabilizers	m5	0.16 m	6 in

MRT 1840 Easy T4 S1 360° - Load chart

Machine on tyres with forks Metric

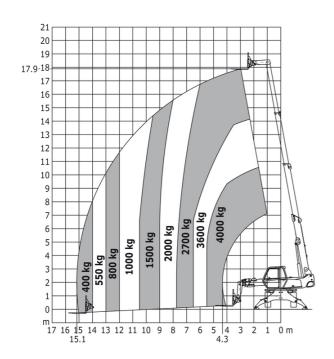


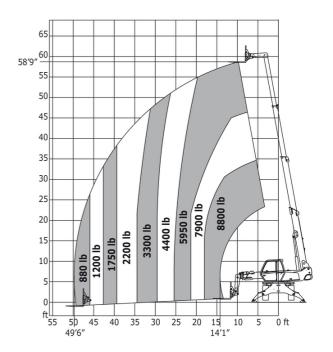
Machine on tyres with forks Imperial



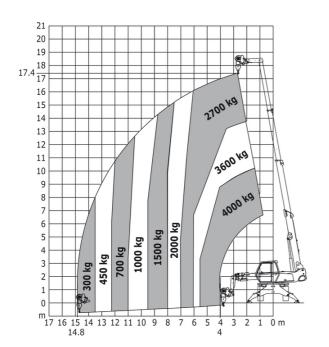
Machine on lowered stabilisers with forks Metric

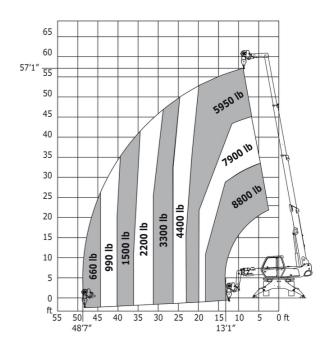
Machine on lowered stabilisers with forks Imperial





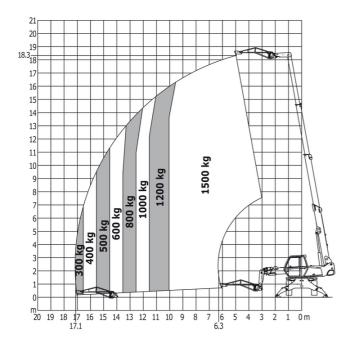
Machine on lowered stabilisers with winch 5000 kg Metric Machine on lowered stabilisers with winch 5000 kg Imperial

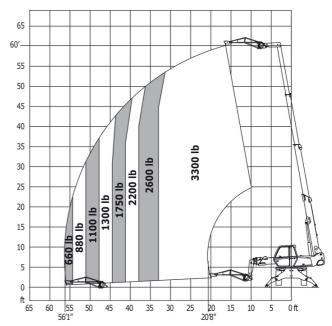




Machine on lowered stabilisers with 1500 kg jib Metric

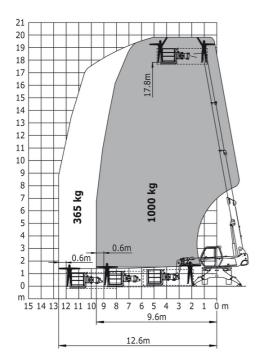
Machine on lowered stabilisers with 1500 kg jib Imperial

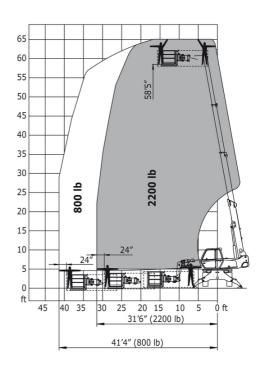




Metric

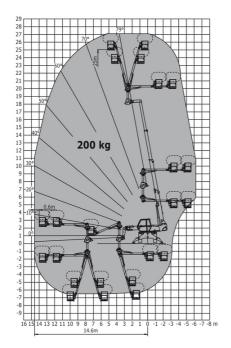
Machine on lowered stabilisers with 365/1000 kg platform Machine on lowered stabilisers with 365/1000 kg platform Imperial

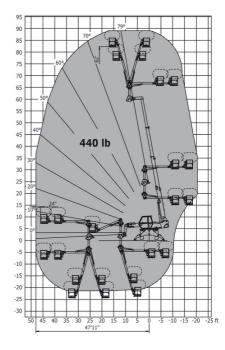




Metric

Machine on lowered stabilisers with 3D positive / negative Machine on lowered stabilisers with 3D positive / negative Imperial









Head Office

B.P. 249 - 430 rue de l'Aubinière 44150 Ancenis Cedex - France Tel: +33 (0)2 40 09 10 11 - Fax: +33 (0)2 40 09 10 97 www.manitou.com



This publication provides a description of the configuration versions and options for Manitou products, which may differ for equipment. The equipment presented in this brochure may be part of a series, as an option, or it may not be available, depending on the versions. Manitou reserves the right, at any time and without notice, to amend the specifications described and represented. The specifications provided do not bind the manufacturer. For more details, please contact your Manitou agent. This is not a contractually binding document. The presentation of the products is not contractually binding. List of specifications non-exhaustive. The logos as well as the visual identity of the company are owned by Manitou and cannot be used without authorisation. All rights reserved. The photos and diagrams contained in this brochure are only provided for consultation and information purposes.

MANITOU BF SA - Limited company with board of directors - Share capital: 39,668,399 euros - 857 802 508 RCS Nantes