Technical sheet :

MRT 2145 EASY T4 S1 400°

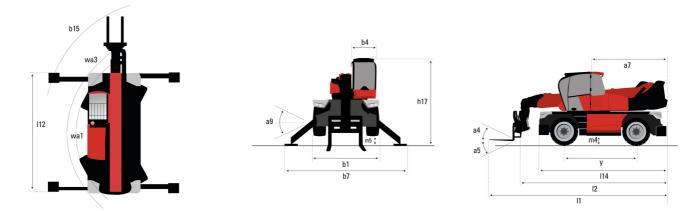




MRT 2145 EASY T4 S1 400°	Created on July	3, 2025 at 8:13 PM UTC

o			
Capacities		Metric	Imperial
Max. capacity		4500 kg	9921 lb
Aax. lifting height		20.60 m	67 ft 7 in
Aaximum outreach		17.90 m	58 ft 9 in
leight and dimensions			
verall length (with forks)	1	7.79 m	25 ft 7 in
ength to face of forks	12	6.59 m	21 ft 7 in
Iverall width	b1	2.50 m	8 ft 2 in
Overall height	h17	3.02 m	9 ft 11 in
overall cab width	b4	0.95 m	3 ft 1 in
round clearance	m4	0.32 m	1 ft 1 in
/heelbase	у	2.73 m	8 ft 11 in
ilt-up angle	a4	10 °	10 °
ilt-down angle	a5	107 °	107 °
overall weight		14530 kg	32033 lb
orks length / width / section	l/e/s	1200 mm x 125 mm x 50 mm	47 in x 5 in x 2 in
/heels			
tandard tires		18-19,5	18-19,5
rive wheels (front / rear)		2/2	2/2
teering mode		2 wheel steer, 4 wheel steer, Crab mode	2 wheel steer, 4 wheel steer, Crab mode
tabilisers		2 milet steel, 4 milet steel, stab mode	
tabilizers Type		Wing Type	Wing Type
		Stabs Commands Individual or Simultaneous	
controls with stabs		Stabs Commands Individual of Simulaneous	Stabs Commands Individual or Simultaneous
ngine			
ngine brand		Perkins	Perkins
ngine norm		Stage IV, Tier 4 final	Stage IV, Tier 4 final
ngine model		854F-E34TA	854F-E34TA
C. Engine power rating / Power / Engine rotation		102 Hp / 75 kW @ 1200 rpm	102 Hp / 75 kW @ 1200 rpm
fax. torque		430 Nm	317 ft/lbs
lumber of cylinders - Capacity of cylinders		4 - 3400 cm ³	4 - 207 in ³
njection		engine Injection direct	engine Injection direct
ngine cooling system		Water	Water
lectric circuit			
lattery voltage		12 V	12 V
2V Battery capacity		180 Ah	180 Ah
ransmission			
ransmission type		Hydrostatic	Hydrostatic
lumber of gears (forward / reverse)		2/2	2/2
fax. travel speed		37 km/h	23 mph
rawbar pull		7900 daN	7900 daN
arking brake		Automatic negative parking brake	Automatic negative parking brake
ervice brake		Hydraulic	Hydraulic
lydraulics		nyulaulie	nyalaulie
		Continue	Continue
lydraulic pump type		Gear pump	Gear pump
lydraulic flow		115 l/min	30 US gpm
lydraulic Pressure		270 bar	3916 PSI
ank capacities			
ngine oil		8.50 I	2 US gal
uel tank		130 l	34 US gal
iesel Exhaust fluid (AdBlue® type)		19	5 US gal
oise and vibration			
oise at driving position (LpA)		79.70 dB	79.70 dB
oise to environment (LwA)		105 dB	105 dB
ibration on hands/arms		< 2.50 m/s²	< 2.50 m/s ²
/iscellaneous			
teering wheels (front / rear)		2 / 2	2/2
controls		2 Joysticks	2 Joysticks
Cab certification		Cabin ROPS - FOPS level 2	Cabin ROPS - FOPS level 2
Attachment recognition system (E-Reco)		Standard	Standard

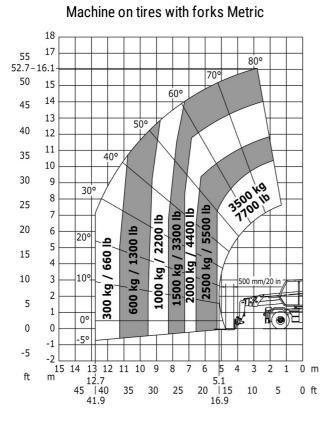
MRT 2145 Easy T4 S1 400° - Dimensional drawing



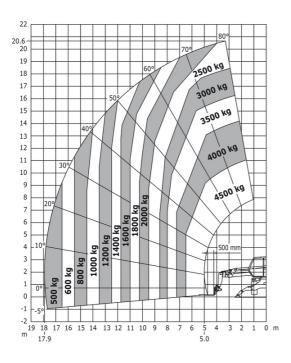
MRT 2145 EASY T4 S1 400° Created on July 3, 2025 at 8:13 PM UTC

Other data		Metric	Imperial
Length of frame	114	4.71 m	15 ft 5 in
Wheelbase	у	2.73 m	8 ft 11 in
Ground clearance	m4	0.32 m	1 ft 1 in
Counterweight offset (turret at 90Ű)	a7	2.70 m	8 ft 10 in
Tilt-up angle	a4	10 °	10 °
Tilt-down angle	a5	107 °	107 °
Overall length at stabilisers	112	4.71 m	15 ft 5 in
Outer turning radius (with forks)	b15	6.10 m	20 ft
Overall width with stabilisers extended	b7	4.98 m	16 ft 4 in
Overall height	h17	3.02 m	9 ft 11 in
Ground clearance under front tires on stabilizers	m5	0.22 m	9 in

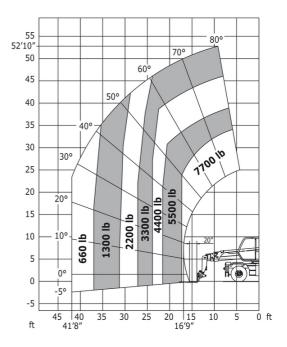
MRT 2145 Easy T4 S1 400° - Load chart



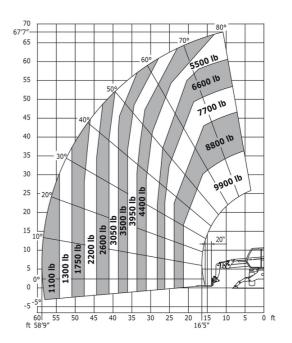
Machine on lowered stabilisers with forks Metric



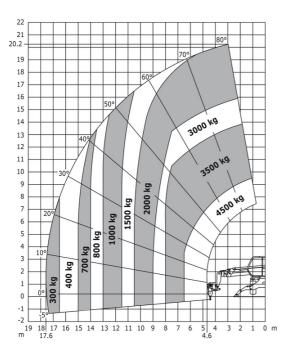
Machine on tires with forks Imperial

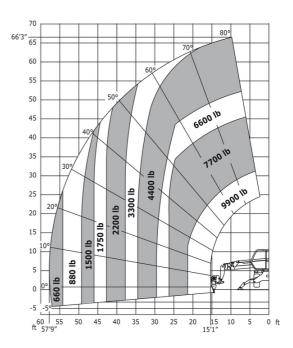


Machine on lowered stabilisers with forks Imperial

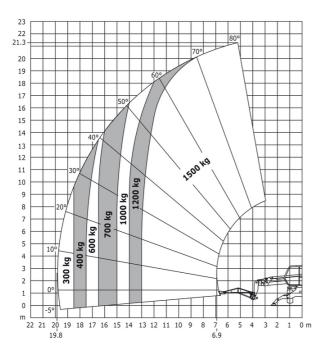


Machine on lowered stabilisers with winch 5000 kg Metric Machine on lowered stabilisers with winch 5000 kg Imperial

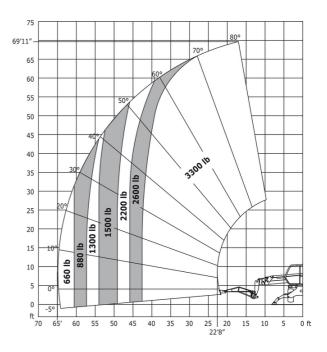




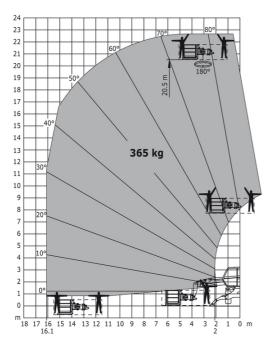
Machine on lowered stabilisers with 1500 kg jib Metric



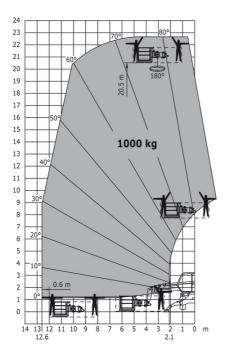
Machine on lowered stabilisers with 1500 kg jib Imperial

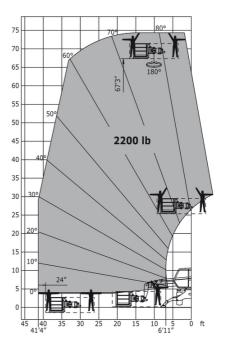


Machine on lowered stabilisers with 365 kg platform Metric Machine on lowered stabilisers with 1000 kg platform Imperial



Machine on lowered stabilisers with 1000 kg platform Metric







Head Office B.P. 249 - 430 rue de l'Aubinière 44150 Ancenis Cedex - France Tel: +33 (0)2 40 09 10 11 - Fax: +33 (0)2 40 09 10 97 www.manitou.com



This publication provides a description of the configuration versions and options for Manitou products, which may differ for equipment. The equipment presented in this brochure may be part of a series, as an option, or it may not be available, depending on the versions. Manitou reserves the right, at any time and without notice, to amend the specifications described and represented. The specifications provided do not bind the manufacturer. For more details, please contact your Manitou agent. This is not a contractually binding document. The presentation of the products is not contractually binding. List of specifications non-exhaustive. The logos as well as the visual identity of the company are owned by Manitou and cannot be used without authorisation. All rights reserved. The photos and diagrams contained in this brochure are only provided for consultation and information purposes.

MANITOU BF SA - Limited company with board of directors - Share capital: 39,668,399 euros - 857 802 508 RCS Nantes