Technical sheet:

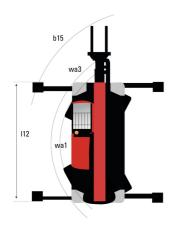
# MRT 2545 EASY T4 S1 360°

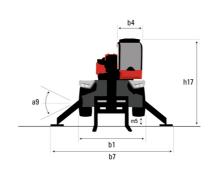




Capacities		Metric	Imperial
•		4500 kg	9921 lb
Max. capacity		-	81 ft
Max. lifting height		24.70 m 19.40 m	63 ft 8 in
Max. outreach		19.40 III	63 11 8 111
Veight and dimensions	11	0.06 ==	27 ft 1 in
Overall length (with forks)	l1	8.26 m	
Length to face of forks	12	7.06 m	23 ft 2 in
Overall width	b1	2.50 m	8 ft 2 in 9 ft 11 in
Overall height	h17	3.02 m	
Overall cab width	b4	0.95 m	3 ft 1 in
Outer frame turning radius	Wa3	4.62 m	15 ft 2 in
Ground clearance	m4	0.32 m	1 ft 1 in
Wheelbase	у	2.73 m	8 ft 11 in
ilt-up angle	a4	10 °	10 °
ilt-down angle	a5	107 °	107 °
Overall weight		15540 kg	34260 lb
orks length / width / section	l/e/s	1200 mm x 125 mm x 150 mm	47 in x 5 in x 6 in
Wheels			
Fires type		Pneumatic	Pneumatic
Standard tires		18-19,5	18-19,5
Steering mode		2 wheel steer, 4 wheel steer, Crab mode	2 wheel steer, 4 wheel steer, Crab mode
Stabilisers			
Stabs Type		Wing Type	Wing Type
Controls with stabs		Stabs Commands Individual or Simultaneous	Stabs Commands Individual or Simultaneou
ingine			
Engine brand		Perkins	Perkins
Engine norm		Stage IIIB / Interim Tier 4	Stage IIIB / Interim Tier 4
Engine model		854F-E34TA	854F-E34TA
.C. Engine power rating / Power / Engine rotation		102 Hp / 75 kW @ 1200 rpm	102 Hp / 75 kW @ 1200 rpm
Max. torque		1200 Nm	885 ft/lbs
Number of cylinders - Capacity of cylinders		4 - 3400 cm³	4 - 207 in³
njection		engine Injection direct	engine Injection direct
Engine cooling system		Water	Water
Electric circuit			
Battery voltage		12 V	12 V
12V Battery capacity		120 Ah	120 Ah
<b>Fransmission</b>			
Transmission type		Hydrostatic	Hydrostatic
Number of gears (forward / reverse)		2 / 2	2/2
Max. travel speed		24.90 km/h	15 mph
Drawbar pull		7900 daN	7900 daN
Parking brake		Automatic Negative Hand-brake	Automatic Negative Hand-brake
Service brake		Hydraulic	Hydraulic
Hydraulics			
Hydraulic pump type		Gear pump	Gear pump
Hydraulic flow		115 l/min	30 US gpm
Hydraulic Pressure		270 bar	3916 PSI
Fank capacities			
Engine oil		8.50 l	2 US gal
Hydraulic oil		150 I	40 US gal
uel tank		130 l	34 US gal
Diesel Exhaust fluid (AdBlue® type)		19	5 US gal
loise and vibration			
loise at driving position (LpA)		79.70 dB	79.70 dB
loise to environment (LwA)		105 dB	105 dB
/ibration to whole hand/arm		< 2.50 m/s²	< 2.50 m/s <sup>2</sup>
Miscellaneous		2.55 11/5	2.00 Hy 0
Controls		2 Joysticks	2 Joysticks
		2 Juyanuna	2 Joyantka
Safety cab homologation		ROPS - FOPS level 2 cab	ROPS - FOPS level 2 cab

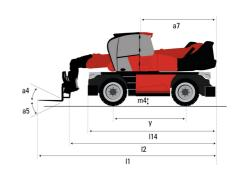
# MRT 2545 Easy T4 S1 360° - Dimensional drawing





l14

H12 Wa3 b15 b7 h17 a9 m5



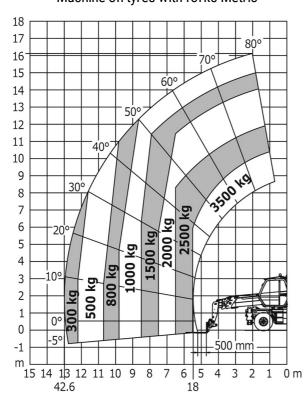
Other data	
Length of frame	
Wheelbase	
Ground clearance	
Counterweight offset (turret at 90°)	
Tilt-up angle	
Tilt-down angle	
Overall length at stabilisers	
Outer frame turning radius	
Outer turning radius (with forks)	
Overall width with stabilisers extended	
Overall height	
Frame leveling corrector	
Ground clearance under front tires on stabilizers	

Medic
4.71 m
2.73 m
0.32 m
3.03 m
10 °
107 °
4.71 m
4.62 m
6.80 m
4.98 m
3.02 m
+/- 8 °
0.22 m

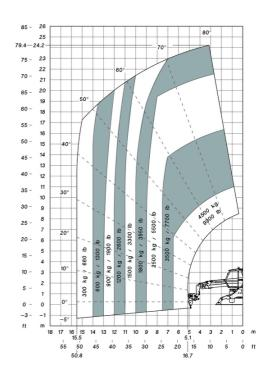
15 ft 5 in
8 ft 11 in
1 ft 1 in
9 ft 11 in
10 °
107 °
15 ft 5 in
15 ft 2 in
22 ft 4 in
16 ft 4 in
9 ft 11 in
+/- 8 °
9 in

# MRT 2545 Easy T4 S1 360° - Load chart

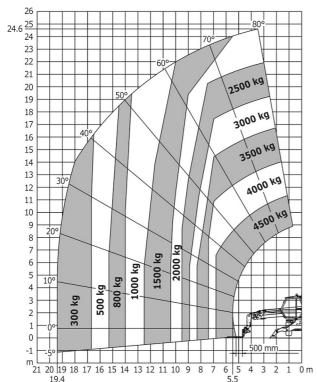
# Machine on tyres with forks Metric



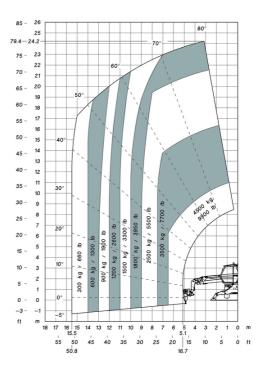
# Machine on lowered stabilisers with winch 5000 kg Imperial



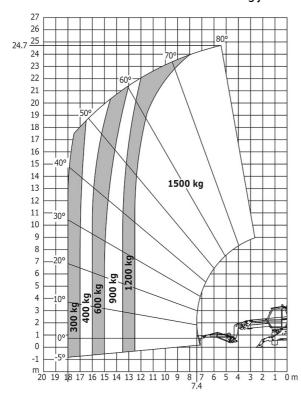




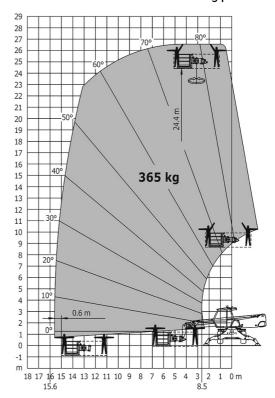
### Machine on lowered stabilisers with winch 5000 kg Metric



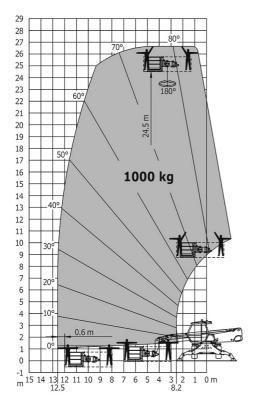
### Machine on lowered stabilisers with 1500 kg jib Metric



### Machine on lowered stabilisers with 365 kg platform Metric



# Machine on lowered stabilisers with 1000 kg platform Metric







#### **Head Office**

B.P. 249 - 430 rue de l'Aubinière 44150 Ancenis Cedex - France Tel: +33 (0)2 40 09 10 11 - Fax: +33 (0)2 40 09 10 97 www.manitou.com



This publication provides a description of the configuration versions and options for Manitou products, which may differ for equipment. The equipment presented in this brochure may be part of a series, as an option, or it may not be available, depending on the versions. Manitou reserves the right, at any time and without notice, to amend the specifications described and represented. The specifications provided do not bind the manufacturer. For more details, please contact your Manitou agent. This is not a contractually binding document. The presentation of the products is not contractually binding. List of specifications non-exhaustive. The logos as well as the visual identity of the company are owned by Manitou and cannot be used without authorisation. All rights reserved. The photos and diagrams contained in this brochure are only provided for consultation and information purposes.

MANITOU BF SA - Limited company with board of directors - Share capital: 39,668,399 euros - 857 802 508 RCS Nantes