Technical sheet:

# **MT 1840 EASY ST5**

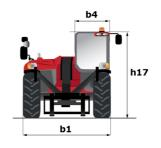


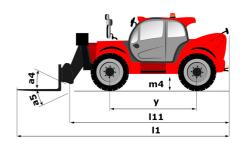


|   |       | <b>MT 1840 EASY ST5</b> CT   | eated on April 24, 2024 at 11:53:36 PM U         |
|---|-------|--|--|
| Capacities                                  |       | Metric   | Imperial   |
| Max. capacity                               |       | 4000 kg  | 8818 lb  |
| Max. lifting height                         |       | 17.55 m  | 57 ft 7 in                                       |
| Max. outreach                               |       | 13.08 m  | 42 ft 11 in                                      |
| Breakout force with bucket                  |       | 7400 daN   | 7400 daN   |
| Weight and dimensions                       |       |  |  |
| Overall length to carriage                  | l11   | 6.15 m   | 20 ft 2 in                                       |
| Length to face of forks                     | 12    | 6.27 m   | 20 ft 7 in                                       |
| Overall width                               | b1    | 2.36 m   | 7 ft 9 in  |
| Overall height                              | h17   | 2.45 m   | 8 ft   |
| Wheelbase                                   | у     | 3.07 m   | 10 ft 1 in                                       |
| Ground clearance                            | m4    | 0.37 m   | 1 ft 3 in  |
| Overall cab width                           | b4    | 0.89 m   | 2 ft 11 in                                       |
|   | a4    | 16 °   | 16 °   |
| Tilt-up angle                               |       |  |  |
| Tilt-down angle                             | a5    | 110 °  | 110 °  |
| External turning radius (over tyres)        | Wa1   | 3.94 m   | 12 ft 11 in                                      |
| Unladen weight (with forks)                 |       | 11710 kg   | 25816 lb   |
| Overall weight                              |       | 11710 kg   | 25816 lb   |
| Tires type                                  |       | Pneumatic 400 (00 and 100 to 1 | Pneumatic 400 (00 and 400 to                     |
| Standard tires                              |       | Alliance 400/80 - 24 - 162A8   | Alliance 400/80 - 24 - 162A8                     |
| Forks length / width / section              | l/e/s | 1200 mm x 125 mm / 45 mm   | 47 in x 5 in / 2 in                              |
| Performances                                |       |  |  |
| Lifting                                     |       | 17.50 s  | 17.50 s  |
| Lowering                                    |       | 13.10 s  | 13.10 s  |
| Extension                                   |       | 16.50 s  | 16.50 s  |
| Retraction                                  |       | 16.60 s  | 16.60 s  |
| Crowd                                       |       | 4.80 s   | 4.80 s   |
| Dump  |       | 4.20 s   | 4.20 s   |
| Engine                                      |       |  |  |
| Engine brand                                |       | Deutz  | Deutz  |
| Engine norm                                 |       | Stage V / Tier 4 final   | Stage V / Tier 4 final                           |
| Engine model                                |       | TD 3.6 L   | TD 3.6 L   |
| Number of cylinders / Capacity of cylinders |       | 4 - 3621 cm³   | 4 - 221 in³                                      |
| I.C. Engine power rating - Power            |       | 75 Hp / 55.40 kW   | 75 Hp / 55.40 kW                                 |
| Max. torque / Engine rotation               |       | 340 Nm @ 1600 rpm  | 251 ft/lbs @ 1600 rpm                            |
| Drawbar pull (Laden)                        |       | 8320 daN   | 8320 daN   |
| Transmission                                |       |  |  |
| Transmission type                           |       | Torque converter   | Torque converter                                 |
| Number of gears (forward / reverse)         |       | 4 / 4  | 4 / 4  |
| Max. travel speed                           |       | 24.90 km/h   | 15 mph   |
| Parking brake                               |       | Automatic parking brake  | Automatic parking brake                          |
|   |       | Oil-immersed multi-discs braking on front & rear   | Oil-immersed multi-discs braking on front & real |
| Service brake                               |       | axles  | axles  |
| Hydraulics                                  |       |  |  |
| Hydraulic pump type                         |       | Gear pump  | Gear pump  |
| Hydraulic flow / Pressure                   |       | 106 l/min-270 bar  | 28 US gpm-3916 PSI                               |
| Tank capacities                             |       |  |  |
| Engine oil                                  |       | 7.50 l   | 2 US gal   |
| Hydraulic oil                               |       | 135 I  | 36 US gal  |
| Fuel tank                                   |       | 140 I  | 37 US gal  |
| Noise and vibration                         |       |  |  |
| Noise at driving position (LpA)             |       | 79 dB  | 79 dB  |
| Noise to environment (LwA)                  |       | 102 dB   | 102 dB   |
| Vibration on hands/arms                     |       | < 2.50 m/s <sup>2</sup>  | < 2.50 m/s²                                      |
| Miscellaneous                               |       | ~ 2.00 III/ 5  | · 2.00 III/3                                     |
|   |       | 2/2  | 2/2  |
| Steering wheels (front / rear)              |       | 2/2  | 2/2  |
| Drive wheels (front / rear)                 |       | 2 / 2  | 2 / 2  |
| Safety / Safety cab homologation            |       | Standard EN 15000 / ROPS - FOPS level 2 cab  | Standard EN 15000 / ROPS - FOPS level 2 cab      |
| Controls                                    |       | JSM  | JSM  |

# MT 1840 easy ST5 - Dimensional drawing

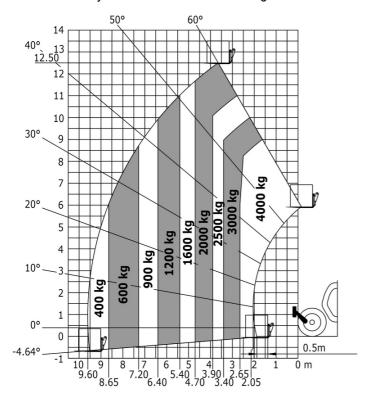




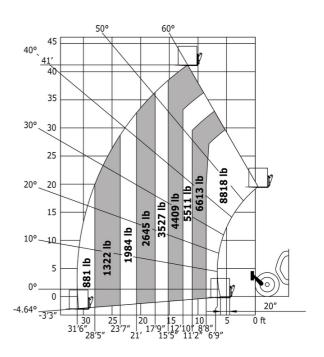


## MT 1840 easy ST5 - Load chart

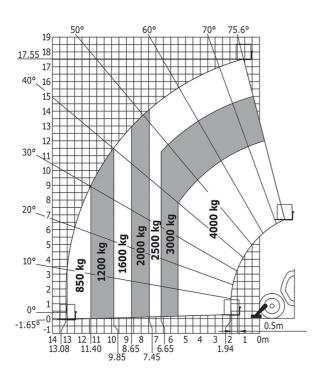
### Machine on tyres with forks - with levelling device Metric



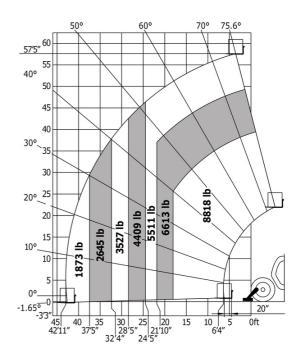
#### Machine on tyres with forks Imperial



#### Machine on lowered stabilisers with forks Metric



### Machine on lowered stabilisers with forks Imperial







#### **Head Office**

B.P. 249 - 430 rue de l'Aubinière 44150 Ancenis Cedex - France Tel: +33 (0)2 40 09 10 11 - Fax: +33 (0)2 40 09 10 97 www.manitou.com



This publication provides a description of the configuration versions and options for Manitou products, which may differ for equipment. The equipment presented in this brochure may be part of a series, as an option, or it may not be available, depending on the versions. Manitou reserves the right, at any time and without notice, to amend the specifications described and represented. The specifications provided do not bind the manufacturer. For more details, please contact your Manitou agent. This is not a contractually binding document. The presentation of the products is not contractually binding. List of specifications non-exhaustive. The logos as well as the visual identity of the company are owned by Manitou and cannot be used without authorisation. All rights reserved. The photos and diagrams contained in this brochure are only provided for consultation and information purposes.

MANITOU BF SA - Limited company with board of directors - Share capital: 39,668,399 euros - 857 802 508 RCS Nantes