Technical sheet:

TJ 65



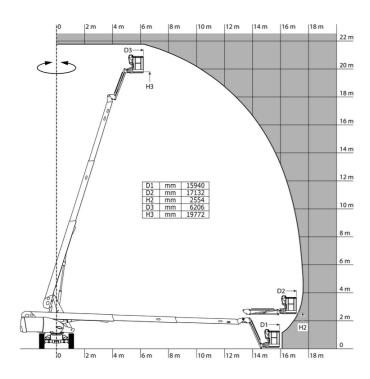


| | | 1363 (| siedled off April 23, 2024 at 3.22.10 AW 0 |
|---|---------|---|---|
| Capacities | | Metric | Imperial |
| Working height | h21 | 21.77 m | 71 ft 5 in |
| Floor height (access) | h20 | 0.39 m | 1 ft 3 in |
| Platform height | h7 | 19.77 m | 64 ft 10 in |
| Max. outreach | | 17.63 m | 57 ft 10 in |
| Pendular arm rotation (top / bottom) | | +69 ° / -66 ° | +69 ° / -66 ° |
| Furret rotation | | 360 ° | 360 ° |
| Platform rotation (right / left) | | 90 ° / 90 ° | 90 ° / 90 ° |
| Number of people (indoor) | | 2 | 2 |
| Weight and dimensions | | | |
| Platform weight* | | 11850 kg | 26125 lb |
| Platform dimensions (length x width) | lp / ep | 2.10 m x 0.80 m | 6 ft 11 in x 2 ft 7 in |
| Overall length | l1 | 9.80 m | 32 ft 2 in |
| Overall width | b1 | 2.48 m | 8 ft 2 in |
| Overall height | h17 | 2.66 m | 8 ft 9 in |
| Overall length (stowed) | 19 | 7.29 m | 23 ft 11 in |
| Overall height (stowed) ** | h18 | 2.72 m | 8 ft 11 in |
| lib length | l13 | 2 m | 6 ft 7 in |
| Counterweight offset (turret at 90°) | a7 | 1.35 m | 4 ft 5 in |
| Counterweight Oversize / Reach | | 1.34 m | 4 ft 5 in |
| external turning radius | Wa3 | 6.19 m | 20 ft 4 in |
| Ground clearance at centre of wheelbase | m2 | 0.44 m | 1 ft 5 in |
| Vheelbase | ٧ | 2.80 m | 9 ft 2 in |
| Performances | | | |
| Drive speed - stowed | | 4.40 km/h | 3 mph |
| Drive speed - raised | | 1 km/h | 0.62 mph |
| Gradeability | | 40 % | 40 % |
| Wheels | | | |
| Fires type | | Solid Tires Cured-On | Solid Tires Cured-On |
| Standard tires | | 40 x 14 in / 1025 x 365 mm | 40 x 14 in / 1025 x 365 mm |
| Prive wheels (front / rear) | | 2/2 | 2 / 2 |
| Steering wheels (front / rear) | | 2 / 0 | 2 / 0 |
| Braking wheels (front / rear) | | 0 / 2 | 0 / 2 |
| Engine/Battery | | | |
| ingine brand / model | | Kubota - D1803-CR-TIE4B | Kubota - D1803-CR-TIE4B |
| C. Engine power rating / Power | | 49.60 Hp / 37 kW | 49.60 Hp / 37 kW |
| Miscellaneous | | | |
| Ground Pressure | | 18.20 dan/cm2 | 264 PSI |
| lydraulic Pressure | | 340 bar | 4931 PSI |
| lydraulic tank capacity | | 94 | 25 US gal |
| ruel tank | | 72 | 19 US gal |
| fibration on hands/arms | | < 0.50 m/s² | < 0.50 m/s ² |
| Standards compliance | | 0.00 11,0 | 3.55 1175 |
| This machine is in compliance with: | | ANSI A92.20-2018 CSA B354.6 ICES-002-Issue 6 Standard Canadian EMC | ANSI A92.20-2018 CSA B354.6 ICES-002-Issue 6 Standard Canadian EMC |

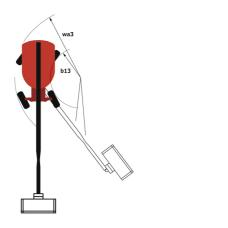
^{*}Varies according to options and standards of the country to which the machine is delivered ** According to "REDUCE cycle" $\,$

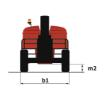
TJ 65 - Load chart

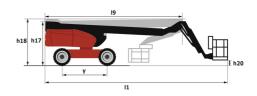
Load Chart for MEWP Metric



TJ 65 - Dimensional drawing







Equipment

4 simultaneous movements 4 wheel drive Audible alarm and illuminated indicator lamp (leveling, overload, lowering) Backup electrical pump Continuous turret rotation Differential locking on rear axle Drive enable Easy Manager Electronic platform compensation Emergency stop button in platform and on frame Engine mounted on sliding platform Front axle with limited slip Fuel gauge with low level indicator Fully galvanized basket with demountable floor Hour meter Integrated diagnostic assistance Leveling unlocking Management via engine speed bearing Oscillating front axle Proportional controls

| Optional |
|---|
| 110 V American plug with differential circuit breaker |
| Biodegradable oil |
| Coded anti-start |
| Cold weather kit |
| Electric generator |
| High-float tires 1046 x 444 / 41x18LL22.5 |
| Key lock on fuel tank |
| Non-marking tyres |
| Remote control for transport |
| SMS : Safe Man System |
| Screen protection on the lower box control |
| Water predisposition |
| Welder ready package |
| Working light |





Head Office

B.P. 249 - 430 rue de l'Aubinière 44150 Ancenis Cedex - France Tel: +33 (0)2 40 09 10 11 - Fax: +33 (0)2 40 09 10 97 www.manitou.com



This publication provides a description of the configuration versions and options for Manitou products, which may differ for equipment. The equipment presented in this brochure may be part of a series, as an option, or it may not be available, depending on the versions. Manitou reserves the right, at any time and without notice, to amend the specifications described and represented. The specifications provided do not bind the manufacturer. For more details, please contact your Manitou agent. This is not a contractually binding document. The presentation of the products is not contractually binding. List of specifications non-exhaustive. The logos as well as the visual identity of the company are owned by Manitou and cannot be used without authorisation. All rights reserved. The photos and diagrams contained in this brochure are only provided for consultation and information purposes.

MANITOU BF SA - Limited company with board of directors - Share capital: 39,668,399 euros - 857 802 508 RCS Nantes