Technical sheet:

TJ 65



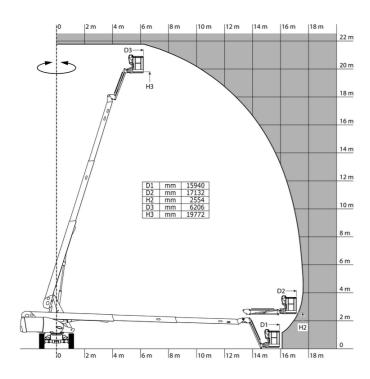


		1365 Gleated off April 27, 2024 at 5.49.54 AM of		
Capacities		Metric	Imperial	
Working height	h21	21.77 m	71 ft 5 in	
Floor height (access)	h20	0.39 m	1 ft 3 in	
Platform height	h7	19.77 m	64 ft 10 in	
Max. outreach		17.63 m	57 ft 10 in	
Pendular arm rotation (top / bottom)		+69 ° / -66 °	+69 ° / -66 °	
Turret rotation		360 °	360 °	
Platform rotation (right / left)		90 ° / 90 °	90 ° / 90 °	
Number of people (indoor)		2	2	
Weight and dimensions				
Platform weight*		11850 kg	26125 lb	
Platform dimensions (length x width)	lp / ep	2.10 m x 0.80 m	6 ft 11 in x 2 ft 7 in	
Overall length	l1	9.80 m	32 ft 2 in	
Overall width	b1	2.48 m	8 ft 2 in	
Overall height	h17	2.66 m	8 ft 9 in	
Overall length (stowed)	19	7.29 m	23 ft 11 in	
Overall height (stowed)	h18	2.72 m	8 ft 11 in	
lib length	l13	2 m	6 ft 7 in	
Counterweight offset (turret at 90°)	a7	1.35 m	4 ft 5 in	
Counterweight Oversize / Reach		1.34 m	4 ft 5 in	
external tuming radius	Wa3	6.19 m	20 ft 4 in	
Ground clearance at centre of wheelbase	m2	0.44 m	1 ft 5 in	
Vheelbase	у	2.80 m	9 ft 2 in	
Performances				
Drive speed - stowed		4.40 km/h	3 mph	
Drive speed - raised		1 km/h	0.62 mph	
Gradeability		40 %	40 %	
Wheels				
Fires type		Solid Tires Cured-On	Solid Tires Cured-On	
Standard tires		40 x 14 in / 1025 x 365 mm	40 x 14 in / 1025 x 365 mm	
rive wheels (front / rear)		2/2	2 / 2	
Steering wheels (front / rear)		2/0	2 / 0	
Braking wheels (front / rear)		0 / 2	0 / 2	
Ingine/Battery				
Engine brand / model		Kubota - D1803-CR-TIE4B	Kubota - D1803-CR-TIE4B	
C. Engine power rating / Power		49.60 Hp / 37 kW	49.60 Hp / 37 kW	
/iscellaneous				
Ground Pressure		18.20 dan/cm2	264 PSI	
lydraulic Pressure		340 bar	4931 PSI	
lydraulic tank capacity		94	25 US gal	
ruel tank		72	19 US gal	
/ibration on hands/arms		< 0.50 m/s ²	< 0.50 m/s ²	
Standards compliance		2.23 111,0	3.00, 0	
This machine is in compliance with:		ANSI A92.20-2018 CSA B354.6 ICES-002-Issue 6 Standard Canadian EMC	ANSI A92.20-2018 CSA B354.6 ICES-002-Issue Standard Canadian EMC	

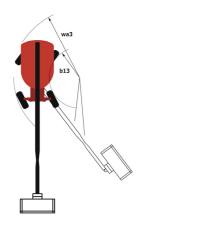
^{*}Varies according to options and standards of the country to which the machine is delivered ** According to "REDUCE cycle" $\,$

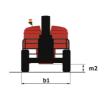
TJ 65 - Load chart

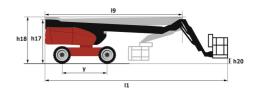
Load Chart for MEWP Metric



TJ 65 - Dimensional drawing







Equipment

4 simultaneous movements 4 wheel drive Audible alarm and illuminated indicator lamp (leveling, overload, lowering) Backup electrical pump Continuous turret rotation Differential locking on rear axle Drive enable Easy Manager Electronic platform compensation Emergency stop button in platform and on frame Engine mounted on sliding platform Front axle with limited slip Fuel gauge with low level indicator Fully galvanized basket with demountable floor Hour meter Integrated diagnostic assistance Leveling unlocking Management via engine speed bearing Oscillating front axle Proportional controls

Optional 110 V American plug with differential circuit breaker Biodegradable oil Coded anti-start Cold weather kit Electric generator High-float tires 1046 x 444 / 41x18LL22.5 Key lock on fuel tank Non-marking tyres Remote control for transport SMS: Safe Man System Screen protection on the lower box control Water predisposition Welder ready package Working light





Head Office

B.P. 249 - 430 rue de l'Aubinière 44150 Ancenis Cedex - France Tel: +33 (0)2 40 09 10 11 - Fax: +33 (0)2 40 09 10 97 www.manitou.com



This publication provides a description of the configuration versions and options for Manitou products, which may differ for equipment. The equipment presented in this brochure may be part of a series, as an option, or it may not be available, depending on the versions. Manitou reserves the right, at any time and without notice, to amend the specifications described and represented. The specifications provided do not bind the manufacturer. For more details, please contact your Manitou agent. This is not a contractually binding document. The presentation of the products is not contractually binding. List of specifications non-exhaustive. The logos as well as the visual identity of the company are owned by Manitou and cannot be used without authorisation. All rights reserved. The photos and diagrams contained in this brochure are only provided for consultation and information purposes.

MANITOU BF SA - Limited company with board of directors - Share capital: 39,668,399 euros - 857 802 508 RCS Nantes