Technical sheet :

# TJ 65



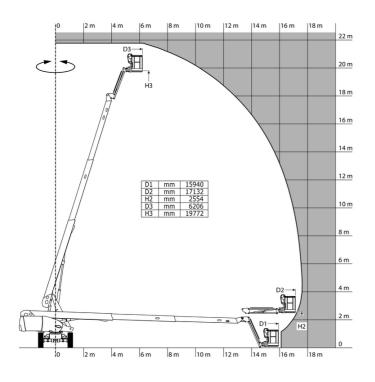


	тлев Created on April 20, 2024 at 4:11:18 AM U		
Capacities		Metric	Imperial
Vorking height	h21	21.77 m	71 ft 5 in
loor height (access)	h20	0.39 m	1 ft 3 in
atform height	h7	19.77 m	64 ft 10 in
ax. outreach		17.63 m	57 ft 10 in
endular arm rotation (top / bottom)		+69 ° / -66 °	+69 ° / -66 °
urret rotation		360 °	360 °
atform rotation (right / left)		90 ° / 90 °	90 ° / 90 °
umber of people (indoor)		2	2
leight and dimensions			
atform weight*		11850 kg	26125 lb
atform dimensions (length x width)	lp / ep	2.10 m x 0.80 m	6 ft 11 in x 2 ft 7 in
verall length	11	9.80 m	32 ft 2 in
verall width	b1	2.48 m	8 ft 2 in
verall height	h17	2.66 m	8 ft 9 in
verall length (stowed)	19	7.29 m	23 ft 11 in
verall height (stowed) **	h18	2.72 m	8 ft 11 in
iblength	113	2 m	6 ft 7 in
ounterweight offset (turret at 90°)	a7	1.35 m	4 ft 5 in
ounterweight Oversize / Reach		1.34 m	4 ft 5 in
xternal turning radius	Wa3	6.19 m	20 ft 4 in
round clearance at centre of wheelbase	m2	0.44 m	1 ft 5 in
/heelbase	v	2.80 m	9 ft 2 in
erformances			
rive speed - stowed		4.40 km/h	3 mph
rive speed - raised		1 km/h	0.62 mph
radeability		40 %	40 %
/heels			
ires type		Solid Tires Cured-On	Solid Tires Cured-On
andard tires		40 x 14 in / 1025 x 365 mm	40 x 14 in / 1025 x 365 mm
rive wheels (front / rear)		2/2	2 / 2
teering wheels (front / rear)		2/0	2/0
raking wheels (front / rear)		0/2	0 / 2
ngine/Battery			
ngine brand / model		Kubota - D1803-CR-TIE4B	Kubota - D1803-CR-TIE4B
C. Engine power rating / Power		49.60 Hp / 37 kW	49.60 Hp / 37 kW
iscellaneous			
round Pressure		18.20 dan/cm2	264 PSI
vdraulic Pressure		340 bar	4931 PSI
ydraulic tank capacity		941	25 US gal
uel tank		721	19 US gal
bration on hands/arms		< 0.50 m/s <sup>2</sup>	< 0.50 m/s <sup>2</sup>
tandards compliance			
his machine is in compliance with:		ANSI A92.20-2018 CSA B354.6 ICES-002-Issue 6 Standard Canadian EMC	ANSI A92.20-2018 CSA B354.6 ICES-002-Issue Standard Canadian EMC

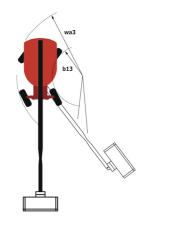
\*Varies according to options and standards of the country to which the machine is delivered \*\* According to "REDUCE cycle"  $\,$ 

### TJ 65 - Load chart

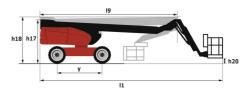
### Load Chart for MEWP Metric



## TJ 65 - Dimensional drawing







# Equipment

#### Standard

4 simultaneous movements 4 wheel drive Audible alarm and illuminated indicator lamp (leveling, overload, lowering) Backup electrical pump Continuous turret rotation Differential locking on rear axle Drive enable Easy Manager Electronic platform compensation Emergency stop button in platform and on frame Engine mounted on sliding platform Front axle with limited slip Fuel gauge with low level indicator Fully galvanized basket with demountable floor Hour meter Integrated diagnostic assistance Leveling unlocking Management via engine speed bearing Oscillating front axle Proportional controls

#### Optional

110 V American plug with differential circuit breaker
Biodegradable oil
Coded anti-start
Cold weather kit
Electric generator
High-float tires 1046 x 444 / 41x18LL22.5
Key lock on fuel tank
Non-marking tyres
Remote control for transport
SMS : Safe Man System
Screen protection on the lower box control
Water predisposition
Welder ready package
Working light



Head Office B.P. 249 - 430 rue de l'Aubinière 44150 Ancenis Cedex - France Tel: +33 (0)2 40 09 10 11 - Fax: +33 (0)2 40 09 10 97 www.manitou.com



This publication provides a description of the configuration versions and options for Manitou products, which may differ for equipment. The equipment presented in this brochure may be part of a series, as an option, or it may not be available, depending on the versions. Manitou reserves the right, at any time and without notice, to amend the specifications described and represented. The specifications provided do not bind the manufacturer. For more details, please contact your Manitou agent. This is not a contractually binding document. The presentation of the products is not contractually binding. List of specifications non-exhaustive. The logos as well as the visual identity of the company are owned by Manitou and cannot be used without authorisation. All rights reserved. The photos and diagrams contained in this brochure are only provided for consultation and information purposes.

MANITOU BF SA - Limited company with board of directors - Share capital: 39,668,399 euros - 857 802 508 RCS Nantes