Technical sheet:

MHT 790 ST5

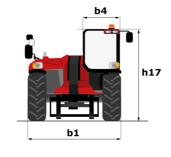


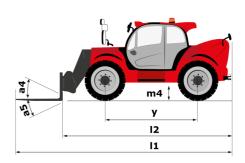


	MHT 790 ST5 Created on April 23, 2024 at 7:54:58	AIVI U
Capacities	Imperial	
Max. capacity	19842 lb	
Load center of gravity	c 24 in	
Max. lifting height	22 ft 4 in	
Max. outreach	12 ft 2 in	
Veight and dimensions		
Overall length	l1 21 ft	
Inladen weight (with forks)	29013 lb	
Ground clearance	m4 1 ft 5 in	
Vheelbase	y 9 ft 5 in	
ength to face of forks	12 17 ft 1 in	
Overall width	b1 8 ft 1 in	
Overall height	h17 8 ft 4 in	
Overall cab width	b4 3 ft 1 in	
ilt-down angle	a5 109°	
ilt-up angle	a4 15°	
external turning radius (over tyres)	Wa1 15 ft 6 in	
orks length / width / section	1/e/s 47 in x 8 in / 2 in	
Vheels		
lumber of front wheels / rear wheels	2/2	
Drive wheels (front / rear)	2/2	
Steering mode	2 wheel steer, 4 wheel steer, Crab mo	ode
Engine		
ingine brand	Yanmar	
ingine norm	Stage V / Tier 4	
ingine model	4TN107FHT-5SMUF	
Number of cylinders / Capacity of cylinders	4 - 279 in ³	
.C. Engine power rating / Power	143 Hp / 105 kW	
Max. torque / Engine rotation	444 ft/lbs@1500 rpm	
Engine cooling system	Water	
Battery voltage	12 V	
Drawbar pull	10050 daN	
Fransmission	10000 dulii	
Fransmission type	Hydrostatic	
Number of gears (forward / reverse)	2/2	
Max. travel speed	27 mph	
Parking brake	Automatic negative parking brake	
	Oil-immersed multi-discs braking on fron	
Service brake	axles	t a ica
Gradeability (laden / unladen)	48.10 % / 37.40 %	
lydraulics		
lydraulic pump type	Variable displacement pump	
lydraulic flow - Pressure	49 US gpm - 3916 PSI	
Tank capacities		
Engine oil	3 US gal	
lydraulic oil	40 US gal	
uel tank	44 US gal	
Diesel Exhaust fluid (AdBlue® type)	5 US gal	
Noise and vibration		
Noise at driving position (LpA)	75 dB	
Noise to environment (LwA)	107 dB	
/ibration on hands/arms	< 2.50 m/s ²	
Miscellaneous		
Safety cab homologation	ROPS - FOPS level 2 cab	
Controls	JSM	

MHT 790 ST5 - Dimensional drawing

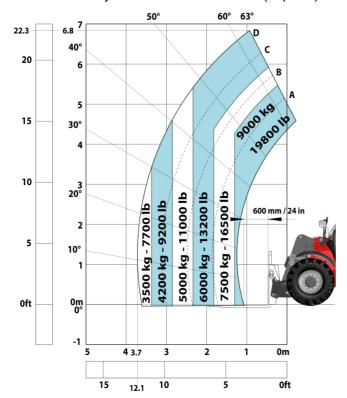




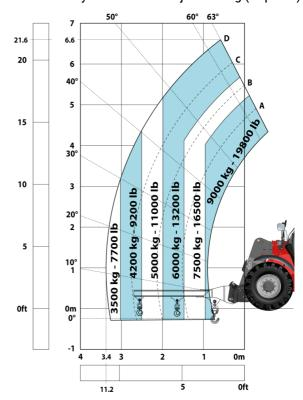


MHT 790 ST5 - Load chart

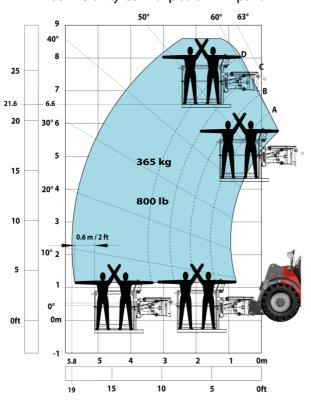
Machine on tyres with forks LC 600 mm (Imperial)



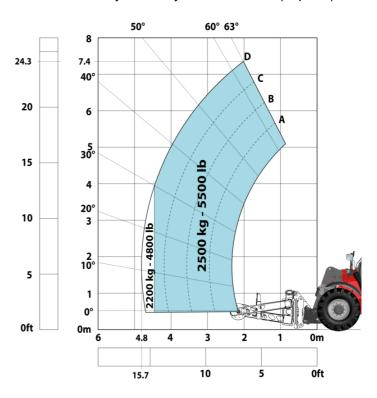
Machine on tyres with 3-hook jib 9000 kg (Imperial)



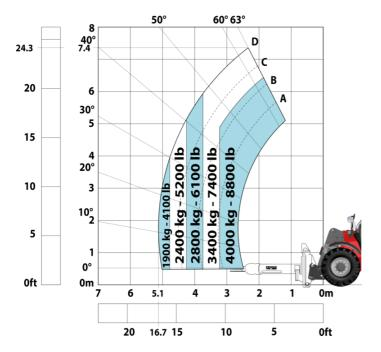
Machine on tyres with platform Imperial



Machine on tyres with tyre handler TH 49 (Imperial)



Machine on tyres with cylinder handler CH 4 (Imperial)







Head Office

B.P. 249 - 430 rue de l'Aubinière 44150 Ancenis Cedex - France Tel: +33 (0)2 40 09 10 11 - Fax: +33 (0)2 40 09 10 97 www.manitou.com



This publication provides a description of the configuration versions and options for Manitou products, which may differ for equipment. The equipment presented in this brochure may be part of a series, as an option, or it may not be available, depending on the versions. Manitou reserves the right, at any time and without notice, to amend the specifications described and represented. The specifications provided do not bind the manufacturer. For more details, please contact your Manitou agent. This is not a contractually binding document. The presentation of the products is not contractually binding. List of specifications non-exhaustive. The logos as well as the visual identity of the company are owned by Manitou and cannot be used without authorisation. All rights reserved. The photos and diagrams contained in this brochure are only provided for consultation and information purposes.

MANITOU BF SA - Limited company with board of directors - Share capital: 39,668,399 euros - 857 802 508 RCS Nantes