Technical sheet:

MRT 2570

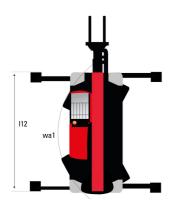
VISION +

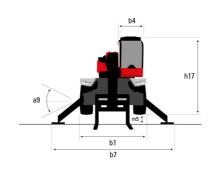


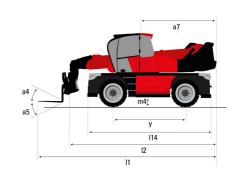


	MRT 2570 Created on April 26, 2024 at 5:28:21 PM
Capacities	Metric
Max. capacity	7000 kg
Max. lifting height	24.80 m
Max. outreach	20.50 m
Weight and dimensions	
Overall length (with forks)	l1 8.87 m
ength to face of forks	12 7.67 m
Overall width	b1 2.50 m
Overall height	h17 3.10 m
verall cab width	b4 0.96 m
round clearance	m4 0.38 m
/heelbase	y 3.25 m
ïlt-up angle	a4 12 °
ïlt-down angle	a5 110°
Turret rotation	360 °
verall weight	21300 kg
orks length / width / section	I / e / s 1200 mm x 125 mm x 60 mm
/heels	
tandard tires	445/65 R22,5
rive wheels (front / rear)	2 / 2
teering mode	2 wheel steer, 4 wheel steer, Crab mode
tabilisers	
tabs Type	Telescopic Duplex
Controls with stabs	Stabs Commands Individual or Simultaneous
ingine in the second se	
ngine brand	Yanmar
ngine norm	Stage V / Tier 4
ngine model	4TN107FTT-6SMU1
C. Engine power rating / Power	173 Hp / 127 kW
fax. torque / Engine rotation (min)	805 Nm @ 1500 rpm
lumber of cylinders - Capacity of cylinders	4 - 4567 cm³
Engine cooling system	Water cooled
Electric circuit	Hutel booked
Number of batteries / Battery voltage	2 x 12 V
2V Battery capacity	120 Ah
lattery starting current	(EN)850 A
ransmission	
ransmission type	Hydrostatic
Searbox / Number of gears (forward) / Number of gears (reverse)	Speedshift / 2 / 2
lax. travel speed	40 km/h
rawbar pull	9200 daN
Parking brake	Automatic negative parking brake
ervice brake	Oil-immersed multi-discs braking on front & rea
	axles
Performances	
radeability (laden / unladen)	32.40 % / 41.40 %
ydraulics	
lydraulic pump type	Variable displacement pump
lydraulic flow	185 l/min
lydraulic Pressure	350 bar
ank capacities	
ngine oil	13
ydraulic oil	300 I
yuraunic on uel tank	
	3201
iesel Exhaust fluid (AdBlue® type)	241
oise and vibration	
loise at driving position (LpA)	67 dB
loise to environment (LwA)	108 dB
ibration to whole hand/arm	< 2.50 m/s²
fiscellaneous	
	0.10
teering wheels (front / rear)	2/2
ontrols Safety cab homologation	2 / Z 2 Joysticks ROPS - FOPS level 2 cab

MRT 2570 - Dimensional drawing





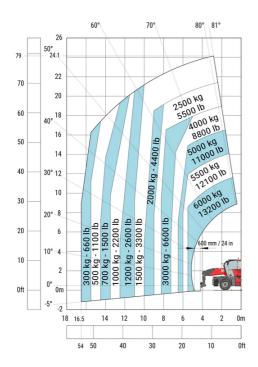


Other data	
Length of frame	
Wheelbase	
Ground clearance	
Counterweight offset (turret at 90°)	
J (,	
Tilt-up angle	
Tilt-down angle	
Overall length at stabilisers	
External turning radius (over tyres)	
Overall width with stabilisers extended	
Overall height	
Frame leveling corrector	
Ground clearance under front tires on stabilizers	

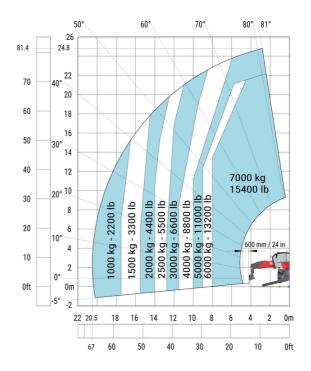
	Metric
l14	5.92 m
у	3.25 m
m4	0.38 m
a7	3.45 m
a4	12 °
a5	110°
l12	5.62 m
Wa1	4.63 m
b7	6.04 m
h17	3.10 m
a9	+/- 7 °
m5	0.45 m

MRT 2570 - Load chart

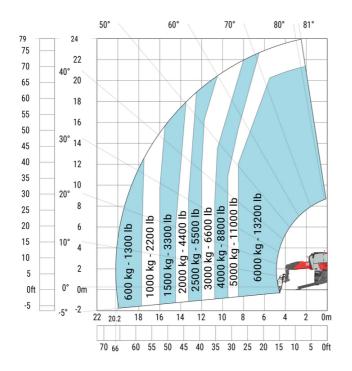
Machine on tyres with forks Metric

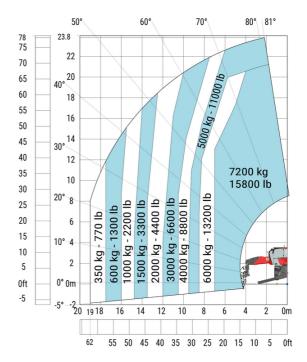


Machine on lowered stabilisers with forks Metric



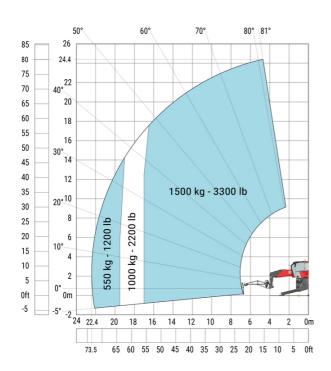
Machine on lowered stabilisers with winch 6000 kg (Metric) Machine on lowered stabilisers with winch 7200 kg (metric)

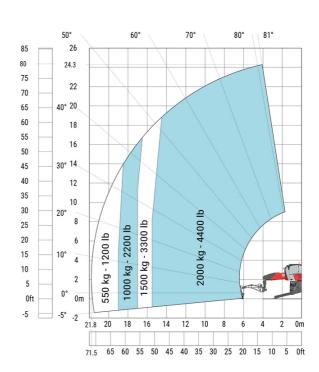




Machine on lowered stabilisers with 1500 kg jib Metric

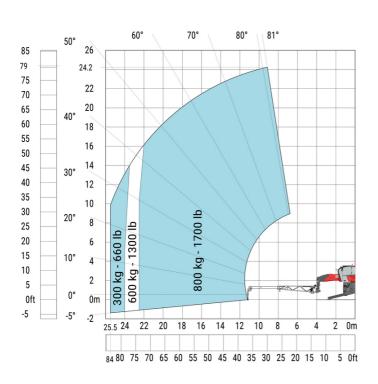
Machine on lowered stabilisers with 2000 kg jib (Metric)

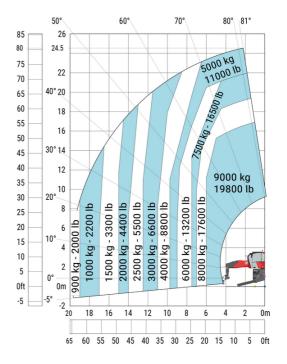




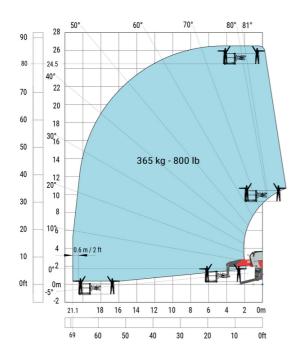
Machine on lowered stabilisers with extensible jib with winch (Metric)

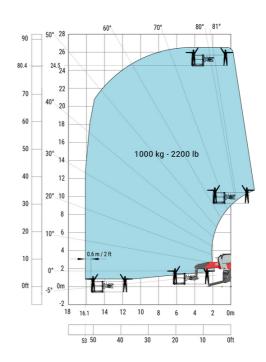
Machine on lowered stabilisers with hook 9000 kg (Metric)





Machine on lowered stabilisers with 365 kg platform Metric Machine on lowered stabilisers with 1000 kg platform Metric









Head Office

B.P. 249 - 430 rue de l'Aubinière 44150 Ancenis Cedex - France Tel: +33 (0)2 40 09 10 11 - Fax: +33 (0)2 40 09 10 97 www.manitou.com



This publication provides a description of the configuration versions and options for Manitou products, which may differ for equipment. The equipment presented in this brochure may be part of a series, as an option, or it may not be available, depending on the versions. Manitou reserves the right, at any time and without notice, to amend the specifications described and represented. The specifications provided do not bind the manufacturer. For more details, please contact your Manitou agent. This is not a contractually binding document. The presentation of the products is not contractually binding. List of specifications non-exhaustive. The logos as well as the visual identity of the company are owned by Manitou and cannot be used without authorisation. All rights reserved. The photos and diagrams contained in this brochure are only provided for consultation and information purposes.

MANITOU BF SA - Limited company with board of directors - Share capital: 39,668,399 euros - 857 802 508 RCS Nantes