Technical sheet:

## **MRT-X 2145**

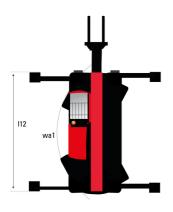
#### **VISION**

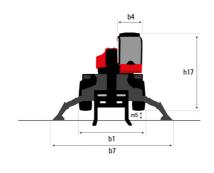


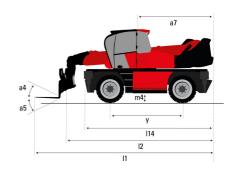


MRT-X 2145 Created on July 3, 20		25 at 7:42 PM UT	
Capacities	Metric		
Max. capacity	4500 kg		
Max. lifting height	20.60 m		
Maximum outreach	18 m		
Weight and dimensions			
Overall length (with forks)	I1 7.93 m		
Length to face of forks	l2 6.73 m		
Overall width	b1 2.48 m		
Overall height	h17 3.04 m	3.04 m	
Overall cab width	b4 0.96 m		
Ground clearance	m4 0.37 m		
Wheelbase	y 2.73 m		
Tilt-up angle	a4 10 °		
Tilt-down angle	a5 107 °		
Turret rotation	400 °		
Overall weight	14900 kg	g	
Forks length / width / section	I / e / s 1200 mm x 125 mi	m x 50 mm	
Wheels			
Standard tires	18-19,5		
Drive wheels (front / rear)	2/2		
Steering mode	2 wheel steer, 4 wheel s	teer, Crab mode	
Stabilisers			
Stabilizers Type	Spider Typ		
Controls with stabs	Stabs Commands Individu	al or Simultaneous	
Engine			
Engine brand		Deutz	
Engine norm	Stage III/		
Engine model		TCD 3.6 L4	
I.C. Engine power rating / Power		116 Hp / 85 kW	
Max. torque / Engine rotation (min)	-	460 Nm @ 1600 rpm	
Number of cylinders - Capacity of cylinders	4 - 3620 c		
Engine cooling system	Water cool	lea	
Electric circuit	2 x 12 V	,	
Number of batteries / Battery voltage  12V Battery capacity			
Battery starting current		120 Ah (EN)850 A	
Transmission	(E11)030	<u> </u>	
Transmission type	Hydrostat	ic	
Number of gears (forward / reverse)	2/2		
Max. travel speed		40 km/h	
Drawbar pull		97000 daN	
Parking brake		Automatic negative parking brake	
		Oil-immersed multi-discs braking on front & rear	
Service brake	axles	<u> </u>	
Performances			
Gradeability (laden / unladen)	48.70 % / 49.	.80 %	
Hydraulics			
Hydraulic pump type		Variable displacement pump	
Hydraulic flow	116 I/mi		
Hydraulic Pressure	275 bar		
Tank capacities			
Engine oil	111		
Fuel tank	133 I		
Noise and vibration			
Noise at driving position (LpA)	68 dB		
Noise to environment (LwA)	106 dB		
Vibration on hands/arms	< 2.50 m/	S²	
Miscellaneous			
Steering wheels (front / rear)	2/2		
Controls	2 Joystick		
Cab certification	Cabin ROPS - FOI		
Attachment recognition system (E-Reco)	Standard	1	

## MRT-X 2145 - Dimensional drawing





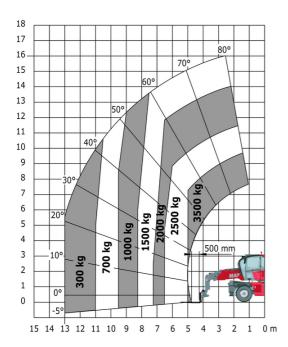


Other data	
Length of frame	
Wheelbase	
Ground clearance	
Counterweight offset (turret at 90°)	
Tilt-up angle	
Tilt-down angle	
Overall length at stabilisers	
External turning radius (over tyres)	
Overall width with stabilisers extended	
Overall height	
Ground clearance under front tires on stabilizers	

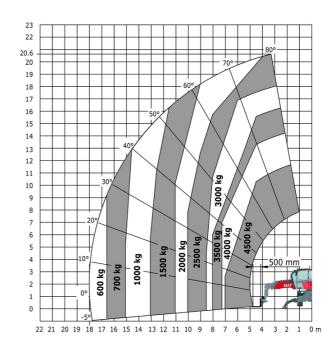
	Metric
l14	4.97 m
у	2.73 m
m4	0.37 m
a7	2.50 m
a4	10 °
a5	107 °
l12	4.71 m
Wa1	4.16 m
b7	4.98 m
h17	3.04 m
m5	0.18 m

### MRT-X 2145 - Load chart

### Machine on tires with forks Metric

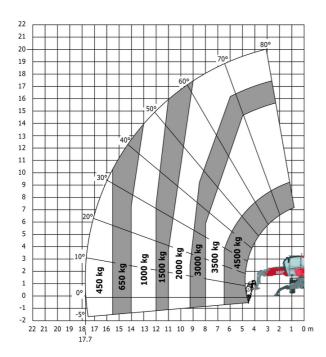


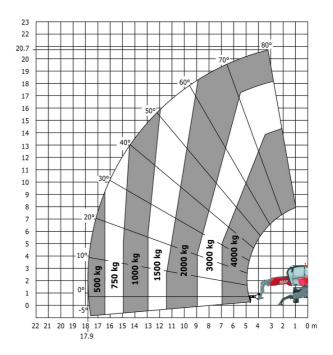
### Machine on lowered stabilisers with forks Metric



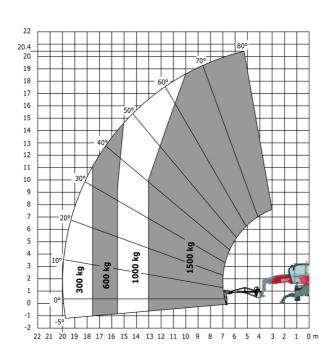
Machine on lowered stabilisers with winch 5000 kg Metric

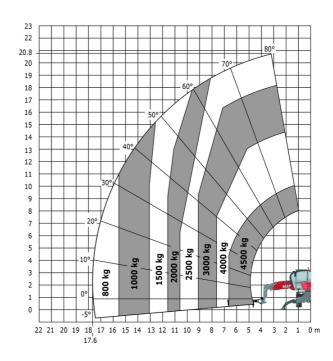
Machine on lowered stabilisers with 4000 kg jib (Metric)



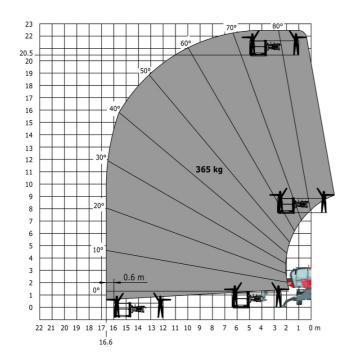


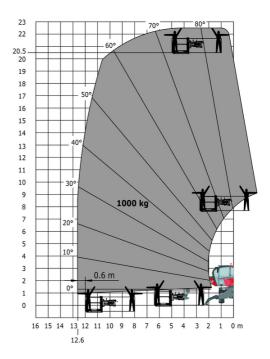
Machine on lowered stabilisers with 1500 kg jib with winch Machine on lowered stabilisers with hook 5000 kg (Metric) (Metric)





# Machine on lowered stabilisers with 365 kg platform Metric Machine on lowered stabilisers with 1000 kg platform Metric









#### **Head Office**

B.P. 249 - 430 rue de l'Aubinière 44150 Ancenis Cedex - France Tel: +33 (0)2 40 09 10 11 - Fax: +33 (0)2 40 09 10 97 www.manitou.com



This publication provides a description of the configuration versions and options for Manitou products, which may differ for equipment. The equipment presented in this brochure may be part of a series, as an option, or it may not be available, depending on the versions. Manitou reserves the right, at any time and without notice, to amend the specifications described and represented. The specifications provided do not bind the manufacturer. For more details, please contact your Manitou agent. This is not a contractually binding document. The presentation of the products is not contractually binding. List of specifications non-exhaustive. The logos as well as the visual identity of the company are owned by Manitou and cannot be used without authorisation. All rights reserved. The photos and diagrams contained in this brochure are only provided for consultation and information purposes.

MANITOU BF SA - Limited company with board of directors - Share capital: 39,668,399 euros - 857 802 508 RCS Nantes