Technical sheet :



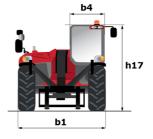


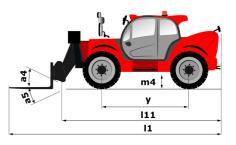


	мт 1840 Created on April 20, 2024 at 7:23:38 AM
Capacities	Metric
Max. capacity	4000 kg
fax. lifting height	17.55 m
lax. outreach	13.08 m
reakout force with bucket	7766 daN
/eight and dimensions	
	111 6 15 m
verall length to carriage	l11 6.15 m
ength to face of forks	l2 6.27 m
verall width	b1 2.36 m
verall height	h17 2.45 m
heelbase	y 3.07 m
round clearance	m4 0.37 m
verall cab width	b4 0.89 m
ilt-up angle	a4 12 °
ilt-down angle	a5 114 °
xternal turning radius (over tyres)	Wa1 3.94 m
nladen weight (with forks)	11870 kg
verall weight	11800 kg
ires type	Pneumatic
tandard tires	Alliance 400/80 - 24 - 162A8
orks length / width / section	l / e / s 1200 mm x 125 mm / 45 mm
erformances	
	16 s
ifting	
owering	12 s
xtension	16 s
etraction	13 s
rowd	4 s
ump	4 s
ingine	
ngine brand	Perkins
ngine norm	Stage IV / Tier 4 Final
ngine model	854F-E34TA
umber of cylinders / Capacity of cylinders	4 - 3400 cm³
C. Engine power rating - Power	100 Hp / 75 kW
lax. torque / Engine rotation	430 Nm @ 1400 rpm
rawbar pull (Laden)	6680 daN
ransmission	
ransmission type	Torque converter
umber of gears (forward / reverse)	4 / 4
lax. travel speed	24.90 km/h
arking brake	Automatic parking brake
ervice brake	Oil-immersed multi-discs braking on front & axles
ydraulics	
ydraulic pump type	Gear pump
ydraulic flow / Pressure	
,	167 l/min-270 bar
ank capacities	
ngine oil	7.50
ydraulic oil	135
uel tank	140 l
EF tank capacity	21.60
oise and vibration	
oise at driving position (LpA)	78 dB
oise to environment (LwA)	103 dB
ibration on hands/arms	< 2.50 m/s²
liscellaneous	
teering wheels (front / rear)	2/2
rive wheels (front / rear)	2/2
afety / Safety cab homologation	Standard EN 15000 / ROPS - FOPS level 2 c
area, reality sub-homologation	

MT 1840 - Dimensional drawing



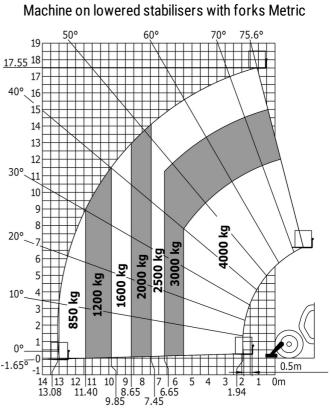




MT 1840 - Load chart

Machine on tyres with forks - with levelling device Metric

50° 60° 14 40° 0° 13 <u>12.50</u> 12 11 10 30° 9 8 4000 kg 7 1600 kg 2000 kg 2500 kg 3000 kg 20° 6 5 120Ó kg 4 900 kg 600 kg 10° .3 400 kg 2 1 0° 0 0.5m -4.64°_ -1 10 9 9.60 8.65 8 7 6 5 4 3 2 7.20 5.40 3.90 2.65 6.40 4.70 3.40 2.05 1 0 m





Head Office B.P. 249 - 430 rue de l'Aubinière 44150 Ancenis Cedex - France Tel: +33 (0)2 40 09 10 11 - Fax: +33 (0)2 40 09 10 97 www.manitou.com



This publication provides a description of the configuration versions and options for Manitou products, which may differ for equipment. The equipment presented in this brochure may be part of a series, as an option, or it may not be available, depending on the versions. Manitou reserves the right, at any time and without notice, to amend the specifications described and represented. The specifications provided do not bind the manufacturer. For more details, please contact your Manitou agent. This is not a contractually binding document. The presentation of the products is not contractually binding. List of specifications non-exhaustive. The logos as well as the visual identity of the company are owned by Manitou and cannot be used without authorisation. All rights reserved. The photos and diagrams contained in this brochure are only provided for consultation and information purposes.

MANITOU BF SA - Limited company with board of directors - Share capital: 39,668,399 euros - 857 802 508 RCS Nantes