Technical sheet :





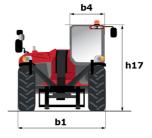


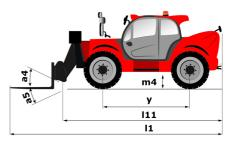
мт 1840	Created on April	19. 2024 at	10:31:15	PM UTC

Capacities	Metric
Max. capacity	4000 kg
fax. lifting height	17.55 m
fax. outreach	13.08 m
reakout force with bucket	7766 daN
Veight and dimensions	
)verall length to carriage	l11 6.15 m
ength to face of forks	l2 6.27 m
Verall width	b1 2.36 m
)verall height	h17 2.45 m
Vheelbase	y 3.07 m
Fround clearance	m4 0.37 m
Iverall cab width	b4 0.89 m
ilt-up angle	a4 12 °
ilt-down angle	a5 114 °
xternal turning radius (over tyres)	Wa1 3.94 m
Inladen weight (with forks)	11870 kg
verall weight	11800 kg
ires type tandard tires	Pneumatic Alliance 400/80 - 24 - 162A8
	Ailiance 400/80 - 24 - 162A8 I / e / s 1200 mm x 125 mm / 45 mm
orks length / width / section	17 e7 s 1200 mm x 125 mm 7 45 mm
lerformances	
ifting	16 s
owering	12 s
xtension	16 s
letraction	13 s
rowd	4 s
Jump	4 s
ingine	
ingine brand	Perkins
ingine norm	Stage IV / Tier 4 Final
ingine model	854F-E34TA
lumber of cylinders / Capacity of cylinders	4 - 3400 cm³
C. Engine power rating - Power	100 Hp / 75 kW
Aax. torque / Engine rotation	430 Nm @ 1400 rpm
Drawbar pull (Laden)	6680 daN
ransmission	
ransmission type	Torque converter
lumber of gears (forward / reverse)	4 / 4
fax. travel speed	24.90 km/h
Parking brake	Automatic parking brake
Service brake	Oil-immersed multi-discs braking on front
	axles
lydraulics	
lydraulic pump type	Gear pump
lydraulic flow / Pressure	167 l/min-270 bar
ank capacities	
ngine oil	7.50 1
lydraulic oil	135 I
uel tank	140 I
EF tank capacity	21.60
oise and vibration	
oise at driving position (LpA)	78 dB
loise to environment (LwA)	103 dB
ibration on hands/arms	< 2.50 m/s ²
/iscellaneous	
teering wheels (front / rear)	2/2
Drive wheels (front / rear)	2/2
Safety / Safety cab homologation	Standard EN 15000 / ROPS - FOPS level 2
Controls	JSM

MT 1840 - Dimensional drawing



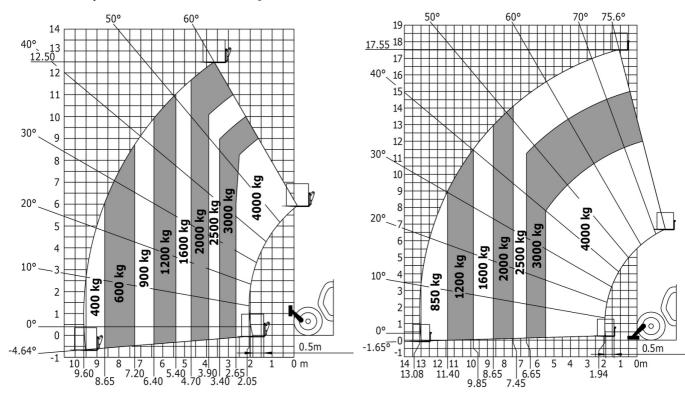




MT 1840 - Load chart

Machine on tyres with forks - with levelling device Metric

Machine on lowered stabilisers with forks Metric







Head Office B.P. 249 - 430 rue de l'Aubinière 44150 Ancenis Cedex - France Tel: +33 (0)2 40 09 10 11 - Fax: +33 (0)2 40 09 10 97 www.manitou.com



This publication provides a description of the configuration versions and options for Manitou products, which may differ for equipment. The equipment presented in this brochure may be part of a series, as an option, or it may not be available, depending on the versions. Manitou reserves the right, at any time and without notice, to amend the specifications described and represented. The specifications provided do not bind the manufacturer. For more details, please contact your Manitou agent. This is not a contractually binding document. The presentation of the products is not contractually binding. List of specifications non-exhaustive. The logos as well as the visual identity of the company are owned by Manitou and cannot be used without authorisation. All rights reserved. The photos and diagrams contained in this brochure are only provided for consultation and information purposes.

MANITOU BF SA - Limited company with board of directors - Share capital: 39,668,399 euros - 857 802 508 RCS Nantes