Technical sheet:

# **MT 1840**

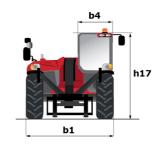


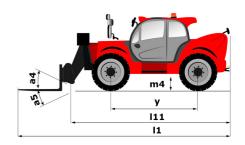


	<b>MT 1840</b> Created on 26 April 2024 at 1:51:50	мт 1840 Created on 26 April 2024 at 1:51:50 PM UTC	
Capacities	Metric		
Max. capacity	4000 kg		
Max. lifting height	17.55 m		
Max. outreach	13.08 m		
Breakout force with bucket	7766 daN		
Weight and dimensions			
Overall length to carriage	l11 6.15 m		
Length to face of forks	12 6.27 m		
Overall width	b1 2.36 m		
Overall height	h17 2.45 m		
Wheelbase	y 3.07 m		
Ground clearance	m4 0.37 m		
Overall cab width	b4 0.89 m		
Tilt-up angle	a4 12 °		
Tilt-down angle	a5 114 °		
	Wa1 3.94 m		
External turning radius (over tyres)			
Unladen weight (with forks)	11870 kg		
Overall weight	11800 kg		
Tires type	Pneumatic 40000 04 40000		
Standard tires	Alliance 400/80 - 24 - 162A8		
Forks length / width / section	I / e / s 1200 mm x 125 mm / 45 mm		
Performances			
Lifting	16 s		
Lowering	12 s		
Extension	16 s		
Retraction	13 s		
Crowd	4 s		
Dump	4 s		
Engine			
Engine brand	Perkins		
Engine norm	Stage IV / Tier 4 Final		
Engine model	854F-E34TA		
Number of cylinders / Capacity of cylinders	4 - 3400 cm <sup>3</sup>		
I.C. Engine power rating - Power	100 Hp / 75 kW		
Max. torque / Engine rotation	430 Nm @ 1400 rpm		
Drawbar pull (Laden)	6680 daN		
Transmission			
Transmission type	Torque converter		
Number of gears (forward / reverse)	4 / 4		
Max. travel speed	24.90 km/h		
Parking brake	Automatic parking brake		
Service brake	Oil-immersed multi-discs braking on front	t & rear	
	axles		
Hydraulics			
Hydraulic pump type	Gear pump		
Hydraulic flow / Pressure	167 I/min-270 bar		
Tank capacities			
Engine oil	7.50		
Hydraulic oil	135		
Fuel tank	140 l		
DEF tank capacity	21.60		
Noise and vibration			
Noise at driving position (LpA)	78 dB		
Noise to environment (LwA)	103 dB		
Vibration on hands/arms	< 2.50 m/s <sup>2</sup>		
Miscellaneous			
Steering wheels (front / rear)	2/2		
Drive wheels (front / rear)	2/2		
Safety / Safety cab homologation	Standard EN 15000 / ROPS - FOPS level 2	2 cah	
Controls	JSM		
<del></del>	33141		

## MT 1840 - Dimensional drawing







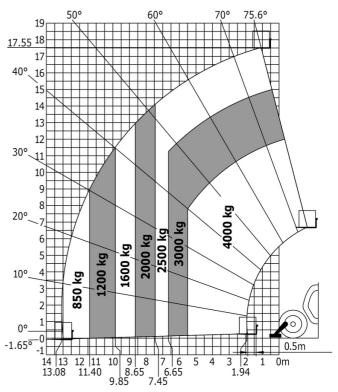
### MT 1840 - Load chart

Machine on tyres with forks - with levelling device Metric

### 40° 12 11 10 30° 9 1600 kg 2000 kg 2500 kg 3000 kg 20° 5 1200 kg 900 kg/ 600 kg 10° 0 0.5m -4.64° -10 9 9.60 8.65

8 7 6 5 4 3 2 7.20 5.40 3.90 2.65 6.40 4.70 3.40 2.05

### Machine on lowered stabilisers with forks Metric







#### **Head Office**

B.P. 249 - 430 rue de l'Aubinière 44150 Ancenis Cedex - France Tel: +33 (0)2 40 09 10 11 - Fax: +33 (0)2 40 09 10 97 www.manitou.com



This publication provides a description of the configuration versions and options for Manitou products, which may differ for equipment. The equipment presented in this brochure may be part of a series, as an option, or it may not be available, depending on the versions. Manitou reserves the right, at any time and without notice, to amend the specifications described and represented. The specifications provided do not bind the manufacturer. For more details, please contact your Manitou agent. This is not a contractually binding document. The presentation of the products is not contractually binding. List of specifications non-exhaustive. The logos as well as the visual identity of the company are owned by Manitou and cannot be used without authorisation. All rights reserved. The photos and diagrams contained in this brochure are only provided for consultation and information purposes.

MANITOU BF SA - Limited company with board of directors - Share capital: 39,668,399 euros - 857 802 508 RCS Nantes