Technical sheet:

MT 1840

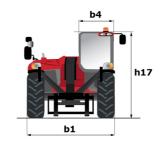


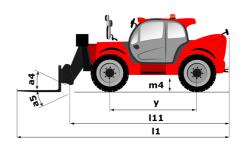


	MT 1840 Crea	ted on April 18, 2024 at 12:10:55 AM L
Capacities		Metric
Max. capacity		4000 kg
Max. lifting height		17.55 m
Max. outreach		13.08 m
Breakout force with bucket		7766 daN
Weight and dimensions		
Overall length to carriage	l11	6.15 m
ength to face of forks	12	6.27 m
Overall width	b1	2.36 m
Overall height	h17	2.45 m
Wheelbase	у	3.07 m
Ground clearance	m4	0.37 m
Overall cab width	b4	0.89 m
Filt-up angle	a4	12 °
Tilt-down angle	a5	114 °
	Wa1	3.94 m
External turning radius (over tyres)	WdI	
Jnladen weight (with forks)		11870 kg
Overall weight		11800 kg
Fires type		Pneumatic
Standard tires	17.7	Alliance 400/80 - 24 - 162A8
orks length / width / section	l/e/s	1200 mm x 125 mm / 45 mm
Performances		
ifting		16 s
owering		12 s
extension		16 s
Retraction		13 s
Crowd		4 s
Dump		4 s
Engine		
Engine brand		Perkins
Engine norm		Stage IV / Tier 4 Final
ingine model		854F-E34TA
Number of cylinders / Capacity of cylinders		4 - 3400 cm³
.C. Engine power rating - Power		100 Hp / 75 kW
Max. torque / Engine rotation		430 Nm @ 1400 rpm
Drawbar pull (Laden)		6680 daN
Transmission		
Transmission type		Torque converter
Number of gears (forward / reverse)		4 / 4
Max. travel speed		24.90 km/h
Parking brake		Automatic parking brake
Service brake		Oil-immersed multi-discs braking on front & rea
		axles
tydraulics		
lydraulic pump type		Gear pump
lydraulic flow / Pressure		167 l/min-270 bar
Tank capacities		
ingine oil		7.50 l
łydraulic oil		135 l
iuel tank		140 l
DEF tank capacity		21.60 l
loise and vibration		
loise at driving position (LpA)		78 dB
Noise to environment (LwA)		103 dB
fibration on hands/arms		< 2.50 m/s ²
Aiscellaneous		
Steering wheels (front / rear)		2 / 2
		2/2
Drive wheels (front / rear) Safety / Safety cab homologation		2 / 2 Standard EN 15000 / ROPS - FOPS level 2 cab

MT 1840 - Dimensional drawing





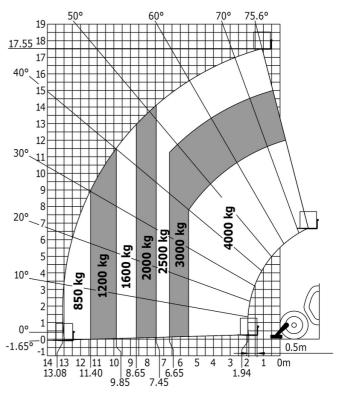


MT 1840 - Load chart

Machine on tyres with forks - with levelling device Metric

40° 12 11 10 30° 9 1600 kg 2000 kg 2500 kg 3000 kg 20° 5 1200 kg 900 kg/ 600 kg 10° 0 0.5m -4.64° -10 9 9.60 8.65 8 7 6 5 4 3 2 7.20 5.40 3.90 2.65 6.40 4.70 3.40 2.05

Machine on lowered stabilisers with forks Metric







Head Office

B.P. 249 - 430 rue de l'Aubinière 44150 Ancenis Cedex - France Tel: +33 (0)2 40 09 10 11 - Fax: +33 (0)2 40 09 10 97 www.manitou.com



This publication provides a description of the configuration versions and options for Manitou products, which may differ for equipment. The equipment presented in this brochure may be part of a series, as an option, or it may not be available, depending on the versions. Manitou reserves the right, at any time and without notice, to amend the specifications described and represented. The specifications provided do not bind the manufacturer. For more details, please contact your Manitou agent. This is not a contractually binding document. The presentation of the products is not contractually binding. List of specifications non-exhaustive. The logos as well as the visual identity of the company are owned by Manitou and cannot be used without authorisation. All rights reserved. The photos and diagrams contained in this brochure are only provided for consultation and information purposes.

MANITOU BF SA - Limited company with board of directors - Share capital: 39,668,399 euros - 857 802 508 RCS Nantes