Technical sheet:

MT 1840 A

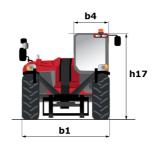


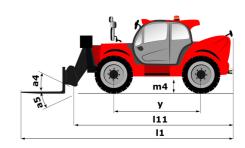


	MT 1840 A Created on April 26, 2024 at 5:33:47 AM
Capacities	Imperial
Max. capacity	8818 lb
Max. lifting height	57 ft 7 in
Max. outreach	42 ft 11 in
Breakout force with bucket	7706 daN
Weight and dimensions	
Overall length to carriage	111 20 ft 2 in
Length to face of forks	12 20 ft 7 in
Overall width	b1 7 ft 9 in
Overall height	h17 8 ft
Wheelbase	y 10 ft 1 in
Ground clearance	m4 1 ft 3 in
Overall cab width	b4 2 ft 11 in
Tilt-up angle	
Tilt-down angle	a5 114 °
External turning radius (over tyres)	Wa1 12 ft 11 in
Overall weight	27337 lb
Unladen weight (with man basket)	27888 lb
Tires type	Pneumatic
Standard tires	Alliance 400/80 - 24 - 162A8
Forks length / width / section	I / e / s 47 in x 5 in / 2 in
Performances	
Lifting	14.20 s
Lowering	14.60 s
Extension	18.60 s
Retraction	15 s
Crowd	5.10 s
Dump	4.80 s
Engine	
Engine brand	Perkins
Engine norm	Stage IV / Tier 4 Final
Engine model	854F-E34TA
Number of cylinders / Capacity of cylinders	4 - 207 in ³
I.C. Engine power rating - Power	102 Hp / 75 kW
Max. torque / Engine rotation	317 ft/lbs @ 1400 rpm
Drawbar pull (Laden)	6680 daN
Transmission	0000 0011
Transmission type	Torque converter
Number of gears (forward / reverse)	4 / 4
Max. travel speed	15 mph
	Automatic parking brake
Parking brake	Oil-immersed multi-discs braking on front & re
Service brake	axles
Hydraulics	
Hydraulic pump type	Gear pump
Hydraulic flow / Pressure	28 US gpm-3916 PSI
Tank capacities	
Engine oil	2 US gal
Hydraulic oil	36 US gal
Fuel tank	37 US gal
	-
DEF tank capacity	6 US gal
Noise and vibration	70 JD
Noise at driving position (LpA)	78 dB
Noise to environment (LwA)	103 dB
Vibration on hands/arms	< 2.50 m/s ²
Compatible platform	
Platform capacity	Q 2205 lb
Number of people	3
Platform dimensions (length x width)	lp / ep 16404 ft 2 in x 3937 ft
Platform weight*	2535 lb
Miscellaneous	
Steering wheels (front / rear)	2 / 2
Drive wheels (front / rear)	2/2
Safety / Safety cab homologation	Standard EN 15000 / ROPS - FOPS level 2 cat
Controls	JSM

MT 1840 A - Dimensional drawing



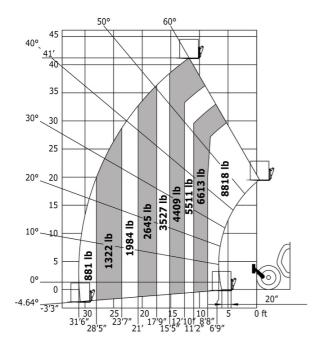


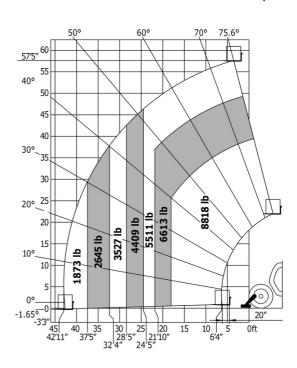


MT 1840 A - Load chart

Machine on tyres with forks - with levelling device Imperial

Machine on lowered stabilisers with forks Imperial









Head Office

B.P. 249 - 430 rue de l'Aubinière 44150 Ancenis Cedex - France Tel: +33 (0)2 40 09 10 11 - Fax: +33 (0)2 40 09 10 97 www.manitou.com



This publication provides a description of the configuration versions and options for Manitou products, which may differ for equipment. The equipment presented in this brochure may be part of a series, as an option, or it may not be available, depending on the versions. Manitou reserves the right, at any time and without notice, to amend the specifications described and represented. The specifications provided do not bind the manufacturer. For more details, please contact your Manitou agent. This is not a contractually binding document. The presentation of the products is not contractually binding. List of specifications non-exhaustive. The logos as well as the visual identity of the company are owned by Manitou and cannot be used without authorisation. All rights reserved. The photos and diagrams contained in this brochure are only provided for consultation and information purposes.

MANITOU BF SA - Limited company with board of directors - Share capital: 39,668,399 euros - 857 802 508 RCS Nantes