Technical sheet:

220 TJ ST5



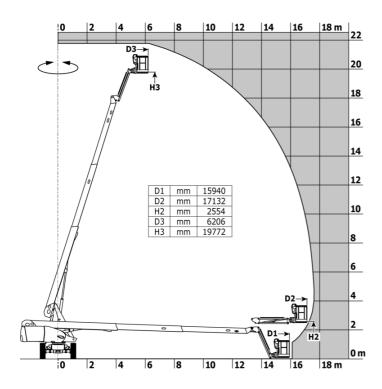


	220 TJST5 Created on A	220 TJ ST5 Created on August 30, 2025 at 4:06 AM UTC	
Capacities		Metric	
Working height	h21	21.77 m	
Platform height	h7	19.77 m	
Maximum outreach		17.63 m	
Pendular arm rotation (top / bottom)		+69 ° / -66 °	
Platform capacity	Q	230 kg	
Turret rotation		360 °	
Platform rotation (right / left)		90°/90°	
Number of people (indoor / outdoor)		2 / 2	
Weight and dimensions			
Platform weight*		11850 kg	
Platform dimensions (length x width)	lp / ep	2.10 m x 0.76 m	
Floor height (access)	h20	0.39 m	
Overall length	l1	9.81 m	
Overall width	b1	2.48 m	
Overall height	h17	2.66 m	
Overall length (stowed)	19	7.29 m	
Overall height (stowed)	h18 ***	2.72 m	
Jib length	l13	2 m	
Counterweight offset (turret at 90Ű)	a7	1.35 m	
External turning radius	Wa3	6.19 m	
Ground clearance at centre of wheelbase	m2	0.44 m	
Wheelbase	у	2.80 m	
Performances			
Drive speed - stowed		4.40 km/h	
Drive speed - raised		1 km/h	
Gradeability		40 %	
Permissible leveling		4 °	
Wheels			
Tires type		Solid Tires Cured-On	
Drive wheels (front / rear)		2 / 2	
Steering wheels (front / rear)		2 / 0	
Braking wheels (front / rear)		0 / 2	
Engine/Battery			
Engine brand / model		Yanmar - 3TNV88C	
Engine norm		Stage V	
I.C. Engine power rating / Power		37 Hp / 27.50 kW	
Miscellaneous			
Ground Pressure		18.20 dan/cm2	
Hydraulic Pressure		340 bar	
Hydraulic tank capacity		94	
Fuel tank		72 I	
Noise to environment (LwA)		< 105 dB	
Standards compliance			
This machine is in compliance with:		n directives: 2006/42/EC- Machinery EN280:2013) - 2004/108/EC (EMC)	
		, ,,	

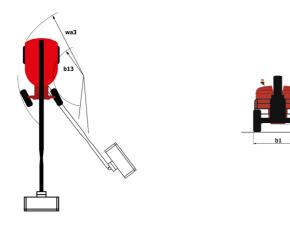
imes Varies according to options and standards of the country to which the machine is delivered

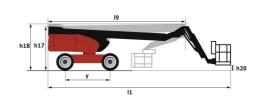
220 TJ ST5 - Load chart

Load Chart for MEWP Metric



220 TJ ST5 - Dimensional drawing





Equipment

Standard

230V Predisposition

4 simultaneous movements

4 wheel drive

Audible alarm and illuminated indicator lamp (leveling, overload, lowering)

Backup electrical pump

Connected machine

Continuous turret rotation

Differential locking on rear axle

Easy fast slinging system

Electronic platform compensation

Emergency stop button in platform and on frame

Engine mounted on sliding platform

Engine with DPF (Diesel Particulate Filter)

Front axle with limited slip

Fuel gauge with low level indicator

Fully galvanized basket with removable floor - Width: 2100 mm (6 ft. 11 in.)

Hour meter

Integrated diagnostic assistance

LED rotating beacon

LS pump

Large color screen on turret

Leveling unlocking

Oscillating front axle

Proportional controls

Stop & Go system

Optional

110 or 230V plug with differential circuit breaker

Battery blanket

Battery cut-off

Biodegradable hydraulic oil - Grade 32

Engine Block Heater

Engine compartment with key lock

Galvanized basket with side swing gate - Width: 2100 mm (6 ft. 11 in.)

Hydraulic oil for cold temperature

Key lock on fuel tank

Non marking solid tyres

On-board generator (3,5 or 5 kW)

Personalized paintwork

Remote control for transport

Safety kit - Hamess + helmet

Safety valve

Screen protection on the lower box control

Secondary Protection System (SPS)

Socket 230 V + differential circuit breaker

Solid tyres cured-on

Spark arrester

Turret orientation information

Water predisposition

Working light





Head Office

B.P. 249 - 430 rue de l'Aubinière 44150 Ancenis Cedex - France Tel: +33 (0)2 40 09 10 11 - Fax: +33 (0)2 40 09 10 97 www.manitou.com



This publication provides a description of the configuration versions and options for Manitou products, which may differ for equipment. The equipment presented in this brochure may be part of a series, as an option, or it may not be available, depending on the versions. Manitou reserves the right, at any time and without notice, to amend the specifications described and represented. The specifications provided do not bind the manufacturer. For more details, please contact your Manitou agent. This is not a contractually binding document. The presentation of the products is not contractually binding. List of specifications non-exhaustive. The logos as well as the visual identity of the company are owned by Manitou and cannot be used without authorisation. All rights reserved. The photos and diagrams contained in this brochure are only provided for consultation and information purposes.

MANITOU BF SA - Limited company with board of directors - Share capital: 39,668,399 euros - 857 802 508 RCS Nantes