Technical sheet:

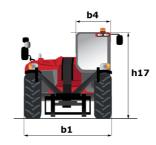
MT 1440

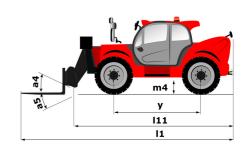




	MT 1440 Greated on April 20, 2024 at 5.40.11 An
Capacities	Imperial
Max. capacity	8818 lb
Max. lifting height	44 ft 5 in
Max. outreach	31 ft
Breakout force with bucket	7895 daN
Veight and dimensions	
verall length to carriage	l11 19 ft 9 in
ength to face of forks	l2 20 ft 1 in
verall width	b1 7 ft 9 in
Overall height	h17 8 ft
Vheelbase	y 10 ft 1 in
Fround clearance	m4 1 ft 3 in
Overall cab width	b4 2 ft 11 in
ilt-up angle	a4 12 °
ilt-down angle	a5 114°
external turning radius (over tyres)	Wa1 12 ft 11 in
Inladen weight (with forks)	24119 lb
verall weight	24692 lb
ires type	Pneumatic
Standard tires	Alliance 400/80 - 24 - 162A8
orks length / width / section	1/e/s 47 in x 5 in / 2 in
rame leveling corrector	a9 63 °
Performances	
ifting	15.90 s
owering	12.10 s
ixtension	17.10 s
etraction	12.70 s
Crowd	4.30 s
Dump	3.90 s
Engine	
Engine brand	Perkins
Engine norm	Stage IV / Tier 4 Final
Engine model	854F-E34TAN
Number of cylinders / Capacity of cylinders	4 - 207 in ³
C. Engine power rating - Power	100 Hp / 75 kW
Max. torque / Engine rotation	317 ft/lbs @ 1400 rpm
Drawbar pull (Laden)	8090 daN
Electric circuit	
2V Battery capacity	120 Ah
Transmission	
ransmission type	Torque converter
lumber of gears (forward / reverse)	4 / 4
Max. travel speed	15 mph
Parking brake	Automatic parking brake
	Oil-immersed multi-discs braking on front &
Service brake	axles
lydraulics	
lydraulic pump type	Gear pump
lydraulic flow / Pressure	45 US gpm-3916 PSI
ank capacities	
ingine oil	2 US gal
lydraulic oil	36 US gal
uel tank	37 US gal
DEF tank capacity	6 US gal
loise and vibration	
Noise at driving position (LpA)	78 dB
Noise to environment (LwA)	103 dB
/ibration on hands/arms	< 2.50 m/s ²
Miscellaneous	2.23.49
Steering wheels (front / rear)	2/2
Drive wheels (front / rear)	2/2
	= 1 £
Safety / Safety cab homologation	Standard EN 15000 / ROPS - FOPS level 2 ca






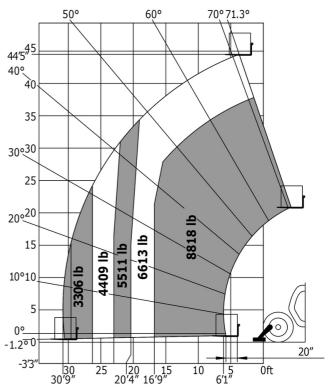


MT 1440 - Load chart

Machine on tyres with forks Imperial



Machine on lowered stabilisers with forks Imperial







Head Office

B.P. 249 - 430 rue de l'Aubinière 44150 Ancenis Cedex - France Tel: +33 (0)2 40 09 10 11 - Fax: +33 (0)2 40 09 10 97 www.manitou.com



This publication provides a description of the configuration versions and options for Manitou products, which may differ for equipment. The equipment presented in this brochure may be part of a series, as an option, or it may not be available, depending on the versions. Manitou reserves the right, at any time and without notice, to amend the specifications described and represented. The specifications provided do not bind the manufacturer. For more details, please contact your Manitou agent. This is not a contractually binding document. The presentation of the products is not contractually binding. List of specifications non-exhaustive. The logos as well as the visual identity of the company are owned by Manitou and cannot be used without authorisation. All rights reserved. The photos and diagrams contained in this brochure are only provided for consultation and information purposes.

MANITOU BF SA - Limited company with board of directors - Share capital: 39,668,399 euros - 857 802 508 RCS Nantes