Technical sheet :

## **MT 933 EASY**



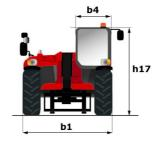


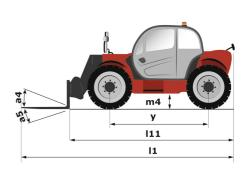
IT 933	EASY	Created	on April	24, 2	2024 at	10:03:41	AM UT	ГС
--------	------	---------	----------	-------	---------	----------	-------	----

	<b>MT 933 EASY</b> Created on April 24, 2024 at 10:03:41 AM 01
Capacities	Metric
Max. capacity	3300 kg
Max. lifting height	9.07 m
Max. outreach	6.35 m
Breakout force with bucket	5770 daN
Weight and dimensions	
Overall length to carriage	l11 4.68 m
Length to face of forks	l2 4.68 m
Overall width	b1 2.33 m
Overall height	h17 2.30 m
Wheelbase	y 2.81 m
Ground clearance	m4 0.45 m
Overall cab width	b4 0.89 m
	a4 12 °
Tilt-up angle	
Tilt-down angle	a5 114°
External turning radius (over tyres)	Wa1 3.80 m
Unladen weight	7145 kg
Overall weight	7145 kg
Tires type	Inflatable
Standard tires	Alliance 400/80 - 24 - 162A8
Forks length / width / section	l / e / s 1200 mm x 125 mm / 45 mm
Performances	
Lifting	8.90 s
Lowering	5.70 s
Extension	14.60 s
Retraction	8.80 s
Crowd	3.30 s
Dump	3.10 s
Engine	
Engine brand	Deutz
Engine norm	Stage V / Tier 4 final
Engine model	TD 3.6 L
Number of cylinders / Capacity of cylinders	4 - 3621 cm³
I.C. Engine power rating - Power	75 Hp / 55 kW
Max. torque / Engine rotation	340 Nm @ 1600 pm
Drawbar pull (Laden)	7320 daN
Transmission	
Transmission type	Torque converter
Number of gears (forward / reverse)	4 / 4
Max. travel speed	24.90 km/h
Parking brake	Manual
	Oil-immersed multi-discs braking on front & rear
Service brake	axles
Hydraulics	
Hydraulic pump type	Gear pump
Hydraulic flow / Pressure	92.70 l/min-260 bar
Tank capacities	
Engine oil	101
Hydraulic oil	128
Fuel tank	1201
Noise and vibration	
Noise at driving position (LpA)	79 dB
Noise to environment (LwA)	104 dB
Vibration on hands/arms	< 2.50 m/s²
Miscellaneous	
Steering wheels (front / rear)	2/2
Drive wheels (front / rear)	2/2
Safety / Safety cab homologation	Standard EN 15000 / ROPS - FOPS level 2 cab
Controls	JSM

## MT 933 Easy - Dimensional drawing

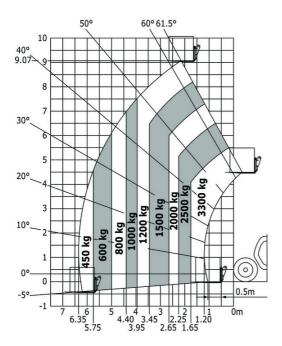






## MT 933 Easy - Load chart

## Machine on tyres with forks Metric





Head Office B.P. 249 - 430 rue de l'Aubinière 44150 Ancenis Cedex - France Tel: +33 (0)2 40 09 10 11 - Fax: +33 (0)2 40 09 10 97 www.manitou.com



This publication provides a description of the configuration versions and options for Manitou products, which may differ for equipment. The equipment presented in this brochure may be part of a series, as an option, or it may not be available, depending on the versions. Manitou reserves the right, at any time and without notice, to amend the specifications described and represented. The specifications provided do not bind the manufacturer. For more details, please contact your Manitou agent. This is not a contractually binding document. The presentation of the products is not contractually binding. List of specifications non-exhaustive. The logos as well as the visual identity of the company are owned by Manitou and cannot be used without authorisation. All rights reserved. The photos and diagrams contained in this brochure are only provided for consultation and information purposes.

MANITOU BF SA - Limited company with board of directors - Share capital: 39,668,399 euros - 857 802 508 RCS Nantes