Technical sheet:

# **MT 1840 EASY ST5**

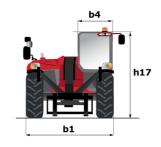


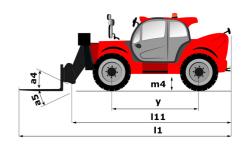


	<b>MT 1840 EASY ST5</b> Created on April 25, 2024 at 7:26:30 PM UT
Capacities	Metric
Max. capacity	4000 kg
Max. lifting height	17.55 m
Max. outreach	13.08 m
Breakout force with bucket	7400 daN
Weight and dimensions	, 100 dan
Overall length to carriage	l11 6.15 m
Length to face of forks	12 6.27 m
Overall width	b1 2.36 m
Overall height	h17 2.45 m
•	
Wheelbase	y 3.07 m
Ground clearance	m4 0.37 m
Overall cab width	b4 0.89 m
Tilt-up angle	a4 16 °
Tilt-down angle	a5 110°
External turning radius (over tyres)	Wa1 3.94 m
Unladen weight (with forks)	11710 kg
Overall weight	11710 kg
Tires type	Pneumatic
Standard tires	Alliance 400/80 - 24 - 162A8
Forks length / width / section	I / e / s 1200 mm x 125 mm / 45 mm
Performances	
Lifting	17.50 s
Lowering	13.10 s
Extension	16.50 s
Retraction	16.60 s
Crowd	4.80 s
Dump	4.20 s
Engine	
Engine brand	Deutz
Engine norm	Stage V / Tier 4 final
Engine model	TD 3.6 L
Number of cylinders / Capacity of cylinders	4 - 3621 cm <sup>3</sup>
I.C. Engine power rating - Power	75 Hp / 55.40 kW
Max. torque / Engine rotation	340 Nm @ 1600 rpm
Drawbar pull (Laden)	8320 daN
Transmission	8320 udiv
	Tamus assurdes
Transmission type	Torque converter
Number of gears (forward / reverse)	4/4
Max. travel speed	24.90 km/h
Parking brake	Automatic parking brake
Service brake	Oil-immersed multi-discs braking on front & rear axles
Hydraulics	
Hydraulic pump type	Gear pump
Hydraulic flow / Pressure	106 I/min-270 bar
Tank capacities	100 1/111111 270 301
	7.501
Engine oil	7.50 i 135 i
Hydraulic oil	
Fuel tank	140 l
Noise and vibration	70.10
Noise at driving position (LpA)	79 dB
Noise to environment (LwA)	102 dB
Vibration on hands/arms	< 2.50 m/s²
Miscellaneous	
Steering wheels (front / rear)	2/2
Drive wheels (front / rear)	2/2
Safety / Safety cab homologation	Standard EN 15000 / ROPS - FOPS level 2 cab

## MT 1840 easy ST5 - Dimensional drawing

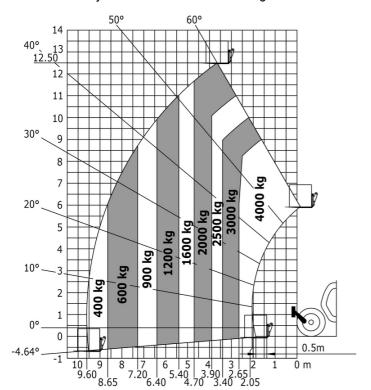




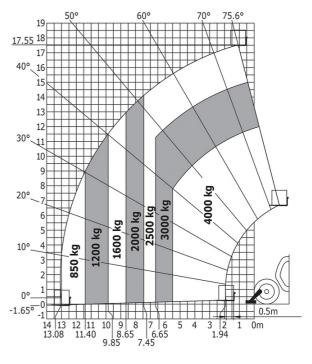


### MT 1840 easy ST5 - Load chart

Machine on tyres with forks - with levelling device Metric



#### Machine on lowered stabilisers with forks Metric







#### **Head Office**

B.P. 249 - 430 rue de l'Aubinière 44150 Ancenis Cedex - France Tel: +33 (0)2 40 09 10 11 - Fax: +33 (0)2 40 09 10 97 www.manitou.com



This publication provides a description of the configuration versions and options for Manitou products, which may differ for equipment. The equipment presented in this brochure may be part of a series, as an option, or it may not be available, depending on the versions. Manitou reserves the right, at any time and without notice, to amend the specifications described and represented. The specifications provided do not bind the manufacturer. For more details, please contact your Manitou agent. This is not a contractually binding document. The presentation of the products is not contractually binding. List of specifications non-exhaustive. The logos as well as the visual identity of the company are owned by Manitou and cannot be used without authorisation. All rights reserved. The photos and diagrams contained in this brochure are only provided for consultation and information purposes.

MANITOU BF SA - Limited company with board of directors - Share capital: 39,668,399 euros - 857 802 508 RCS Nantes