Technical sheet:

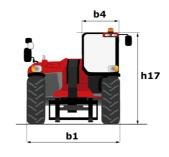
MHT 12330

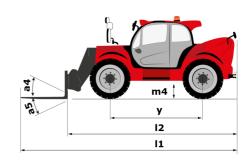


	MHT 12330 Created on July 4, 2025 at 9:20 P
Capacities	Metric
Max. capacity	33000 kg
Load center of gravity	c 1200 mm
Max. lifting height	11.92 m
Maximum outreach	6.60 m
Weight and dimensions	
Overall length	l1 10.77 m
Unladen weight (with forks)	49000 kg
Ground clearance	m4 0.59 m
Wheelbase	y 4.90 m
Length to face of forks	12 8.37 m
Overall width	b1 2.98 m
Overall height	h17 3.60 m
Overall cab width	
Tilt-up angle	a4 10 °
Tilt-down angle	a5 100 °
External turning radius (over tyres)	Wa1 7.42 m
Outer turning radius (with forks)	b15 9.33 m
Forks length / width / section	I / e / s 2400 mm x 110 mm x 250 mm
Frame leveling corrector	a9 6°
Wheels	
Standard tires	21.00 R35
Number of front wheels / rear wheels	2/2
Steering wheels (front / rear)	4 / 4
Drive wheels (front / rear)	2/2
Steering mode	2 wheel steer, 4 wheel steer, Crab mode
Engine	
Engine brand	Deutz
Engine norm	Stage V, Tier 4 final
Engine model	TCD 6.1 L6
Number of cylinders / Capacity of cylinders	6 - 6100 cm³
I.C. Engine power rating / Power	245 Hp / 180 kW
Max. torque / Engine rotation	1000 Nm@1450 rpm
Engine cooling system	Water
Number of batteries	2
Battery voltage	12 V
Drawbar pull	28400 daN
Transmission	20400 dail
	Hydrostatic with Powershift
Transmission type	·
Number of gears (forward / reverse)	3/3
Max. travel speed	25 km/h
Parking brake	Automatic negative parking brake
Service brake	Oil-immersed multi-discs braking on front 8 axles
Gradeability (laden) Hydraulics	36 %
Hydraulic pump type	Variable displacement pump
Hydraulic flow - Pressure	310 l/min - 350 bar
Tank capacities	310 I/IIIII 330 BBI
Engine oil	21
Fuel tank	6001
Diesel Exhaust fluid (AdBlue® type)	32
Noise and vibration	440 U
Noise to environment (LwA)	110 dB
Vibration on hands/arms	< 2.50 m/s ²
Noise at driving position (LpA) tested following NF EN 12053 norm	71 dB
Miscellaneous	
Cab certification	Cabin ROPS - FOPS level 2
Controls	JSM
Attachment recognition system (E-Reco)	Standard

MHT 12330 - Dimensional drawing





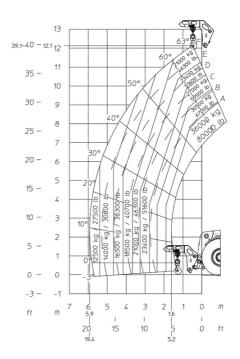


MHT 12330 - Load chart

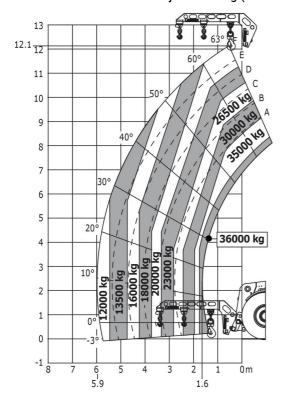
Machine on tires with forks LC 1200 mm Metric

11.9-12 11 10 50° 60° E D C B A 8 7 3000 kg 1200 mm 1200 mm 1200 mm

Machine on tires with hook 36000 kg (Metric)



Machine on tires with 3-hook jib 36000 kg (Metric)







Head Office

B.P. 249 - 430 rue de l'Aubinière 44150 Ancenis Cedex - France Tel: +33 (0)2 40 09 10 11 - Fax: +33 (0)2 40 09 10 97 www.manitou.com



This publication provides a description of the configuration versions and options for Manitou products, which may differ for equipment. The equipment presented in this brochure may be part of a series, as an option, or it may not be available, depending on the versions. Manitou reserves the right, at any time and without notice, to amend the specifications described and represented. The specifications provided do not bind the manufacturer. For more details, please contact your Manitou agent. This is not a contractually binding document. The presentation of the products is not contractually binding. List of specifications non-exhaustive. The logos as well as the visual identity of the company are owned by Manitou and cannot be used without authorisation. All rights reserved. The photos and diagrams contained in this brochure are only provided for consultation and information purposes.

MANITOU BF SA - Limited company with board of directors - Share capital: 39,668,399 euros - 857 802 508 RCS Nantes