Technical sheet:

# **MLT 420-60 H**





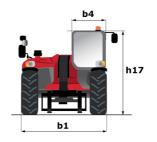
	MLT 420-60	мьт 420-60 н Created on July 3, 2025 at 8:21 PM UT	
Capacities		Metric	
Max. capacity	Q	2000 kg	
Max. lifting height	h3	4.35 m	
Maximum outreach		2.65 m	
Reach at max. height		1 m	
Breakout force with bucket		1886 daN	
Weight and dimensions			
Unladen weight (with forks)		4190 kg	
Ground clearance	m4	0.26 m	
Wheelbase	у	2.13 m	
Overall length to carriage (with hitch)	J 111	3.64 m	
Overall length to carriage (without hitch)	13	3.64 m	
Front overhang	IJ	1.04 m	
	b1		
Overall width	b1	1.49 m	
Overall cab width	b4	0.80 m	
Overall height	h17	1.96 m	
Tilt-down angle	a5	116 °	
Tilt-up angle	a4	12 °	
External turning radius (over tyres)	Wa1	3.06 m	
Standard tires		CAMSO - SKS532 - 12-16.5 145A2	
Drive wheels (front / rear)		2/2	
Steering wheels (front / rear)		2/2	
Performances			
Lifting		5 s	
Lowering		3.50 s	
Extension		4.80 s	
Retraction		3 s	
Crowd		3.30 s	
Dump		2.70 s	
Engine			
Engine brand		Kubota	
Engine norm		Stage V	
Engine model		V2607-CR-E5B	
Number of cylinders - Capacity of cylinders		4 - 2615 cm <sup>3</sup>	
I.C. Engine power rating / Power		57 Hp / 42 kW	
Max. torque / Engine rotation		174 Nm @1600 rpm	
Drawbar pull (Laden)		2850 daN	
Reversible fan		Standard	
Engine cooling system		2 radiators water + hydraulic oil	
Transmission			
Transmission type		Hydrostatic	
Number of gears (forward / reverse)		2 / 2	
Max. travel speed (may vary according to applicable regulations)		25 km/h	
Differential lock		Limited slip differential on front axle	
Parking brake		Automatic negative parking brake	
Hydraulics		Automatic negative parking blake	
		Coorniumn	
Hydraulic pump type		Gear pump	
Hydraulic flow - Pressure		77 l/min - 235 bar	
Tank capacities		70.1	
Hydraulic tank capacity		70 1	
Fuel tank		60 I	
Noise and vibration			
Noise at driving position (LpA) tested following NF EN 12053 norm		76 dB	
Noise to environment (LwA)		104 dB	
Vibration on hands/arms		< 2.50 m/s²	
Miscellaneous			
Tractor homologation			
Cab certification		ROPS - FOPS cab (level 1)	
Controls		JSM	

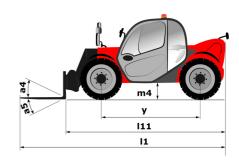
## Optional tires tab

	Overall height	Overall width
ALLIANCE - A550 - 305/70 R16.5 141A5	1.96 m	1.48 m
TRELLEBORG - TH400 - 11LR16 130A8	1.97 m	1.49 m

## MLT 420-60 H - Dimensional drawing

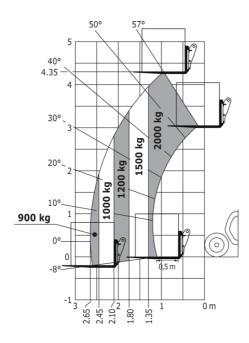






MLT 420-60 H - Load chart

### Machine on tires with forks Metric







#### **Head Office**

B.P. 249 - 430 rue de l'Aubinière 44150 Ancenis Cedex - France Tel: +33 (0)2 40 09 10 11 - Fax: +33 (0)2 40 09 10 97 www.manitou.com



This publication provides a description of the configuration versions and options for Manitou products, which may differ for equipment. The equipment presented in this brochure may be part of a series, as an option, or it may not be available, depending on the versions. Manitou reserves the right, at any time and without notice, to amend the specifications described and represented. The specifications provided do not bind the manufacturer. For more details, please contact your Manitou agent. This is not a contractually binding document. The presentation of the products is not contractually binding. List of specifications non-exhaustive. The logos as well as the visual identity of the company are owned by Manitou and cannot be used without authorisation. All rights reserved. The photos and diagrams contained in this brochure are only provided for consultation and information purposes.

MANITOU BF SA - Limited company with board of directors - Share capital: 39,668,399 euros - 857 802 508 RCS Nantes