Technical sheet:

MRT 1645 75

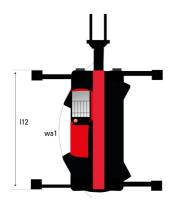
VISION

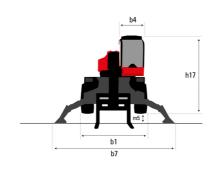


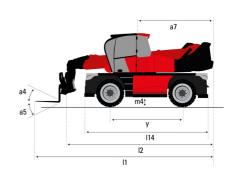


	•
Capacities	Metric
Max. capacity	4500 kg
Max. lifting height	15.80 m
Maximum outreach	13.50 m
Veight and dimensions	
verall length (with forks)	l1 7.58 m
ength to face of forks	l2 6.38 m
Overall width	b1 2.42 m
Overall height	h17 3.04 m
Overall cab width	b4 0.96 m
Ground clearance	m4 0.37 m
Vheelbase	y 2.43 m
ilt-up angle	a4 12°
ïlt-down angle	a5 105°
urret rotation	400 °
Overall weight	13305 kg
orks length / width / section	I / e / s 1200 mm x 125 mm x 50 mm
/heels	
tandard tires	405/70-20
Drive wheels (front / rear)	2/2
Steering mode	2 wheel steer, 4 wheel steer, Crab mode
Stabilisers	2 micel steel, olds mode
Stabilizers Type	Wing Type
Controls with stabs	Stabs Commands Individual or Simultaneo
ingine	Stabs commands mutricular of simulation
ingine brand	Deutz
ingine norm	Stage V, Tier 4
ingine model	TCD 3.6 L4
C. Engine power rating / Power	75 Hp / 55.40 kW
Aax. torque / Engine rotation (min)	405 Nm @ 1300 rpm
Number of cylinders - Capacity of cylinders	4 - 3620 cm ³
Engine cooling system	Water cooled
Electric circuit	Water Cooled
Number of batteries / Battery voltage	2 x 12 V
12V Battery capacity	120 Ah
Battery starting current	(EN)850 A
Transmission	(Lity000 A
ransmission type	Hydrostatic
lumber of gears (forward / reverse)	2/2
Max. travel speed	25 km/h
trawbar pull	9400 daN
arking brake	Automatic negative parking brake
aikilig blake	
Service brake	Oil-immersed multi-discs braking on front & axles
Performances	
Gradeability (laden / unladen)	44.50 % / 44.50 %
lydraulics	
lydraulic pump type	Variable displacement pump
lydraulic flow	116 l/min
ydraulic Pressure	275 bar
ank capacities	
ngine oil	111
uel tank	130 I
loise and vibration	100 I
oise at driving position (LpA)	68 dB
loise to environment (LwA)	104 dB
Fibration on hands/arms	< 2.50 m/s ²
Miscellaneous	
Steering wheels (front / rear)	2/2
Controls	2 Joysticks
Cab certification	Cabin ROPS - FOPS level 2

MRT 1645 75 - Dimensional drawing







ther data
ength of frame
/heelbase
round clearance
ounterweight offset (turret at 90°)
ilt-up angle
ilt-down angle
verall length at stabilisers
xternal turning radius (over tyres)
verall width with stabilisers extended
verall height
round clearance under front tires on stabilizers

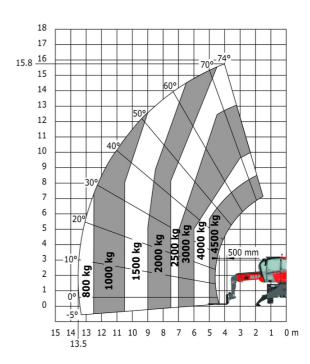
	Metric
114	4.67 m
у	2.43 m
m4	0.37 m
a7	2.50 m
a4	12 °
a5	105 °
l12	4.41 m
Wa1	3.92 m
b7	4.01 m
h17	3.04 m
m5	0.18 m

MRT 1645 75 - Load chart

Machine on tires with forks Metric

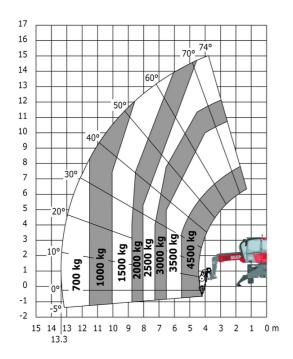
18 17 16 15.6 15 14 13 12 40 10 8 2000 kg 1500 kg 6 1000 kg 5 650 kg 400 kg 300 kg 3 10° 15 14 13 12 11 10 9 8 7 6 5 4 3 2 1 0 m

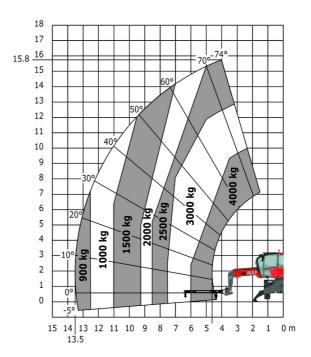
Machine on lowered stabilisers with forks Metric



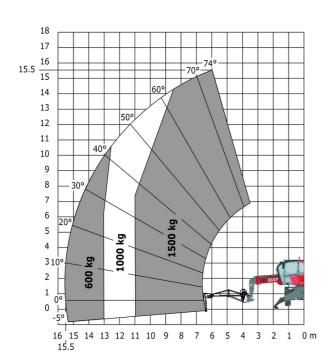
Machine on lowered stabilisers with winch 5000 kg Metric

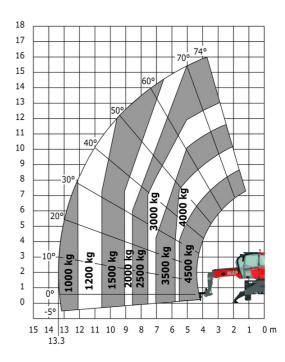
Machine on lowered stabilisers with 4000 kg jib (Metric)



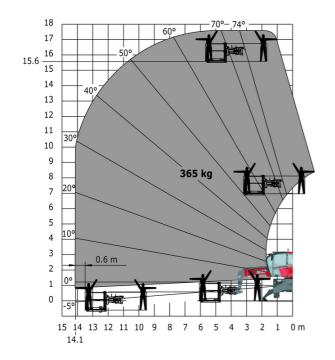


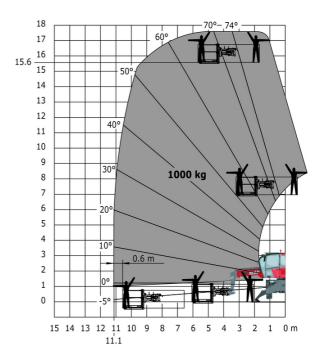
Machine on lowered stabilisers with 1500 kg jib with winch Machine on lowered stabilisers with hook 5000 kg (Metric) (Metric)





Machine on lowered stabilisers with 365 kg platform Metric Machine on lowered stabilisers with 1000 kg platform Metric









Head Office

B.P. 249 - 430 rue de l'Aubinière 44150 Ancenis Cedex - France Tel: +33 (0)2 40 09 10 11 - Fax: +33 (0)2 40 09 10 97 www.manitou.com



This publication provides a description of the configuration versions and options for Manitou products, which may differ for equipment. The equipment presented in this brochure may be part of a series, as an option, or it may not be available, depending on the versions. Manitou reserves the right, at any time and without notice, to amend the specifications described and represented. The specifications provided do not bind the manufacturer. For more details, please contact your Manitou agent. This is not a contractually binding document. The presentation of the products is not contractually binding. List of specifications non-exhaustive. The logos as well as the visual identity of the company are owned by Manitou and cannot be used without authorisation. All rights reserved. The photos and diagrams contained in this brochure are only provided for consultation and information purposes.

MANITOU BF SA - Limited company with board of directors - Share capital: 39,668,399 euros - 857 802 508 RCS Nantes