Technical sheet :

MRT 1845 75

VISION

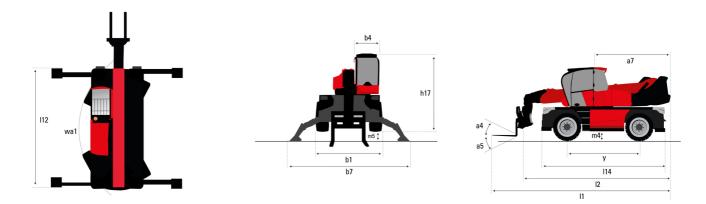




| IRT 1845 75 Created on April 24, 2024 at 3:22:2 | 2:21 | AM U | ю |
|---|------|------|---|
|---|------|------|---|

| | | reated on April 24, 2024 at 3:22:21 AM L |
|---|-----------|--|
| Capacities | | Imperial |
| Max. capacity | | 9921 lb |
| Max. lifting height | | 59 ft 1 in |
| Max. outreach | | 49 ft 10 in |
| Weight and dimensions | | |
| Overall length (with forks) | 11 | 23 ft 10 in |
| Length to face of forks | 12 | 19 ft 11 in |
| Overall width | b1 | 7 ft 11 in |
| Overall height | h17 | 10 ft |
| Overall cab width | b4 | 3 ft 2 in |
| Ground clearance | m4 | 1 ft 3 in |
| Wheelbase | у | 8 ft |
| Tilt-up angle | a4 | 10 ° |
| Tilt-down angle | a5 | 107 ° |
| Turret rotation / rotation (Max.) | 40 | 400 ° or 360 ° |
| Overall weight | | 31085 lb |
| Forks length / width / section | l / e / s | 47 in x 5 in x 2 in |
| Wheels | 17 e 7 s | 47 111 x 5 111 x 2 111 |
| | | 405 (70.00 |
| Standard tires | | 405/70-20 |
| Drive wheels (front / rear) | | 2/2 |
| Steering mode | | 2 wheel steer, 4 wheel steer, Crab mode |
| Stabilisers | | |
| Stabs Type | | Wing Type |
| Controls with stabs | | Stabs Commands Individual or Simultaneous |
| Engine | | |
| Engine brand | | Deutz |
| Engine norm | | Stage V / Tier 4 |
| Engine model | | TCD 3.6 L4 |
| I.C. Engine power rating / Power | | 75 Hp / 55.40 kW |
| Max. torque / Engine rotation (min) | | 299 ft/lbs @ 1300 rpm |
| Number of cylinders - Capacity of cylinders | | 4 - 221 in³ |
| Engine cooling system | | Water cooled |
| Electric circuit | | |
| Number of batteries / Battery voltage | | 2 x 12 V |
| 12V Battery capacity | | 120 Ah |
| Battery starting current | | (EN)850 A |
| Transmission | | |
| Transmission type | | Hydrostatic |
| | | |
| Number of gears (forward / reverse) | | 2/2 |
| Max. travel speed | | 16 mph |
| Drawbar pull | | 9400 daN |
| Parking brake | | Automatic negative parking brake |
| Service brake | | Oil-immersed multi-discs braking on front & rea axles |
| Performances | | axies |
| | | |
| Gradeability (laden / unladen) | | 44.50 % / 44.50 % |
| Hydraulics | | |
| Hydraulic pump type | | Variable displacement pump |
| Hydraulic flow | | 31 US gpm |
| Hydraulic Pressure | | 3989 PSI |
| Tank capacities | | |
| Engine oil | | 3 US gal |
| Hydraulic oil | | 38 US gal |
| Fuel tank | | 34 US gal |
| Noise and vibration | | |
| Noise at driving position (LpA) | | 68 dB |
| Noise to environment (LwA) | | 106 dB |
| Vibration to whole hand/arm | | < 2.50 m/s ² |
| Miscellaneous | | |
| | | 2/2 |
| Steering wheels (front / rear) | | |
| | | |
| Steering wheels (front / rear) Controls Safety cab homologation | | 2 Joysticks ROPS - FOPS level 2 cab |

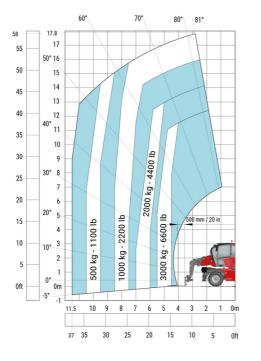
MRT 1845 75 - Dimensional drawing



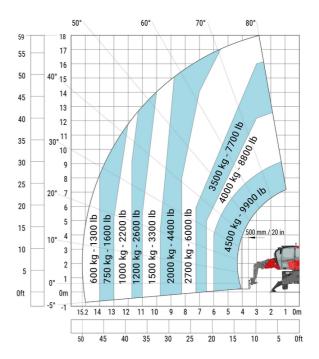
| Other data | | Imperial |
|---|-----|-------------|
| Length of frame | 114 | 15 ft 4 in |
| Wheelbase | у | 8 ft |
| Ground clearance | m4 | 1 ft 3 in |
| Counterweight offset (turret at 90°) | а7 | 8 ft 2 in |
| Tilt-up angle | a4 | 10 ° |
| Tilt-down angle | a5 | 107 ° |
| Overall length at stabilisers | 112 | 14 ft 6 in |
| External turning radius (over tyres) | Wa1 | 12 ft 10 in |
| Overall width with stabilisers extended | b7 | 13 ft 2 in |
| Overall height | h17 | 10 ft |
| Ground clearance under front tires on stabilizers | m5 | 7 in |

MRT 1845 75 - Load chart

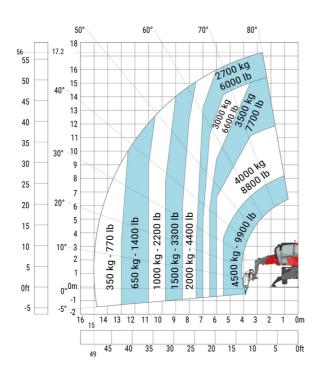
Machine on tyres with forks Imperial

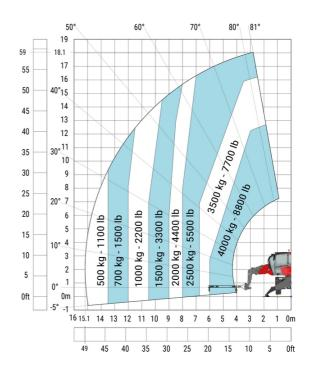


Machine on lowered stabilisers with forks Imperial



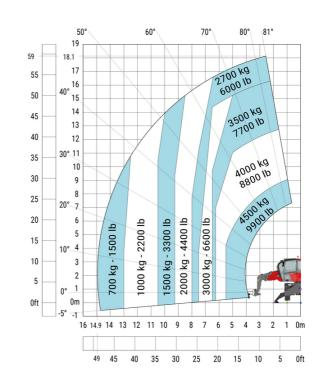
Machine on lowered stabilisers with winch 5000 kg Imperial Machine on lowered stabilisers with 4000 kg jib (Imperial)

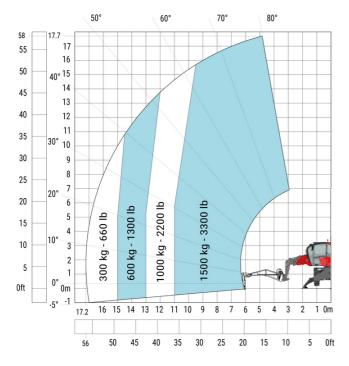




Machine on lowered stabilisers with 1500 kg jib with winch Machine on lowered stabilisers with hook 5000 kg (Imperial)

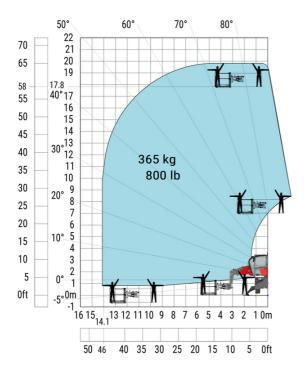
(Imperial)

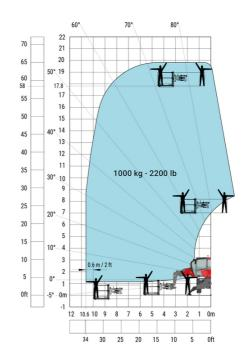




Machine on lowered stabilisers with 365 kg platform Imperial

Machine on lowered stabilisers with 1000 kg platform Imperial







Head Office B.P. 249 - 430 rue de l'Aubinière 44150 Ancenis Cedex - France Tel: +33 (0)2 40 09 10 11 - Fax: +33 (0)2 40 09 10 97 www.manitou.com



This publication provides a description of the configuration versions and options for Manitou products, which may differ for equipment. The equipment presented in this brochure may be part of a series, as an option, or it may not be available, depending on the versions. Manitou reserves the right, at any time and without notice, to amend the specifications described and represented. The specifications provided do not bind the manufacturer. For more details, please contact your Manitou agent. This is not a contractually binding document. The presentation of the products is not contractually binding. List of specifications non-exhaustive. The logos as well as the visual identity of the company are owned by Manitou and cannot be used without authorisation. All rights reserved. The photos and diagrams contained in this brochure are only provided for consultation and information purposes.

MANITOU BF SA - Limited company with board of directors - Share capital: 39,668,399 euros - 857 802 508 RCS Nantes